

## WULING MOTORS HOLDINGS LIMITED 五菱汽車集團控股有限公司

(Incorporated in Bermuda with limited liability) (於百慕達註冊成立之有限公司) ANNUAL REPORT 年報

2022

HKEx Stock Code 00305 香港聯交所股份代號 00305

# Accelerating a Sustainable GREEN FUTURE by INNOVATION 線色 可持續 向新 再提速



#### **CORPORATE PROFILE**

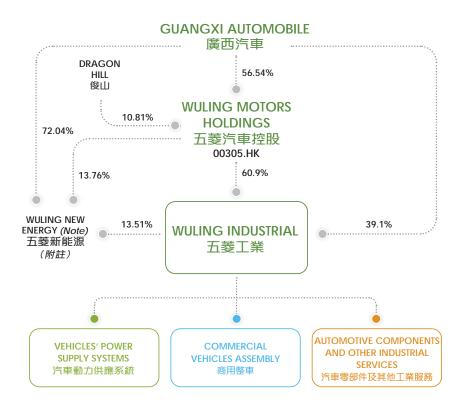
Wuling Motors Holdings Limited ("Wuling Motors Holdings" or the "Company") and its subsidiaries (collectively referred to as the "Group") are principally engaged in the businesses of trading and manufacturing of automotive components, vehicles' power supply systems and commercial vehicles assembly. Our Group's corporate goal is to grasp the tremendous business opportunities arising from the rapidly growing global automobile supply chain industry. We supply power supply products and automotive components to commercial vehicles and passenger vehicles. We also manufacture and supply different types of commercial vehicles, including new energy vehicles in China. The Group's main production facilities are located in Liuzhou, Qingdao, Chongqing, India and Indonesia. Since 2018, we have been ranked as one of the Global Top 100 Enterprises of Automotive Components Suppliers.

#### 公司簡介

五菱汽車集團控股有限公司(「五菱汽車控股」或「本公司」)及其附屬公司(統稱「集團」或「本集團」)的主要業務為從事汽車零部件、汽車動力系統及商用整車之銷售及製造業務,以把握全球汽車產業鏈市場迅速發展所帶來的重大商機為集團的經營發展目標。我們為商用車及乘用車提供動力系統應是抵新能源汽車在內的不同類型商用整車產品。本集團的主要製造設施設於柳州、青島、重慶、印度及印度尼西亞。自二零一八年起,我們獲評為全球汽車零部件供應商百強企業之一。

#### **GROUP STRUCTURE**

#### 集團架構



Note: The percentage of shareholding interests in Wuling New Energy are calculated based on the fully paid up share capital of Wuling New Energy as contributed by the respective shareholders as of 31 December 2022.

附註: 五菱新能源持股百分比乃按截至二零二二年 十二月三十一日五菱新能源各股東全部繳足股 本計算。

### CONTENTS 目 錄

2 CHAIRMAN'S STATEMENT

主席報告書

12 OPERATION REVIEW

經營回顧

BY MAIN BUSINESS SEGMENTS

按主要業務分部劃分

VEHICLES' POWER SUPPLY SYSTEMS 汽車動力系統

**AUTOMOTIVE COMPONENTS AND** OTHER INDUSTRIAL **SERVICES** 汽車零部件及 其他工業服務

COMMERCIAL **VEHICLES ASSEMBLY** 商用整車

36	FINANCIAL REVIEW	財務回顧
44	DIRECTORS' AND SENIOR MANAGEMENT'S BIOGRAPHIES	董事及高級管理人員簡介
54	CORPORATE GOVERNANCE REPORT	企業管治報告
92	REPORT OF THE DIRECTORS	董事會報告
146	INDEPENDENT AUDITOR'S REPORT	獨立核數師報告
155	CONSOLIDATED STATEMENT OF PROFIT OR LOSS AND OTHER COMPREHENSIVE INCOME	綜合損益及其他 全面收益表
157	CONSOLIDATED STATEMENT OF FINANCIAL POSITION	綜合財務狀況表
159	CONSOLIDATED STATEMENT OF CHANGES IN EQUITY	綜合權益變動表
161	CONSOLIDATED STATEMENT OF CASH FLOWS	綜合現金流量表
163	NOTES TO THE CONSOLIDATED FINANCIAL STATEMENTS	綜合財務報表附註
303	CORPORATE INFORMATION	公司資料

# CHAIRMAN'S STATEMENT 主席報告書



#### CHAIRMAN'S STATEMENT 丰席報告書

#### **PREFACE**

In 2022, due to the international circumstances, the recurrence of the COVID-19 pandemic, and the downturn in the industry, Wuling Motors Holdings Limited (the "Company" and together with its subsidiaries, the "Group") faced unprecedented difficulties brought about by the dual challenges of disrupted supply and weakened demand. Nevertheless, the Group insists on the overall keynote of "Making Progress while Maintaining Stability and Attaining Achievement while Making Progress so as to Promote High Quality Development", focusing on its main business in automobile and component and part manufacturing and strengthening fine management internally to improve quality and increase efficiency; and striving to expand markets externally to seize opportunities and establish presence in emerging industries. Despite the highly volatile market and industry conditions, the Group's revenue for the year was maintained at approximately RMB12,595,607,000, representing a decline of approximately 12.6% as compared to the previous year. When excluding the impact of the restructuring exercise of the new energy vehicle business during the year, the overall business volume remained stable. At the same time, the Group recorded a net profit of RMB40,038,000 for the year 2022, in which, profit attributable to owners of the Company was RMB22,611,000, as benefited from the positive impact of gains and cost savings arising from business restructuring exercise, which helped to successfully reverse the loss making situation in the first half of the year in achieving the goal of a profitable turnaround for the year 2022.

#### 前言

二零二二年受國際形勢、疫情反覆、行業下行 等影響,五菱汽車集團控股有限公司,(簡稱 「本公司」,連同附屬公司統稱「集團」或「本 集團」)面臨著供給受阻、需求轉弱的雙重挑 戰,遇到了前所未有的困難。然而集團堅持「穩 中有進、進中有為,推動企業高品質發展」總 基調,聚焦汽車與零部件製造主業,對內加強 精細化管理,提質增效;對外努力開拓市場, 搶抓機遇佈局新興產業。經歷市場及行業狀 況極為波動之情況下,集團全年營業收入維 持約人民幣12,595,607,000元,與上年度相比 雖錄得約12.6%的下降,惟扣除新能源整車業 務年內改組之影響,總體業務量仍能保持平 穩。同時,受惠於業務改組帶來之收益及成本 減省之正面影響,使本集團二零二二年全年 錄得人民幣40,038,000元之淨利潤,其中本公 司擁有人應佔利潤人民幣22,611,000元,成功 扭轉上半年之虧損情況,實現二零二二年全 年轉虧為盈之目標。



#### CHAIRMAN'S STATEMENT

#### 主席報告書

#### **ANNUAL SUMMARY FOR 2022**

- (I) Focus on Market Demand and Develop a New Pattern of Quality Development
  - Consolidate Traditional Markets and Actively Expand into New Markets

For the component and part business, the Group leveraged on its industry advantages, on one hand, to stabilise its setup of the large account market and closely link it up with production plans to improve product quality and response; and on the other hand, to actively develop new customers, including renowned OEMs such as Great Wall and Foton, implement the strategy of customer diversification, and meanwhile make efforts to develop mid-to-high-end vehicles, successfully supplying to passenger cars with price over RMB200,000. In addition, the Group focused on core products such as frames, body parts and HMGFs (Hot Metal Gas Forming), and tap into markets with huge potential, such as BYD, Hozon Automobile and Chery Automobile, opening up new areas for the Group's component and part business. In 2022, the automotive components and other industrial services division reported full year revenue of RMB6,047,688,000 and operating profit of RMB52,742,000. A solid performance was maintained despite the highly volatile market and industry conditions.

For the vehicles' power supply systems business, the Group boosted its business volume through the continued development of market-leading products, such as high thermal efficiency engines and hybrid powertrain assemblies and other synergy projects for vehicle research and upgrade. Among them, the high thermal efficiency Atkinson engine and hybrid assembly achieved mass production this year with their annual sale figures exceeded expectation, enabling the Group to upgrade from traditional fuel vehicles to new energy hybrid vehicles and maintaining the Group's competitiveness in the industry. In addition, the 1.6L displacement engine, 2.0T engine, and hybrid assembly with the 2.0 displacement engine and the in-house

#### 二零二二年度工作總結

- (一) 聚焦市場需求, 構建企業高品質發展新格局
  - 1. 鞏固傳統市場,積極拓展新市場

在零部件業務上,集團善用業內的 行業優勢,一方面穩定大客戶市場 配比,緊密聯動生產計劃,提升產 品品質與回應。另一方面積極拓展 新客戶包括長城、福田等知名主機 廠,貫徹執行客戶多元之策略,同 時向中高端車型發力,成功實現配 套售價20萬元以上乘用車。此外, 圍繞車架、車身散件、熱氣脹等核 心產品,重點深挖如比亞迪、合眾 汽車、奇瑞汽車等具龐大潛力之市 場,為集團零部件業務開拓新領 域。二零二二年,汽車零部件及其 他工業服務分部全年收入人民幣 6.047.688.000元,經營溢利人民幣 52,742,000元。在市場及行業狀況 極為波動之情況下,維持堅穩的業 績。

#### CHAIRMAN'S STATEMENT 丰席報告書

developed motors and electronic controls had also been put into mass production for supply to customer, providing the Group with a diversified product portfolio to actively expand into external markets such as SAIC Maxus, Dongfeng Motor and Changan Automobile. In 2022, the vehicles' power supply systems division recorded a modest increase in revenue to RMB2,896,038,000 and a turnaround to operating profit of RMB30,155,000 for the year.

Seize Market Opportunities and Double the Development of New Energy Vehicle Assembly

The Group seized the opportunity of transformation to new energy and accelerated the development of the new energy vehicle business. During the year, the Group completed the restructuring and capital increase exercise for the new energy business of Liuzhou Wuling New Energy Motors Company Limited ("Wuling New Energy"), which is jointly set up with the parent company, Guangxi Automobile Holdings Limited ("Guangxi Automobile"), and our principal subsidiary, Liuzhou Wuling Motors Industrial Company Limited ("Wuling Industry"). By investing in Wuling New Energy, the Group built up its new energy vehicle business segment and accelerate its development. Following the business restructuring and capital increase exercise, Wuling New Energy becomes an associated company of the Company with an advanced and large-scale production facility to implement the Group's expansion strategy and plans in the new energy vehicle business. The production facility occupies an area of approximately 550,000 square metres and is built using the most advanced technology in the Chinese automotive industry. It is equipped with advanced automated production lines for welding, painting and final assembly of new energy vehicles with a production capacity of 200,000 units per year.

量投產供貨,為集團提供多元化產品,以積極拓展上汽大通、東風汽車、長安汽車等外部市場。二零二二年,汽車動力系統分部全年收入人民幣2,896,038,000元,錄得溫和增長,全年經營溢利錄得人民幣30,155,000元,實現轉虧為盈。

2. 搶抓市場機遇,新能源整車倍增發展

集團緊抓向新能源轉型的機遇,加 快發展新能源整車產業。年內完成 與母公司 一 廣西汽車集團有限公 司(「廣西汽車」)及主要附屬公司 一 柳州五菱汽車工業有限公司 (「五菱工業」)合組柳州五菱新能 源汽車有限公司(「五菱新能源」) 之新能源業務改組及增資計劃,通 過投資五菱新能源,打造集團新能 源汽車業務板塊,加速發展。業務 改組及增資計劃後,五菱新能源為 本公司之聯營公司,擁有先進的、 具有規模的生產設施,以實施集團 新能源汽車業務方面之拓展策略 和計劃,該生產設施佔地約 550,000平方米,乃採用中國汽車 行業最先進的技術建設,並安裝先 進的自動化生產線,以進行生產新 能源汽車所需之焊接、噴漆以及總 裝等生產程序,每年產能可達20萬 輛。

#### CHAIRMAN'S STATEMENT

#### 丰席報告書

During the year, the Group has fully participated in the supply and competition in the light and mini logistics commercial vehicle market through Wuling Industrial and Wuling New Energy, with the corporate mission of "Strive to Become a Market Leader in the New Energy Vehicle Segment and Empower a Better Life". In 2022, the Group sold approximately 14,500 new energy logistic vehicles (including approximately 6,200 vehicles after the completion of the restructuring and capital increase exercise of Wuling New Energy), representing an overall year-on-year growth of approximately 45%. At the same time, the Group has been actively exploring the international market. The new energy light logistics vehicles developed by the Group itself or jointly with overseas partners have successfully entered the United States and Japan, making it the first vehicle manufacturer from China to export new energy light truck of the kind to the United States.

3. Focus on Niche Markets and Optimise Sales Channels

The off-road vehicle and special purpose vehicle markets continued to shrink during the year due to the shortage of raw materials, the closure of public areas and the "Misrepresentation of a Large-tonnage Truck as a Small-Tonnage Truck" correction policy for light trucks. However, with the market experience accumulated over the years, the Group had optimised our sales channels, improved our services, enhanced our responsiveness and developed new products to address the different market characteristics for our existing portfolio of modified, special-purpose and off-road vehicles. The Group constantly rolled out new products such as side-open lightweight containers and recreational vehicles to accurately capture market needs. Among these products, sightseeing carts and golf carts had successfully opened overseas markets and had been exported to Southeast Asian countries. In addition, the Group had been able to market our products to different types of customers, both large and small, through the development of precisely tailored marketing strategies and user3. 緊盯細分市場,優化銷售管道

受原材料短缺、公共區域封閉管 制、輕型貨車「大噸小標」整改政 策等影響,年內,非道路車與專用 車市場持續萎縮。然而集團透過多 年累積之市場經驗,針對現有改裝 車、特種車、非道路車不同的市場 特點,優化銷售管道,改進服務, 提升響應,研發新產品。不斷推出 翼開啟、輕量化貨櫃、旅遊休閒車 等新產品,準確捕捉市場需要,其 中觀光車、高爾夫球車等產品已成 功開啟海外市場,出口東南亞國 家。此外,通過精準制定行銷策略, 制定特定用戶集團車銷售策略,向 不同類型之大少客戶推銷產品。同 時,持續推廣冷藏車、警車、消防 車等特種車型,擴闊產品之種類。

#### CHAIRMAN'S STATEMENT 丰席報告書

group-specific vehicle sales strategies. Meanwhile, the Group continued to promote special-purpose vehicles such as refrigerated trucks, police vehicles, and fire vehicles to broaden our product range. In 2022, the Group achieved sales of approximately 3,900 off-road vehicles, approximately 1,400 special-purpose vehicles and approximately 53,900 modified vehicles, providing stable revenue for the year.

二零二二年,非道路車全年實現銷量約3,900台,特種車實現銷量約1,400台,改裝車實現銷量約53,900台,為集團提供穩定的收入。

#### (II) Adhere to the New Development Philosophy and Make Innovation an Engine of Better Quality Development

 Explore Innovative Forms and Advance Digital Innovation and Transformation

The Group was committed to transforming the achievements of the industrial IoT and during the year, it successfully completed the construction of an industrial IoT platform for the automobile industry as requested by the Ministry of Industry and Information Technology. With an aim to continuously enrich the digital application scenarios and solutions for the industry, the Group has developed on its own and released a series of industrial software to solve the industry's pain points and enhance the effectiveness and efficiency of operation management and implementation. At the same time, the Group built a digital ecological cooperation system, promoted the establishment of joint innovation centres, joint digital laboratories and other industry, academic and research institutions, gather and nurture digital talents for the industry, continuously enhance its innovation capacity, and laid foundations for long-term business development.

#### (二) 貫徹新發展理念,增強企業高品質 發展創新驅動

1. 探索創新形式,推進數字化創新轉型

#### CHAIRMAN'S STATEMENT

#### 主席報告書

2. Build Core Competencies around Product Innovation and Research

Focusing on the market demand for its products and the development objectives of the New Four Modernization, the Group had increased its investment in product research and development, enhanced its production processes and testing standards, and strengthened its technology and intellectual property management. For tapping into the new energy component and part business, the Group had developed new energy electric rear axle, electric motor, electronic control, hybrid power supply system and other products, and the hybrid power supply system had been in mass production, which is expected to become a new growth point for the Group's business. Among these products, the new energy vehicle axles had been produced and sold more than one million units cumulatively since their launch in 2020, making it the first business in China to supply one million units of integrated electric axles.

#### **WORK PLAN FOR 2023**

The Group expects that in 2023, due to the post-COVID-19 Pandemic era and the global economic downturn, the prospect is not promising for the automobile industry and the Group will continue to face tremendous pressure on production and operation as well as severe market challenges. To this end, the Group will continue to break new ground, forge new paths and open up new horizons, seriously study and implement the spirit of the 20th Party Congress, as well as the requirements of the Party committee and government of the Autonomous Region and the State-owned Assets Supervision and Administration Commission for high-quality development, strengthen innovation drivers, optimise the industrial structure, accelerate the transformation and upgrading of products, enhance operational efficiency and promote high-quality development.

圍繞產品創新研發,打造核心競爭力

#### 二零二三年工作計劃

本集團預期二零二三年受後疫情時代、全球經濟低迷等影響,汽車行業預測不容樂觀,集團仍然將面臨著極大的生產經營壓力和嚴峻的市場挑戰。為此,集團將不斷破難題、闖新路、開新局,認真學習貫徹落實黨的二十大精神以及自治區黨委、政府和國資委高品質發展的要求,加強創新驅動,優化產業結構,加速產品轉型升級,提升經營效益,推動實現高品質發展。

#### CHAIRMAN'S STATEMENT 丰席報告書

## (I) Continue to Cultivate Our Main Business and Explore New Markets and Territories

For the component and part business, the Group will enhance its product competitiveness and speed up its product upgrades by accelerating the Intelligent transformation of its modules with traditional advantages, such as chassis and stamping and welding. In addition to stabilising the large account market, the Group is actively exploring the markets of Great Wall Motors and BYD. For the commercial vehicle business, while maintaining the market share of modified vehicles, the Group will step up its efforts to expand its businesses of new energy logistics vehicle (through Wuling New Energy, an associated company), off-road vehicles and modified vehicles, to enhance brand awareness and influence and boost business volume. For the vehicles' power supply systems business, the Group is strengthening its existing business while accelerating product development and technology upgrade. The Group is committed to accelerating the development of the H series products and creating cost-effective high thermal efficiency engines, to be prepared for the future potential opportunities in the market. Last but not least, the Group will continue to actively expand into the new energy vehicle and key component and part business markets, so as to enhance its operating efficiency and drive the Group to progress towards its goal of quality development steadily.

#### (一)繼續深耕主營主業,不斷開拓新市 場新領域

在零部件業務方面,藉著加快推進底盤, 沖焊等傳統優勢模組的智慧化升級改造, 提升產品競爭力,加快產品升級換代。 在穩固大客戶市場的同時,積極開拓長 城汽車、比亞迪等市場。於商用整車業 務方面,則在穩定改裝車市場佔有率的 同時,加大新能源物流車(透過聯營公 司 一 五菱新能源經營)、非道路車、改 裝車等整車業務之拓展力度,提升品牌 知名度和影響力,促進業務量之提升。 至於汽車動力系統業務方面,在鞏固現 有業務的同時,加快產品研發,進行技 術升級。全力推進加速H系列產品開發 建設,精心打造高性價比動力、高熱效 率發動機,佈局市場未來之潛在商機。 最後但同樣重要的,集團將繼續積極拓 展新能源整車及關鍵零部件業務市場, 藉著提升企業經營效益,推動企業穩步 向高品質發展之目標。

#### CHAIRMAN'S STATEMENT

#### 主席報告書

## (II) Strengthen and Develop Emerging Industries and Accelerate Transformation and Upgrade

By deepening cooperation with world-renowned businesses, the Group will accelerate the transformation and upgrade of its products, move towards lightweight, electric, and intelligent products and step into the field of supplying automotive components and parts for high- end passenger vehicles; For the component and part business, digital development and manufacturing will be accelerated for key items, such as chassis and body components and parts, so as to enhance its level of automation and intelligent manufacturing. The Group will gradually enter the high-end component and part supply market through the formation of high-end flagship products with high technological content and core competitiveness. For commercial vehicles, the Group is accelerating the launch and promotion of new energy electric logistics vehicle models, such as G200 and G105 to create market opportunities.

## (III) Continue to Promote the Fine Management and Drive Sustainable and Healthy Development

The Group will continue to implement the "Three Containments" work, strengthen overall budget management, refine cost control, and delegating cost control responsibilities to different areas and personnel; and meanwhile optimise the labour cost management system through the integration of business module resources; The Group will also strengthen its internal management, optimise among others its suppliers and manufacturing systems, and formulate reasonable measures and cost reduction and efficiency improvement targets, to reduce raw material procurement and production costs, enhance operational efficiency and strive for greater profit margins. In addition, for loss making businesses, the Group will continue to deepen their governance, seriously implement a "One Business, One Policy" mechanism to deal with losses, strengthen risk control in relation to capital and receivables, and limit operational risks to the minimum extent.

#### (二)做大做強新興產業,加快企業轉型 升級

#### (三)持續推進精細化管理,推動企業可 持續健康發展

#### CHAIRMAN'S STATEMENT 丰席報告書

#### (IV) Follow the National Development Strategy Closely and Promote the High Quality Development

The Group has been actively responding to China's "One Belt, One Road" initiative, consolidating the existing markets while actively exploring the Southeast Asian market and continuously promoting the "Going Out" of its quality products. In order to better go out, the Group is benchmarking itself against the world's best business in terms of management and production, learning their excellent approaches to management and innovation, and strengthening the real economy. At the same time, the Group is following the national strategy of "Carbon Neutrality and Carbon Peaking", promoting the effective allocation of resources within the Group, renovating and optimising innovative processes, promoting and applying new energy sources, reducing the use of energy-intensive equipment and lowering carbon emissions. The Group also attaches importance to the development of the regional economy, actively introduce and expand new businesses, expand and strengthen the automotive market, create high quality and efficient products for the community, and promote high quality development with better business development!

#### (四)緊跟國家發展戰略,推動集團高品 質發展

On behalf of the Board of Directors 代表董事會




經營回顧

### **MAIN BUSINESS SEGMENT**

主要業務分部

## **VEHICLES' POWER SUPPLY SYSTEMS**

汽車動力系統



#### **VEHICLES' POWER SUPPLY SYSTEMS**

# Total revenue (based on external sales) of the vehicles' power supply systems division for the year ended 31 December 2022 was RMB2,896,038,000, representing an increase of approximately 5.0% as compared to previous year, which was mainly due to an increase in the business volume from our core customer, SAIC-GM-Wuling Automobile Co., Limited ("SGMW"). The increase was mainly attributable to the commencement of the Group's supply of the hybrid power supply systems and the related components to SGMW for the production of new energy vehicles.

Total number of engines and hybrid power supply systems sold by the subsidiaries, primarily Liuzhou Wuling Liuji Motors Company Limited ("Wuling Liuji"), for the year was approximately 230,000 units, representing an increase of approximately 12.2% as compared to previous year, which was mainly due to the increase in the sale volume as abovementioned.

#### 汽車動力系統

截至二零二二年十二月三十一日止年度,汽車動力系統分部之總收入(以對外銷售為基準)為人民幣2,896,038,000元,較去年增加約5.0%,主要因為來自核心客戶上汽通用五菱 汽車股份有限公司(「上汽通用五菱」)的業務量增加。業務量增加則主要歸因於本集團開始向上汽通用五菱供應混合動力系統及相關部件,以供生產新能源汽車。

附屬公司(主要為柳州五菱柳機動力有限公司(「五菱柳機」))於本年度出售發動機及混合動力系統合共約230,000台,較去年增加約12.2%,主要為上述產品之銷量增加。



#### 經營回顧



During the year, sales to SGMW, our core customer, amounted to approximately RMB1,798,265,000, representing an increase of approximately 38.3% as compared to previous year. Amongst which, RMB468,819,000 was attributable to the new energy vehicle's business, which covered the sale revenue from the hybrid power supply systems and the electric motor control system and related components.

年內·向核心客戶上汽通用五菱的銷售約為 人民幣1,798,265,000元·較去年增加約 38.3%。其中·人民幣468,819,000元來自新能 源汽車業務·涵蓋混合動力系統及電動汽車 控制系統和相關部件的銷售收入。

Meanwhile, sales to other customers, some of them with the production facilities located in the regions experiencing certain sporadic outbreak of Covid-19, were adversely affected due to stoppages and disruptions in production, especially in the first half of the year. Total sales to the external customers, primarily attributable to the engine sets with capacity range from 1.0L to 1.6L, decreased by approximately 25.7% to RMB1,084,553,000 for the year, which accounted for approximately 37% of the total revenue of this division.


同時,尤其是本年度上半年,其他客戶之銷售 (其中部分客戶之生產設施位於新冠疫情零星 爆發之地區)由於停工及生產中斷而受到不利 影響。年內外部客戶之銷售總額(以排量介乎 1.0L至1.6L之發動機為主)減少約25.7%至人 民幣1,084,553,000元,佔該分部總收入之約 37%。

Benefited from the launches of certain new energy vehicles' business including the hybrid power supply systems and the electric motor control system and related components, and the recovery of sale volume of the petrol engines in the second half of the year, the division business performance had been remarkably turnaround in which an operating profit of RMB30,155,000 was recorded by the division for the full year, as compared to the operating loss of RMB73,696,000 in 2021. Encouragingly speaking, the division's transformation from a traditional fuel engine manufacturer to a multidimensional vehicles' power system supplier extending to the business segment of different types of new energy vehicle had begun to yield positive results to the Group despite a relatively tough business environment of the automobile industry in China.

得益於若干新能源汽車業務上市,包括混合動力系統及電動汽車控制系統和相關部件,加上本年度下半年汽油發動機銷售恢復,該分部業務表現出色,扭虧為盈,其中該分部之年錄得經營溢利人民幣30,155,000元,而二零二一年則為經營虧損人民幣73,696,000元。令人鼓舞的是,儘管中國汽車行業營商環境相對艱難,但該分部從傳統燃油車用動力向新能源汽車混合動力轉型,開始為本集團帶來積極成果。

As a long standing industry leader in the manufacturing of engines for the various types of vehicles, Wuling Liuji continues to supply products to SGMW and other automobile manufacturers. The production capacity of Wuling Liuji for the assembly lines at present could reach 800,000 units a year which covers quite an extensive list of products ranging from the lowest capacity 0.6L model to the highest capacity of 3.7L model, in which the models within the 1.0L to 2.0L range are the products where Wuling Liuji is having the competitive edge in the industry.

作為長期生產多種型號車發動機之行業領導者,五菱柳機向上汽通用五菱及其他汽車生產商繼續提供產品。五菱柳機目前裝配線之總生產能力可達到每年800,000台,產品清單涵蓋面頗廣,從最低排量0.6L型號至最高排量3.7L型號之發動機,其中1.0L至2.0L型號為五菱柳機於業內具競爭優勢之產品。



Considering the dynamic business environment and the strengthening of the competitiveness in the market, over the past few years, in implementing the production capacity expansion programmes, special emphasis has been placed by the division on the scalability of the production facilities such that the production and economic efficiency could be maintained in serving the market demands from different types of customers notwithstanding their different range of models and size of orders.

考慮到多變的業務環境及愈趨激烈之市場競爭情況,於過往數年,於實施產能擴張項目計劃時,該分部已著重於生產設施之可擴展性,從而使生產及經濟效率在彼等產品型號的差異及訂單規格的限制下能保持平穩,以滿足不同客戶的市場需求。

#### 經營回顧

To further expand the product range and to achieve higher technical capability, Wuling Liuji has actively undertaken development projects for the production of the upgraded engine products in serving the different needs of the customers, especially targeting at the passenger vehicles as well as the new energy vehicles segment. In addition to the upgrading projects which are implemented for the regulatory compliance policies, enhancement projects for the existing models and the new models are also formulated aiming at expanding our customer bases in the commercial and passenger vehicles segment. Following the scale operation of the newly developed high thermal efficiency Atkinson engines of the division during the year, the market position of Wuling Liuji has been further strengthened by having a comprehensive range of products ranging from 1.0L to 2.0L with the essential vertical integration elements, i.e., the in-house manufacturing of the foundry components.

為進一步擴大產品範疇及提升技術能力,五 菱柳機亦已就生產升級發動機產品積極極 開發項目,從而滿足客戶的不同需求,尤其針 對乘用車及新能源汽車範疇。除了為有有 策而實施的升級項目外,還制定了現大規型 的升級項目及新型號產品,旨在擴年內 高用車和乘用車領域的客戶群。繼年內 部新開發的高熱效率阿特金森發動機量產 五菱柳機憑藉其具備必要之垂直整合元素 自製鑄造部件)以及涵蓋1.0L至2.0L的全面產 品範圍,已進一步鞏固其市場地位。

Meanwhile, to kick start the business development in the segment of new energy vehicles, the division put the primary focus on the business development and production of the electric motor control system and related components for new energy vehicles, as well as the power supply solutions for the hybrid model vehicles.

與此同時,為開展新能源汽車業務範疇之發展,該分部把主要精力放在新能源汽車之電動汽車控制系統及相關部件之業務開發及生產以及混合動力汽車之動力供應產品。

In this regard, Wuling Liuji LJP60 high-efficiency and cost effective HEV hybrid assembly units has commenced scale operation in June 2022. The launch of the HEV hybrid assembly units marked the successful breakthrough of the division from a traditional fuel engine manufacturer to a multi-dimensional vehicles' power system supplier extending to the business segment of different types of new energy vehicle. Through the construction of the core development capabilities of the two electric motors (motors and motor controllers), the division has laid out a comprehensive plan for power integration products which covers the platform of HEV, PHEV, REEV, and BEV technical routes, from which advanced, efficient, and fuel-efficient hybrid drive system products would be developed in accordance with the needs of the automobile manufacturers. As compared with traditional fuel engine vehicles with same level of capacity, based on initial study, fuel consumption of the division's HEV hybrid solution could have a saving of more than 30%.

就此而言,五菱柳機LJP60型高效率高性價比的HEV混動總成已於二零二二年六月開始量產。HEV混動總成產品的上市標誌著該分部從傳統燃油車用動力成功向新能源汽車混合動力轉型升級。通過兩電(電機和電機控制器)核心發展能力構建,該分部已佈局了HEV、PHEV、REEV及BEV等多種技術路線的動力整合式產品,並根據汽車製造商的需求,開發出先進、高效、節油的混合動力系統產品。根據初步研究,與同級別的傳統燃油汽車相比,該分部的HEV混合動力汽車能節省30%以上的油耗。

The market launch of the division's HEV hybrid solution has also enable the Group to be recognized as the first supplier in the Guangxi region having the hybrid power integration capabilities empowered by its the three main components' production and technical capability, i.e., engine, electric motor, and motor controller system. Indeed, the division inaugurated the launch of its HEV hybrid solution with an encouraging reception from the market. Currently, a number of 12 models of vehicle from different automobile manufacturers inside and outside the Guangxi region are under development and collaboration of electrification, upstream and downstream linkage, scientific and technological innovation and development between the parties aiming at launching suitable hybrid power vehicles to the market. Scale production of these types of products during the year has benefited the business performance of the division during the year.

該分部HEV混合動力解決方案的上市也使得本集團成為廣西地區首家具備混合動力供應商,這得益於其三個主要部件的生產及技術能力,即:發動機、電機及電機及制器系統。事實上,該分部推出的HEV混合動力解決方案市場反響熱烈。目前,與有關方工,與有關方案市場反響熱烈。目前,與有關方就廣西地區內外不同汽車製造商的12款車包制之利力,是不可能與方面進行開發及合作,旨在向市場上的混合適的混合動力汽車。年內規模化生產此類產品助益該分部年內的業務表現。

Driven by the business opportunities from the development trend of the "New Four Modernization" in the automotive industry, coupled with the long standing business position in the vehicle's engines segment, the Group is confident that the profitability of the vehicles' power supply systems division would be continued in the coming years.

在汽車行業「新四化」發展趨勢帶來商機的推動下,加上長期以來在汽車發動機領域的業務地位,本集團有信心汽車動力系統分部能在未來數年盈利能力不斷加強。

Going forward, the division will continue to focus on the research and development, as well as the marketing programmes of its existing and new products, including the products applicable for the new energy vehicles, so as to maintain its competitiveness in this market segment. The Group believes the increasing applications of the successfully launched higher-end models to the passenger vehicles (including new energy vehicles) of SGMW and other new customers and the introduction of other new higher-end products will enhance the business potential and the technical capability of the division, which will contribute to its profitability in the coming years.

展望未來,該分部將繼續專注研發及落實現有與新產品(包括適用於新能源汽車之產品)之營銷方案,以保持於此細分市場之競爭力。本集團相信,成功推出的高端型號在上汽通用五菱及其他新客戶乘用車(包括新能源汽車)上的應用增加以及引進其他新的高端產品將提升該分部之商業潛力及技術能力,從而為其未來數年之盈利能力帶來貢獻。




經營回顧

**MAIN BUSINESS SEGMENT** 

主要業務分部

## **AUTOMOTIVE COMPONENTS** AND OTHER INDUSTRIAL SERVICES



## AUTOMOTIVE COMPONENTS AND OTHER INDUSTRIAL SERVICES

# Total revenue (based on external sales) of the automotive components and other industrial services division for the year ended 31 December 2022 was RMB6,047,688,000, representing a decrease of approximately 15.0% as compared to previous year, which was mainly due to a decrease in the business volume as affected by the unfavourable economic environment and other negative factors, such as the continuous tightening supply of the semiconductor and the sporadic outbreak of Covid-19 in certain regions in the PRC, especially in the first half of the year.

Resulting from the decline in the business volume and the impairment losses of certain account receivable, profitability performance of the division was adversely affected. Operating profit of the division was RMB52,742,000 for the full year, representing a decrease of approximately 40.4% as compared to previous year. The business performance of the division was nevertheless better off when compared to the loss making results in the first half of the year, thanked to the increasing business volume attributable to the core customer and new customers, as well as a mild improvement in the gross profit margin during the second half of 2022.


#### 汽車零部件及其他工業服務

截至二零二二年十二月三十一日止年度,汽車零部件及其他工業服務分部之總收入(以對外銷售為基準)為人民幣6,047,688,000元,較去年減少約15.0%,這主要是由於受到下行經濟環境及其他負面因素影響,特別是本年度上半年,例如芯片供應持續緊張及新冠疫情於中國部份地區零星爆發,導致業務量下降所致。

因年度業務量下降及若干應收賬款減值虧損,致該分部盈利表現受不利影響。該分部全年的經營溢利為人民幣52,742,000元,較去年減少約40.4%。儘管如此,相比本年度上半年的虧損業績,該分部業務表現有所改善,因為來自核心客戶及新客戶的業務量增加,同時二零二二年下半年毛利率又有略微提升。



#### 經營回顧



The automotive components and other industrial services division, undertaken by our subsidiary, Liuzhou Wuling Motors Industrial Company Limited ("Wuling Industrial"), continued to be the key supplier for supplying a majority portion of the key automotive components to SGMW, including their EV models. During the year, sales to SGMW through the Group or our associated companies, comprised the range of products including the brake and the chassis assembly components, car axles, body parts, interior and exterior trims such as, seat sets, cockpits, bumpers, etc, experienced a moderate decrease as a result of the general unfavourable business condition, but continued to contribute to a significant portion of the revenue of the division and the associated companies.

For further expansion and diversification, the division continued to undertake various business expansion programmes in promoting its components to other customers such as Great Wall Motors, Beiqi Foton Motors, Chery Automobile, Dongfeng Sokon, etc, which were progressing satisfactorily during the year and were able to register a mild increase as compared to previous year. During the year under review, sales to other customers accounted for approximately 27% of the total revenue of the division.

由附屬公司柳州五菱汽車工業有限公司(「五菱工業」)經營之汽車零部件及其他工業服務分部繼續擔當上汽通用五菱大部分關鍵汽車配件(包括其電動汽車型號)主要供應商之角色。年內,通過本集團或我們之聯營公司而在完通用五菱之銷售範圍,包括制動器及高上汽通用五菱之銷售範圍,包括制動器及為銀件、車橋、車身部件、內飾及外面以上流過時,因不利營產品,如座椅、駕駛座、保險槓等,因不利營商狀況而略微下跌,但持續為該分部及聯營公司收入作出極大貢獻。

為進一步擴張和實現多元化,該分部繼續開展各種業務擴展計劃,向其他客戶推廣其零部件,如長城汽車、北汽福田汽車、奇瑞汽車、東風小康等,年內進展良好,與去年相比略有增長。回顧年度,向其他客戶的銷售額約佔該分部總收入的27%。

With our long and established industry experiences, the automotive components and other industrial services division of the Group is particularly strong in product design and development. Our capability in supplying a wide range of products provides a one-stop shop services to the customers, whereas, the scalability of its production facilities ensures the particular needs of our customers can be properly taken care of. For further expansion of the business volume and the improvement of profitability, the component products of the division had shifted our focus to the commercial and passenger vehicles segment, which covered primarily the MPV and SUV segments, pickup trucks as well as the new energy vehicles.

憑藉長久累積之豐富業界經驗,本集團旗下汽車零部件及其他工業服務分部尤其擅於設計及開發產品。本分部所供應產品範圍廣泛,可為客戶提供一站式服務,而其生產設施可靈活擴展以確保充分迎合客戶之特定需要。為了進一步擴充業務量及提升盈利能力,等部份零部件產品已轉向專注商用車和乘用車細分市場,主要包括MPV、SUV、皮卡以及新能源汽車。

Meanwhile, as explained above, through continuous efforts of market diversification, the division actively made unremitting efforts in optimizing our product and customer structure, strived to expand the external market other than SGMW by covering the business potential arising from other external customers. The initial responses from these diversification projects, including Great Wall Motor's frame supply project, Beiqi Foton Motor's rear axle project and Chongqing Ruichi's electric rear axle project were all encouraging. On the back of our technical capability and the upcoming market trend, special focus is being placed on the new energy sector. Since the second half of 2020, the division have developed and launched production of electric drive axles for mini-commercial vehicles, light commercial vehicles and passenger vehicles, which have been recognized by our major customer SGMW and other automobile manufacturers. As a special remark, the number of electric drive axles supplied by the Group to the market had already exceeded the 1 million milestone during the year, impressively demonstrated the market position of the division in the business aspect of new energy vehicles' components.

Over the past few years, the Group has taken strategic steps in the PRC to transform from a single production point operation in Liuzhou into an interprovincial production group with facilities in Guangxi, Shandong, Chongqing and Hubei, accomplishing a synchronized expansion and improvement in terms of corporate size and core competitiveness, meanwhile establishing a sound foundation for the Group's business growth and sustainable development in the future.

於過往數年,本集團已於中國採取戰略步驟以自柳州的單一生產點經營轉變為省際間生產集團,於廣西、山東、重慶及湖北設有工廠,於企業規模及核心競爭力方面取得同步擴展及發展,於此同時,為本集團日後的業務增長及可持續發展奠定穩固的基礎。

#### 經營回顧

To cope with the existing and the future business opportunities, the Group had continuously undertaken capacity expansion and upgrading programmes across its main production bases in the Liuzhou region, which are located in the Liudong district and the Hexi Industrial Park, as well as the other two main production bases located in Qingdao and Chongqing, all of them having the advantage of close proximity to the respective production bases of SGMW. Following the completion of the large scale expansion and revamping programmes in the last few years, the division is now equipped with a combined annual production management capacity in excess of 2 million sets/units of automotive components, which enables us to target for the business opportunities from all sizable automobile manufacturers.

為把握現有及未來的商機·本集團不斷進行產能擴張和升級計劃·在柳州地區的主要生產基地·包括柳東區和河西工業園,以及另外兩個位於青島和重慶的主要生產基地·均具有緊鄰上汽通用五菱各自生產基地的優勢。在過去幾年完成大規模的擴張和改造計劃後·該分部現在擁有超過200萬個汽車零部件的綜合年生產管理能力,使我們能夠把握所有大型汽車製造商的商機。

To further extending its products and services to other customers, the Group has also recently set up production facilities in Jingmen, in the Hubei province. The production facilities in Jingmen which has started operational in the second half of 2022 is primarily set up for supplying automotive components to another prominent car manufacturer, Great Wall Motors, which is expected to have promising business potential.

為進一步將產品及服務延伸至其他客戶,本 集團近期亦於湖北省荊門市設立生產基地。 荊門生產基地已於二零二二年下半年投產, 主要為另一家著名汽車廠商長城汽車供應汽 車零部件,未來業務潛力十分樂觀。

The division is also committed to promptly congregating the new momentum driven by new industries, new formats and new models to support and spearhead our business goal of high quality development. In terms of automation applications, the division has completed the majority portion of its key production bases with the construction of more than 100 automatic production lines and the installation of nearly 1,000 industrial robots. As for application of intelligence computerization, the division has achieved comprehensive flexibility methodology in our production lines. As a result, both production efficiency and on-site response had been impressively improved.

該分部還致力於及時凝聚新產業、新業態、新模式帶來的新動能,支撐和引領我們高質量發展的經營目標。在自動化應用方面,該事業部已經完成了重點生產基地的大部分建設,建設了100多條自動化生產線,安裝了近1,000台工業機器人。在智能計算機化的應用方面,該分部在生產線中實現了全面的靈活性方法。因此,生產效率和現場響應都得到了顯著提高。









Despite the negative impact from the COVID-19 issue, the Group's overseas production plants in Indonesia and India were able to deliver sets of satisfactory results during the year. Benefited from the growing demands locally, the production plant in Indonesia, which comprises a number of welding, stamping and assembly production lines for manufacturing of the automotive components for the rear suspension, front axle parts of vehicles continued to generate a profitable result in the year 2022. The Group is optimistic that being the fourth largest population country in the world and in consideration of its recent economic development, there is great business potential for the automobile industry in Indonesia and considers that the business performance of the Group's automotive components businesses in Indonesia will continue to benefit from this positive business environment.

儘管仍存在新冠疫情的負面影響,本集團在印度尼西亞和印度的海外生產工廠於年內仍能取得令人滿意的業績。在印尼的生產廠房包括多條焊接、沖壓及組裝生產線,用於生產汽車後懸架、前橋部件,受惠於當地需求增長,該廠房於二零二二年繼續盈利。作為世界上該廠房於二零二年繼續盈利。作為世界上人口第四大的國家,且近期經濟發展情況中,印尼汽車產業具有巨大的業務潛力,本是與此持樂觀態度,並認為本集團於印尼之東歐部件業務表現將繼續受益於此積極的業務環境。

Meanwhile, the production plant of the Group in India, which has a smaller scale of operation and targeted for the automotive component business of a renowned PRC car manufacturer continued to maintain its profitability in the year 2022.

同時,本集團於印度就中國知名汽車生產商 汽車零部件業務而設立之小規模生產於二零 二二年繼續保持盈利。

Going forward, the Group considers the competitive strength of SGMW, its key customer in the market, its successful models and the launch of new models, and the implementation of the appropriate strategic and business programmes for other customers, will continue to provide strong supports to the operation of the automotive components and other industrial services division in the years onwards.

展望未來,本集團認為憑藉主要客戶上汽通用五菱於市場中的競爭力、成功的車型及新型號的推出及執行針對其他客戶的合適戰略及業務方案,其將繼續於未來數年為汽車零部件及其他工業服務分部提供強大的支持。

經營回顧

**MAIN BUSINESS SEGMENT** 

主要業務分部

## **COMMERCIAL VEHICLES ASSEMBLY**

商用整車



#### **COMMERCIAL VEHICLES ASSEMBLY**

Total revenue (based on external sales) of the commercial vehicles assembly division undertaken by Wuling Industrial for the year ended 31 December 2022 was RMB3,619,542,000, representing a significant decrease of approximately 19.4% as compared to previous year which was affected by the restructure exercise of the business of the Group's new energy vehicles as below mentioned.

Meanwhile, business volume of the commercial vehicles assembly division was also adversely affected by the unfavourable factors during the first half of 2022, including the epidemic prevention and control measures adopted in China, shortage in supply of the semiconductor and battery as well as the periodic closure and control measures of the scenic spots, from which the sale volume of certain models refitted vehicles were the most heavily affected which experienced different extent of decline in sales.

During the year under review, Wuling Industrial sold approximately 67,600 different models of vehicles, representing a significant decrease of 31% as compared to the sale volume of approximately 98,000 vehicles as reported in previous year. When taking out the number of new energy logistic vehicles from the calculation, the decrease would be approximately 32.6% on a year-onyear basis. Amongst the number of vehicles being sold, the number of new energy logistic vehicles being sold by Wuling Industrial prior to the restructure exercise of the business of the Group's new energy vehicles as below mentioned was approximately 8,300 vehicles, whereas, sale volume of refitted vehicles and other types of vehicles (primarily sightseeing vehicles) were approximately 55,400 vehicles and approximately 3,900 vehicles respectively, registering declines of 34% and 9% respectively as compared to previous year.

#### 商用整車

截至二零二二年十二月三十一日止年度,五菱工業經營的商用整車分部的總收入(以對外銷售為基準)為人民幣3,619,542,000元,較去年大幅減少約19.4%,因為受到本集團新能源汽車業務重組項目的影響(如下文所述)。

同時,二零二二年上半年,商用整車分部的業務量受到中國防疫措施、芯片及電池供應短缺以及景區定期關閉及管控措施等不利因素的影響,其中改裝車若干車型的銷售量受影響最大,出現不同程度的銷量下滑。

於回顧年度,五菱工業售出約67,600輛不同型號的汽車,較去年報告的銷售量約98,000輛大幅減少31%。如計算時不考慮新能源物流車的數量,則銷量同比減少約32.6%。已售汽車數量中,五菱工業於本集團新能源汽車業務重組項目(如下文所述)前銷售的新能源物流車數目為約8,300輛,而改裝車及其他類型汽車(主要為觀光車)銷量分別為約55,400輛及約3,900輛,較去年分別下降34%及9%。



#### 經營回顧

Despite the lower business volume and the impairment losses made against certain plant and equipment and trade receivable balances, benefited from certain one off factors including the gain in disposals of certain assets and the transfer of patents of the Group in relation to the restructure exercise of the Group's new energy vehicles business which was completed in the second half of the year 2022, the division was able to register an operating profit of RMB21,950,000 for the year as compared to the operating profit of RMB18,156,000 as recorded in previous year.

儘管業務量減少和就若干廠房及設備,以及應收賬款餘額計提減值虧損,但在受惠於若干一次性因素的情況下,包括本集團新能源汽車業務進行重組活動(於二零二二年下半年完成)時,本集團出售若干資產及轉讓專利獲得收益,相比去年錄得的經營溢利人民幣18,156,000元,該分部年內錄得經營溢利人民幣21,950,000元。

The commercial vehicles assembly division operates comprehensive car assembly lines which cover the production processes of welding, painting and assembly. The division has capability to produce various types of specially designed vehicles which serves the different needs of market, such as sightseeing bus, golf cart, container wagon, refrigerator vehicle, police car, fire truck and electric logistic vehicle, etc. The customers range from government departments, public institutes, private enterprises with different size of operation to private individuals. Products are mainly sold in the domestic market covering the major provinces and cities across the country and the overseas markets.

商用整車分部配備全面化汽車裝配線,涵蓋焊接、塗裝及裝配等生產過程。本分部可生產不同類型經特別設計之汽車型號以迎合市場不同需要,例如觀光車、高爾夫球車、微型廂式運輸車、冷藏車、警車、消防車及電動物流車。客戶包括政府部門、公營機構、大大小小私營企業以至個人客戶。產品主要銷往全國各大省市之本土市場及海外市場。



The capability of the commercial vehicles assembly division is originated from the long standing industry experiences of the Group. In fact, the models designed and developed by the Group are mainly branded as "Wuling", which is a benchmark of quality products and services in the market in itself. Besides, in line with the national policies relating to environment protection and the promotion of clean energy, the division had put effort at playing an important part in the new energy vehicle segment in actively pursuing various development plans for market expansions and enhancement of research capability. Being the primary focus of development of the division, certain electric vehicle products of the Group, including electric logistic vehicles, electric sightseeing buses and other electric vehicles, had started to gradually launch to the market.

商用整車分部之實力源於本集團長年累月之業界經驗。事實上,本集團所設計及開發之型號主要以「五菱」作為品牌名稱,本身已是市場上優質產品及服務之象徵。此外,為符合國家有關環保及促進清潔能源的政策,本分分為於新能源汽車行業中力爭重要席位,並積極推行各項有關市場擴展及提升劃。作為有關分部的發展重點,在之發展計劃。作為有關分部的發展重點,電動觀光車及其他電動車)已逐步向市場推廣。

On the technological and product development aspect, Wuling Industrial had also actively undertaken projects by adopting the technical knowhow as developed from the above electric vehicles products as the platform to explore and develop a series of electric vehicles suitable for peculiar business segments, which would cover the car sharing and auto pilot aspects. In cooperation with other reputable business partners, respective trial runs for car sharing and auto pilot projects had been carried out in recent years in which initial responses are satisfactory and encouraging.

於技術及產品發展方面,五菱工業亦通過採納上述電動車產品所得出的技術知識為平台,探索及開發一系列適用於特定業務範疇的電動汽車,涵蓋共享汽車及自動駕駛方面。於與其他信譽卓絕的業務夥伴的合作方面,共享汽車及自動駕駛項目的試運行已於最近幾年進行,初期的反應令人滿意及振奮。



#### 經營回顧

Over the years, the Group had unremittingly developed new models of vehicles for commercial use with improved quality and added features in response to market demands and enhanced regulatory standards, such as the hot-selling side-open container wagon (stall car), electric logistic vehicle and the refrigerated truck. The Group is confident that the launches of these new models will be beneficial to the business performance of the division. Currently, production facilities of the commercial vehicles assembly division of the Group are situated in Liuzhou, Qingdao and Chongqing. Taking the advantage of having an existing operation in Chongging, the Group has completed the construction of a production plant for the assembly of commercial vehicles in the production facilities in Chongging, which will not only expand the capacity of the commercial vehicles assembly division, but also facilitate geographical diversification which enables the benefits of quality services and cost effectiveness.

過往數年,本集團亦不斷開發更高質量及更多功能的商用汽車,例如熱銷的側開式微型廂式運輸車(地攤車)、電動物流車及冷藏車,以迎合市場需求及提升監管標準。本集團相信,新型號產品業務之開發,將有利於本為本之業務表現。目前,本集團之商用整車分部之業務表現。目前,本集團之商用整車分部之變極,本集團於重慶裝配商用汽車而完成建造時亦促進地域多元化發展,從而受惠於優質服務及成本效益。

Indeed, prior to the below mentioned restructure exercise, the division had made significant breakthroughs in the new energy vehicle market segment, in which an aggregate sale volume of over 20,000 electric logistic vehicles had been sold since its launch in 2020. Furthermore, it had also gradually built up a nationwide distribution network across the country with over 130 dealerships. More remarkably, the division had also extended its products to overseas markets including Japan and the United States, which are renowned as the leaders in the global automobile industry. Sale volume of these orders, where the division continued to act as the principal sale agent, are expected to be gradually increased in coming years.

事實上,於下文所述重組項目前,該分部在新能源汽車細分市場取得重大突破,自二零二20,000輛,創歷史新高。此外,該分部亦逐步在全國范圍內建立起覆蓋全國的經銷網絡,擁有130多家經銷商。更值得一提的是,該分部還將產品延伸至全球汽車行業領軍國家日本、美國等海外市場。該分部繼續充當主要銷售代理商,這些訂單的銷量預計將於未來數年逐步增加。





These solid business platforms and experiences in the new energy vehicles segment essentially paved the way for the restructure exercise of the business of the Group's new energy vehicles which took place in this year as below mentioned.

新能源汽車分部的扎實業務平台和經驗基本 上為本集團如下所述於本年度實施之新能源 汽車業務的重組項目鋪好道路。

The Group has actively formulated appropriate strategies to expedite the business development in the new energy vehicle. As reported earlier, our parent company, Guangxi Automobile Holdings Limited ("Guangxi Automobile"), has completed the construction of a new production base for the new energy vehicle in Liuzhou with a targeted annual production capacity of 200,000 vehicles, which could serve as a strategic back up to the Group in grasping the future business potential from the new energy vehicle business segment. This new production base which covers a site area of about 550,000 square meters, is constructed with the state-of-the-art technology in the automobile industry in the PRC and installed with the advance automated production lines which perform the requisite welding, painting and final assembly processes for the production of new energy vehicles.

本集團積極制定適當策略,加快新能源汽車業務發展。誠如先前所報告,母公司廣西汽車集團有限公司(「廣西汽車」)已在柳州完成建造新能源汽車新生產基地,目標年產量為200,000台汽車,這是本集團日後抓住新能源汽車業務細分市場中業務發展潛力的戰略支撐。該新生產基地佔地約550,000平方米,近採用中國汽車行業最先進的技術建設,並安裝先進的自動化生產線,以進行生產新能源汽車所需之焊接、噴漆以及總裝等生產程序。



#### 經營回顧

In order to accelerate the expansion of the Group's new energy vehicle business in meeting the increasing business opportunities arisen from the new energy vehicle market segment, on 31 March 2022, the Company entered into a capital increase agreement with Guangxi Automobile, Wuling Industrial and Liuzhou Wuling New Energy Motors Company Limited ("Wuling New Energy"), a wholly-owned subsidiary of Guangxi Automobile, pursuant to which, the Company conditionally agreed to make a cash contribution of RMB305,600,000 to Wuling New Energy and Wuling Industrial conditionally agreed to make a capital contribution of RMB300,000,000 to Wuling New Energy by way of (i) the injection of certain related assets and equipment currently engaged in the new energy business at value of RMB84,866,478.39; and (ii) cash contribution of RMB215,133,521.61 (part of which will be utilized by Wuling New Energy in acquiring the patent packages and certain inventory and tooling molds from Wuling Industrial (the "Capital Increase and Restructure").

為加速拓展本集團新能源汽車業務,把握新能源車細分市場不斷增長的商機,於二二年三月三十一日,本公司與廣西汽車、五菱工業及廣西汽車之全資附屬公司柳州訂立等新能源汽車有限公司(「五菱新能源」)訂菱湖議,據此,本公司有條件同意向五菱新能源以現金注資人民幣305,600,000元,五菱的的流流,一个人民幣。 第4,866,478.39元;及(ii) 現金注資人民幣。 215,133,521.61元(其中部分將由五菱新能源积分,的方式向五菱新能源注資人民幣。 模具)的方式向五菱新能源注資人民幣。 700,000,000元(「增資及重組」)。

The Group, including the Company and Wuling Industrial and Guangxi Automobile planned to use Wuling New Energy as a platform to integrate and reorganize the new energy vehicle related assets and businesses focusing on the research and development, manufacture and sale of new energy vehicles, including the highly competitive electric vehicles, plug-in hybrid new energy vehicles and other new energy smart travel products. Completion of the Capital Increase and Restructure will enable the Group, including the Company and Wuling Industrial and Guangxi Automobile, to have an advance and sizable production facilities for implementing the business strategies and programmes arising from the new energy vehicles segment. It is also planned that Wuling Industrial and its subsidiaries will be the strategic key suppliers to Wuling New Energy following its commencement of operations by supplying automotive components and parts for its production of new energy vehicles.

本集團(包括本公司、五菱工業)和廣西汽車,計劃以五菱新能源為平台,整合重組新能源汽車相關資產及業務,專注於新能源汽車的電動,每一包括極具競爭力的電動汽車、插電式混合動力新能源汽車等新能源汽車等新能出行產品。完成增資及重組將使本集團(包括本公司、五菱工業)和廣西汽車擁有先進的生產設施,以實施新能源汽車是的、具有規模的生產設施,以實施新能源汽車是的業務戰略和計劃。此外,五菱新能源汽車內業務戰略和計劃。此外,五菱新能源投產、計劃五菱工業及其附屬公司將成為其戰略重點供應商,為其生產新能源汽車提供汽車零部件。



The Group believes that the Capital Increase and Restructure will not only provide a solid foundation to Wuling New Energy for implementing future business projects in the new energy vehicles segment, but also provide Wuling Industrial with the opportunity to further streamline its existing operation in the commercial vehicles assembly division which will be conducive to business performance of the division in future.

本集團相信,增資及重組不僅將為五菱新能源實施未來新能源汽車分部之業務項目提供 穩固基礎,亦為五菱工業提供機會進一步精 簡其商用整車分部之現有業務,這將有利於 該分部未來之業務表現。

The Capital Increase and Restructure was approved by the independent shareholders of the Company on 29 June 2022 and was subsequently completed on 30 November 2022. From then onwards, Wuling New Energy has become an associate of the Group.

增資及重組已於二零二二年六月二十九日獲本公司獨立股東批准,隨後於二零二二年十一月三十日完成。此後,五菱新能源成為本集團之聯營公司。

The Group would strive to maintain a prominent market share of our existing popular models, and at the same time, explore the opportunity for future growth potential to further improving the profitability of the commercial vehicles assembly division, through implementation of active business strategies in promoting new models, including different models of refitted vehicles, non-road vehicles and special purpose vehicles on the back of the favourable government policy and the specific needs in the market. The Group considers vertical integration of the key automotive components in its commercial vehicles assembly business will provide a solid back up and enhance our competitive strength in the industry.

本集團將努力維持我們現有熱門車型之可觀市場份額,同時,探索未來增長潛力之機會,以進一步提高商用整車分部之盈利能力,過實施積極之業務,在有利的政府政策及市場特定需求下推廣新車型(包括不同型號的改裝車、非道路各車型及特定用途車輛)。本集團認為,在其商用整車業務中垂直整合關鍵汽車零部件將提供堅實的後盾,並增強我們在行業中的競爭實力。

Besides, the division has also commenced the production of motor cycles during the year, aiming at providing a wide range of motor cycle products in serving the specific needs of different customers.

此外,該分部於年內亦開始生產摩托車,旨在 提供廣泛的摩托車產品,迎合不同客戶的具 體需求。

Going forward, the commercial vehicles assembly division will continue to undertake research and development projects for new product, technical and capability improvement with the support from the other divisions, namely the vehicles' power supply systems division and the automotive components and other industrial services division. Whilst the Group envisages the challenges facing this division, it remains confident in the long term business potential of this business segment in view of our long standing competitive strength in the industry.

展望未來,商用整車分部將憑藉其他分部的支援(即汽車動力系統分部及汽車零部件及其他工業服務分部)繼續推進新產品研發、技術改進及產能提升等工作。本集團相信,本分部仍面對多方面挑戰,惟憑藉我們屹立於行業的競爭實力,對該業務分部之長遠商業潛力依然充滿信心。

#### 經營回顧

## PERFORMANCE OF JOINT VENTURES AND ASSOCIATES

Wuling New Energy which is owned as to 13.76% by the Company and 13.51% by Wuling Industrial as at 31 December 2022 and formed with Guangxi Automobile for pursuing the new energy vehicles business, including the highly competitive electric vehicles, plug-in hybrid new energy vehicles and other new energy smart travel products, as more fully described under the "Commercial Vehicles Assembly" business segment has become the Group's associate following the completion of the abovementioned Capital Increase and Restructure on 30 November 2022. During its first year of operation, Wuling New Energy sold approximately 6,200 new energy vehicles, which comprised primarily different models of electric logistic vehicles. Aggregating to the 8,300 new energy logistic vehicles being sold by Wuling Industrial prior to the Capital Increase and Restructure, total number of new energy logistic vehicles being sold in 2022 amounted to approximately 14,500 vehicles, representing a significant increase of 45% as compared to the sale volume of approximately 10,000 vehicles as reported under Wuling Industrial in previous year. During the year under review, Wuling New Energy incurred a net operating loss as it was still operating at its initial stage, in which loss attributable to the Group amounted to RMB8,386,000, which was calculated based on the completion date of the Capital Increase and Restructure.

#### 合資公司及聯營公司的業績

於二零二二年十二月三十一日,五菱新能源 由本公司及五菱工業分別擁有13.76%及 13.51%,與廣西汽車一併成立,以開展新能源 汽車業務,包括極具競爭力的電動汽車、插電 式混合動力新能源汽車等新能源智能出行產 品;更多詳情於「商用整車」業務分部下説明。 上述增資及重組於二零二二年十一月三十日 完成後,五菱新能源已成為本集團聯營公司。 首年經營中,五菱新能源售出約6.200輛新能 源汽車,主要包括不同型號的電動物流汽車。 加上五菱工業於增資及重組前售出的8,300輛 新能源物流車,二零二二年售出的新能源物 流車總數達到約14,500輛,較五菱工業去年報 告的銷量約10,000輛大幅增加45%。於回顧年 度,五菱新能源產生經營虧損淨額,因為其仍 在經營初期,其中歸屬於本集團的虧損達人 民幣8,386,000元,由增資及重組完成日期起 作為計算基礎。



Guangxi Weixiang Machinery Company Limited ("Guangxi Weixiang"), which is owned as to 50% by Wuling Industrial and formed with Guangxi Liugong Machinery Company Limited for developing and pursuing the businesses of engineering machinery and other industrial vehicles products maintained its profitability during the year by registering a total revenue of RMB601,146,000, representing a year-on-year decrease of 27.9% as compared to previous year. The decrease in the business volume was mainly caused by the sporadic outbreak of Covid-19 in certain regions in the PRC, especially in the first half of the year. Due to the decline in business volume, net operating profit was decreased by 4.2% to RMB14,090,000 (as compared to the net operating profit of RMB14,705,000 as achieved in previous year), in which profit of RMB7,045,000 was attributable to the Group.

廣西威翔機械有限公司(「**廣西威翔**」)(由五菱工業擁有50%,與廣西柳工機械股份有限公司合資組成,旨在發展及從事工程機械及其他工業用車產品之業務)於年內總收入為人民幣601,146,000元,與去年相比同比減少27.9%,惟仍維持其盈利能力。業務量減少的主要原因是中國若干地區零星爆發的新冠疫情影響,尤其是本年度上半年。由於業務量下降,經營溢利淨額減少4.2%至人民幣14,090,000元(而去年則錄得經營溢利淨額人民幣14,705,000元),其中歸屬於本集團的溢利為人民幣7,045,000元。

Faurecia (Liuzhou) Automobile Seating Co., Limited ("FL Seating") which is owned as to 50% each by Wuling Industrial and Faurecia Group for pursuing the business of car seat products in the PRC has entered into the fifth year of operation in 2022. The cooperation with Faurecia Group, being a global leading manufacturer in the business of automotive parts and components will provide essential technical support to the Wuling Industrial in further promoting its business opportunities in the car seat businesses for the existing customers as well as other new customers. During the year, despite a relatively weak market environment as a result of the general slowdown of the automobile industry in the PRC, as well as such unfavourable factors as the continuous tightening supply of the semiconductor and the sporadic outbreak of Covid-19 in certain regions in the PRC, thanked to an impressive recovery of business, especially in the second half of 2022, FL Seating was managed to maintain its business volume by registering a total revenue of RMB309,412,000 for the full year under review. Benefited from this positive factor, net operating loss was reduced substantially to RMB1,976,000 was achieved as compared to the net operating loss of RMB18,935,000 as incurred in previous year, in which loss of RMB988,000 was attributable to the Group.

佛吉亞(柳州)汽車座椅有限公司(「佛吉亞座 椅」)由五菱工業及佛吉亞集團分別各自擁有 50%,以於中國進行汽車座椅產品業務,於二 零二二年進入營運的第五個年頭。與佛吉亞 集團(即汽車組件及零部件業務的全球領軍 生產商)的合作將為五菱工業提供重要的技術 支援,從而為現有客戶及其他新客戶提供汽 車座椅業務方面的商機。年內,儘管中國的汽 車行業普遍放緩,加上諸如芯片供應持續收 緊及中國若干地區呈點狀散發的新冠疫情等 不利因素,導致市場環境相對疲軟,然而藉著 業務顯著復甦,特別是二零二二年下半年,佛 吉亞座椅仍維持其業務量,於回顧全年內錄 得總收入人民幣309,412,000元。在這積極因 素推動下,經營虧損淨額較去年錄得之經營 虧損淨額人民幣18,935,000元大幅減少至人 民幣1,976,000元,其中歸屬於本集團的虧損 為人民幣988,000元。



#### 經營回顧

Faurecia (Liuzhou) Automobile Interior System Co., Limited ("FL Interior"), which is owned as to 50% each by Wuling Industrial and Faurecia Group for pursuing the business of automotive interior system, its related parts and accessories, including cockpit, instrument panel, auxiliary instrument panel, door trim panel, acoustics and soft trim in the PRC has also entered the fifth year operation in 2022. The co-operation with Faurecia Group will provide essential technical support to the Wuling Industrial in further promoting its business opportunities in these types of products from SGMW as well as other new customers. During the year, despite the unfavourable factors as mentioned above, same as FL Seating, as benefited from an impressive recovery of business, especially in the second half of 2022, FL Interior was managed to maintain its business volume by registering a total revenue of RMB367,590,000 for the full year under review. Meanwhile, due to continued improvement in the gross profit margin, net operating profit was increased significantly to RMB19,130,000 during the year, as compared to the net operating profit of RMB3,388,000 as achieved in previous year, in which profit of RMB9,565,000 was attributable to the Group.

佛吉亞(柳州)汽車內飾系統有限公司(「佛吉 亞內飾」)由五菱工業及佛吉亞集團各自擁有 50%,以於中國進行汽車內飾系統、有關零件 及配件(包括座艙、儀錶板、副儀錶板、門內 飾板、音響及軟內飾)業務,亦於二零二二年 進入營運的第五個年頭。與佛吉亞集團合作 將為五菱工業帶來所需的技術支援,進一步 促成上汽通用五菱及其他新客戶帶來的該等 類型產品的商機。年內,與佛吉亞座椅情況相 同,儘管受到上述不利因素影響,然而藉著業 務顯著復甦,特別是二零二二年下半年,佛吉 亞內飾仍維持其業務量,於回顧全年內錄得 總收入人民幣367.590.000元。同時,由於毛利 率持續改善,年內,經營溢利淨額較去年錄得 之經營溢利淨額人民幣3,388,000元,大幅增 加至人民幣19,130,000元,其中歸屬於本集團 的溢利為人民幣9,565,000元。

Faurecia (Liuzhou) Emission Control Technologies Co., Limited ("FL Emission"), which is owned as to 50% each by Wuling Industrial and Faurecia Group for pursuing the business of automotive emissions control system products and related parts and components in the PRC has entered the fourth year operation in 2022. The cooperation with Faurecia Group will provide essential technical support to the Group in further promoting its business opportunities in these types of products from SGMW as well as other new customers. During the year under review, decrease in business volume as affected by abovementioned adverse factors continued to hit the business performance of FL Emission, where total revenue reduced to RMB460,512,000 from which the net operating profit was reduced to RMB2,342,000 was incurred, in which profit of RMB1,171,000 was attributable to the Group.

# OPERATION REVIEW 經營回顧

Liuzhou AAM Automotive Transmission System Co., Ltd ("AAM JV"), which is owned as to 50% by Wuling Industrial and 50% by American Axle & Manufacturing, Inc. ("AAM International") and occupies the highly automated "Smart Factory" under the third phase development of the Liudong Facilities, for the purpose of developing and pursuing the business of the manufacturing and sales of driveline products business, which includes the independent drive axles, propshafts and other driveline products, driveheads for high-end Salisbury axles or banjo axles, e-drive units for new energy vehicles, and other driveline components for motor vehicles has entered into its fourth year of operation in 2022. The co-operation with AAM International will enable faster improvement in the processing technique of vehicle axles to meet the requirements of medium-end and high-end passenger vehicles, from which the joint venture company could serve as a platform to co-operate on and operate vertical rear axles, transmission axles and other business, furthering the technology development of vehicle axle products. During the year, AAM JV continued to steadily expanding its operation by registering a total revenue of RMB80,857,000, representing an increase of approximately 39.2% as compared to previous year. However, due to a relatively weak market environment as a result of the general slowdown of the automobile industry in the PRC, as well as such unfavourable factors as the continuous tightening supply of the semiconductor and the sporadic outbreak of Covid-19 in certain regions in the PRC, especially in the first half of 2022, AAM JV continued to incur a net operating loss of RMB19,082,000 for the year under review, but was further increased as compared to the net operating loss of RMB16,859,000 as incurred in previous year, in which loss of RMB9,541,000 was attributable to the Group.

Meanwhile, Qingdao Lanqi Liuji Motors Technology Company Limited ("Qingdao Lanqi") and Liuzhou Leadrive Electronic Control Technology Co., Ltd. ("Liuzhou Leadrive") in which the Group interested in 23% and 40% respectively, were all yet to commence scale operation during the year under review and therefore incurred different extent of net operating losses for the year.

柳州美橋汽車傳動系統有限公司(「美橋合資」) 由五菱工業及美國車橋製造國際有限公司(「美 橋國際」)各自擁有50%,佔用柳東設施第三期 發展項下高度自動化的「智慧工廠」,以開發 及從事製造及銷售傳動系統產品(包括獨立 驅動橋、傳動軸及其他傳動系統產品、高端插 管式或沖焊式車橋的主減速器總成、新能源 汽車的電驅橋及其他車用傳動系統零部件)業 務,其已於二零二二年進入運營的第四年。與 美橋國際合作將加快提升車橋之工藝技術達 至中高端乘用車要求,因此,該合資公司可作 為一個平台以合作經營汽車後獨立驅動橋、 傳動軸及其他業務,推動車橋產品之技術發 展。年內,美橋合資持續穩定擴展業務,錄得 總收入人民幣80,857,000元,較去年增加約 39.2%。然而,由於中國的汽車行業普遍放緩, 加上諸如芯片供應持續收緊及中國若干地區 呈點狀散發的新冠疫情等不利因素,導致市 場環境特別是二零二二年上半年相對疲軟、 於回顧年度,美橋合資持續錄得經營虧損淨 額人民幣19,082,000元,相較去年經營虧損淨 額人民幣16,859,000元進一步增加,其中歸屬 於本集團的虧損為人民幣9,541,000元。

同時,青島藍齊柳機動力科技有限公司(「青島藍齊」)及柳州臻驅電控科技有限公司(「柳州臻驅」)(本集團分別擁有23%及40%的權益)回顧年內均未開始規模經營,因此年內產生不同程度的經營虧損淨額。

### CONSOLIDATED STATEMENT OF PROFIT OR LOSS AND OTHER COMPREHENSIVE INCOME

Group's total revenue for the year ended 31 December 2022 was RMB12,595,607,000, representing a decrease of 12.6% as compared to previous year. The decrease was mainly attributable to the decreases in revenue of the automotive components and other industrial services division and the commercial vehicles assembly division. The continuous tightening supply of the semiconductor and the sporadic outbreak of Covid-19 in certain regions in the PRC, especially in the first half of the year had adversely affected the business performance of these two divisions. Moreover, the business volume of the commercial vehicles assembly division was also affected by the restructure exercise of the business of the Group's new energy vehicles as more fully described under the "Commercial Vehicles Assembly" business segment as abovementioned. Meanwhile, the business performance of the automotive component and other industrial services division was nevertheless better off in the second half of the year, thanked to the increasing business volume attributable to the core customer and new customers.

Gross profit for the year under review was RMB908,488,000, representing a decrease of 16.3% as compared to previous year, which was mainly attributable to the abovementioned decline in the business volume. Meanwhile, gradual recovery of business, coupled with a mild improvement in the gross profit margin in the second half of the year had benefited the profitability performance, from which the gross profit margin achieved by the Group was slightly declined to 7.2% for the full year as compared to the 7.5% recorded for previous year.

### 綜合損益及其他全面收益表

截至二零二二年十二月三十一日止年度,本 集團的總收入為人民幣12,595,607,000元,較 去年減少12.6%。該減幅主要由於汽車零部件 及其他工業服務分部及商用整車分部的地入 減少。芯片供應持續收緊,加上中國若干地已 零星爆發的新冠疫情,尤其是本年度上半年, 對兩個分部的業務表現帶來不利影響。此外, 商用整車分部的業務量也受到本集團新多 汽車業務重組項目的影響。重組項目更與 情於上述「商用整車」業務分部中説明。與此 同時,受來自核心客戶及新客戶的業務 加,本年度下半年汽車零部件及其他工業服 務分部的業務表現卻有所改善。

回顧年度毛利為人民幣908,488,000元,較去年減少16.3%,主要歸因於上述業務量的減少。再者,隨著業務逐步復甦,加上本年度下半年毛利率的輕微改善,推動盈利表現,其中本集團錄得毛利率僅略微下降至全年的7.2%,而去年則錄得7.5%。

The profitability performance of the Group for the year under review was further enhanced by the reduction in the Group's expenditures across the aspects of selling and distribution, general and administrative, and research and development, as well as certain one off factors including the gain in disposals of certain assets of the Group in relation to the restructure exercise of the Group's new energy vehicles business which was completed in the second half of the year 2022. Hence, despite the impairment losses on certain account receivable balances of the Group amounting to approximately RMB18,931,000 and those made against certain plant and equipment of the commercial vehicles assembly division amounting to approximately RMB22,000,000 for the year ended 31 December 2022, the Group reported a net profit of RMB40,038,000 which was improved as compared to the net loss of RMB45,860,000 recorded for previous year, whereas, the profit attributable to the owners of the Company also improved to RMB22,611,000, as compared to the loss attributable to the owners of the Company of RMB24,148,000 for previous year.

本集團回顧年度內的盈利表現進一步增強, 因為本集團在各方面減少開支,例如銷售及 分銷開支、一般及行政開支和研發開支,以及 在若干一次性因素的推動下,包括本集團新 能源汽車業務進行重組項目(於二零二二年 下半年完成)時,本集團出售若干資產獲得的 收益。因此,即使本集團若干應收賬款結餘的 減值虧損約人民幣18,931,000元,商用整車分 部若干廠房及設備減值虧損約人民幣 22,000,000元,截至二零二二年十二月三十一 日止年度,本集團錄得淨溢利人民幣 40,038,000元,較去年錄得淨虧損人民幣 45,860,000元有所改善,而本公司擁有人應佔 溢利亦改善至人民幣22,611,000元,而去年則 錄得本公司擁有人應佔虧損人民幣24,148,000 元。

Accordingly, basic earnings per share for the year ended 31 December 2022 was RMB0.69 cent, which was significantly improved as compared to the basic loss per share of RMB0.74 cent as recorded in previous year, whereas, fully diluted earnings per share for the year under review was RMB0.69 cent as there is no dilution effect for the year.

因此,截至二零二二年十二月三十一日止年度的每股基本盈利為人民幣0.69分,較去年錄得的每股基本虧損人民幣0.74分有所改善,而回顧年度的每股完全攤薄盈利為人民幣0.69分,因為年內並無攤薄效應。

Other income comprised primarily bank interest income, income from the transfer of patents relating to the restructure exercise of the Group's new energy vehicles business, government grants and subsidies, sales of scrap materials and parts and other sundry income was in aggregate RMB214,760,000 for the year ended 31 December 2022, which remained stable as compared to previous year.

截至二零二二年十二月三十一日止年度,其他收入(主要包括銀行利息收入、轉讓本集團新能源汽車業務重組項目相關專利收入、政府補助及補貼、銷售廢料及部件及其他雜項收入)合計為人民幣214,760,000元,與去年相比,基本維持穩定。

Other gains and losses amounted to a net aggregate loss of RMB10,724,000 for the year ended 31 December 2022, which comprised primarily the combined results of the gain in disposals of certain assets (including those relating to the restructure exercise of the Group's new energy vehicles business) amounting to approximately RMB15,919,000, decrease in fair value of investment properties amounting to RMB1,745,000, impairment losses against certain plant and equipment of the commercial vehicles assembly division amounting to approximately RMB22,000,000, gain on fair value change of financial assets/liabilities at fair value through profit or loss of RMB13,661,000 and net exchange loss of RMB16,199,000.

截至二零二二年十二月三十一日止年度,其他收益及虧損合計為人民幣10,724,000元之淨虧損,主要包括以下各項的綜合結果。本集團出售若干資產(包括新能源汽車業務重組項目相關資產)所得收益約人民幣15,919,000元、投資物業公平值減少人民幣1,745,000元、商用整車分部若干廠房及設備減值虧損約人民幣22,000,000元、按公平值計入損益之金融資產/負債之公平值變動收益人民幣13,661,000元以及匯兑虧損淨額人民幣16,199,000元。

Share of results of associates reported a total net loss of RMB2,546,000 for the year ended 31 December 2022 representing primarily combined result of the net operating profits attributable to FL Emission and FL Interior and the net operating losses incurred by Wuling New Energy and Liuzhou Leadrive. During the year, despite a relatively weak market environment as a result of the general slowdown of the automobile industry in the PRC, as well as such unfavourable factors as the continuous tightening supply of the semiconductor and the sporadic outbreak of Covid-19 in certain regions in the PRC, thanked to an impressive recovery of business, especially in the second half of 2022, FL Emission and FL Interior were both managed to maintain their business volume and deliver a set of profitable results for the year. Meanwhile, FL Seating incurred losses due to a decrease in business volume, whereas, Wuling New Energy and Liuzhou Leadrive were loss making due to their initial stage of operation.

應佔聯營公司業績截至二零二二年十二月三十一日止年度錄得總淨虧損人民幣2,546,000元,主要為佛吉亞排氣及佛吉亞內飾之應佔經營溢利淨額,以及計及五菱新能源及柳州臻驅產生的經營虧損淨額的綜合結果。年內,儘管中國的汽車行業普遍放緩,加上點狀和區呈點狀散擊,然而藉著業務顯著復甦,特別是二時,然而藉著業務顯著復甦,特別是二時,然而藉著業務顯著復甦,特別是二時,然而藉著業務量,並於年內貢獻盈利業績。此外,維持其業務量,並於年內貢獻盈利業績。此外,五菱新能源及柳州臻驅因為處於經營初期而持續虧損。

Share of results of joint ventures reported an aggregate net loss of RMB3,788,000 for the year ended 31 December 2022, which were mainly attributable to the net operating losses of AAMJV, where the business performance continued to be affected by the unfavourable market environment, and Qingdao Lanqi, which was due to its initial stage of operation. Meanwhile, the business of Guangxi Weixiang continued to be solid and was able to remain profitable for the year under review.

應佔合營公司業績截至二零二二年十二月三十一日止年度錄得總淨虧損人民幣3,788,000元,主要為美橋合資產生經營虧損淨額所致,其業務表現持續受到不利市場環境的影響,而青島藍齊因為處於經營初期,因而亦錄得經營虧損。與此同時,廣西威翔的業務則於回顧年度內持續保持穩健,仍能保持盈利。

Selling and distribution costs of the Group comprised primarily warranty expenses and other marketing expenses were in aggregate RMB116,342,000 for the year ended 31 December 2022, representing a substantial decrease of 50.0% as compared to previous year which was mainly due to the reclassification of transportation expenses to cost of sales and services and was also in line with the decrease in business volume for the year under review.

截至二零二二年十二月三十一日止年度,本集團之銷售及分銷成本(主要包括保養開支及其他市場推廣開支)合計為人民幣116,342,000元,較去年大幅減少50.0%,主要是由於運輸費用重新分類至銷售及服務成本,亦與回顧年度的業務量減少一致。

General and administrative expenses of the Group comprised primarily salary and allowances, various insurance expenses, rental expenses and other administrative expenses were in aggregate RMB488,015,000 for the year ended 31 December 2022, representing a decrease of 15.5% as compared to previous year. The decrease was mainly attributable to a cost restructure exercise where the staff costs directly related to the research and development functions of the Group were re-designated as the Group's research and development expenses for the year. The Group considers this cost restructure exercise would help to provide the management with an appropriate performance data in facilitating the effective assessment and decision making processes of the Group. Facing the tough and highly competitive business environment, the Group also continued to implement various cost control measures in containing the general and administrative expenses of the Group aiming at alleviating the adverse impact from a tightening gross profit margin and promoting competitiveness and efficiency.

截至二零二二年十二月三十一日止年度,本集團之一般及行政開支(主要包括薪金及津貼、各項保險費、租金開支及其他行政開支)合計為人民幣488,015,000元,較去年減少15.5%。減少的主要原因是成本重列工作,與本集團研發職能直接相關的員工成本重列工作率,新指定為本集團年內研發費用。本集團認為與大公企進本集團的有效部門,以促進本集團的有效部門,以促進本集團的有效部門,以促進本集團的有效部門,以促進本集團的有效部環境,本本集團也繼續實施各項成本控制措施(包括率聚縮造成之不利影響並提升競爭力及效率。

Research and development expenses for the year ended 31 December 2022 amounted to RMB319,465,000, representing a decrease of 21.8% as compared to previous year. Despite the abovementioned cost restructure exercise and the continuous launches of new products and the implementation of certain technological upgrade and enhancement projects by the Group, a reduction in the research and development expenses was experienced as a result of the completion the restructure exercise of the business of the Group's new energy vehicles as more fully described under the "Commercial Vehicles Assembly" business segment from which the research and development expenses in relation to the new energy vehicles was now borne by the associate company, Wuling New Energy. Nevertheless, the Group will continue to prudently carry out appropriate research and development projects in accordance with the strategic plan in furthering its future business opportunities.

截至二零二二年十二月三十一日止年度,研發開支為人民幣319,465,000元,較去年減少21.8%。儘管本集團進行上述成本重列工作,持續上市新產品和推行一定量的技術升級和強化項目,但研發開支有所下降,因為完成本集團新能源汽車業務重組項目後(更多詳情於「商用整車」業務分部説明),有關新能源汽車的研發開支由聯營企業五菱新能源撥付。然而,本集團將配合未來業務發展機遇之策略計劃,繼續審慎進行合適的研發項目。

### FINANCIAL REVIEW

### 財務回顧

Finance costs for the year ended 31 December 2022 amounted to RMB116,840,000, which maintained at the same level as compared to previous year. Despite an increase in the borrowing and bill discounting activities by the Group for the year under review, finance costs were contained at the same level due to lower interest rates.

截至二零二二年十二月三十一日止年度,融資成本為人民幣116,840,000元,與去年維持同等水平。儘管本集團於回顧年度內的借貸及票據貼息活動增加,但由於利率較低,融資成本維持於相同水平。

### CONSOLIDATED STATEMENT OF FINANCIAL POSITION

As at 31 December 2022, total assets and total liabilities of the Group stood at RMB15,545,416,000 and RMB12,665,535,000 respectively.

Non-current assets amounted to RMB4,706,670,000 comprised mainly property, plant and equipment, right-of-use assets, investment properties, right-of-use assets, interests in joint ventures and associates, etc. The total carrying values of the property, plant and equipment had taken into account of the total capital expenditure of RMB289,889,000 arising from the acquisition of property, plant and equipment, depreciation charge of RMB435,874,000 and the decrease in fair value of investment properties of RMB1,745,000 incurred for the year under review.

Current assets amounted to RMB10,838,746,000 comprised mainly inventories of RMB1,250,225,000, trade and other receivables of RMB2,481,201,000, bills receivable at fair value through other comprehensive income of RMB4,508,147,000 (inclusive of bills receivable discounted with recourse but not yet matured amounting to RMB3,384,607,000), financial assets at fair value through profit or loss amounting to RMB13,661,000, pledged bank deposits of RMB608,076,000 and bank balances and cash of RMB1,974,617,000. Amount due from SGMW, a related company and a key customer in the, vehicles' power supply system and automotive components businesses of the Group amounted to RMB1,111,305,000 was recorded as trade and other receivables in the condensed consolidated statement of financial position. These receivables balances were subject to normal commercial settlement terms.

### 綜合財務狀況表

於二零二二年十二月三十一日,本集團之總 資產及總負債分別為人民幣15,545,416,000元 及人民幣12,665.535,000元。

非流動資產(主要包括物業、廠房及設備、使用權資產、投資性房地產、於合營公司及聯營公司之權益等)為人民幣4,706,670,000元。物業、廠房及設備之總賬面值計及回顧年度內收購物業、廠房及設備產生的總資本支出人民幣289,889,000元、折舊支出人民幣435,874,000元及投資物業公平值減少人民幣1,745,000元。

流動資產為人民幣10,838,746,000元,主要包括存貨人民幣1,250,225,000元、應收賬款及其他應收款項人民幣2,481,201,000元、按公平值計入其他全面收益的應收票據人民幣4,508,147,000元(包括附追索權但未到期定。 已貼現應收票據人民幣3,384,607,000元)、按公平值計入損益之金融資產人民幣13,661,000元、已質押銀行存款人民幣608,076,000元以及銀行結餘及現金人民幣1,974,617,000元。應收關聯公司兼本集團汽車動力系統與人民幣1,111,305,000元於綜合財務狀況表列作應收賬款及其他應收款項。該等應收款項結餘受一般商業結算條款約束。

Current liabilities amounted to RMB11,771,427,000, comprised mainly trade and other payables of RMB6,659,530,000, contract liabilities of RMB147,413,000, lease liabilities of RMB54,884,000, provision for warranty of RMB87,152,000, bank borrowings — due within one year of RMB1,426,451,000 and advances drawn on bills receivable discounted with recourse of RMB3,395,997,000. The corresponding bills receivable discounted with recourse to these advances amounting to RMB3,384,607,000 were recorded as bills receivable at fair value through other comprehensive income as at 31 December 2022, which would be offset against upon maturity.

The Group recorded net current liabilities of RMB932,681,000 as at 31 December 2022, which was decreased as compared to the net current liabilities of RMB1,414,495,000 as at 31 December 2021. The decrease was mainly due to the raising of certain long term bank borrowings during the year.

Non-current liabilities amounted to RMB894,108,000 comprised mainly bank borrowings of RMB822,329,000 lease liabilities of RMB33,638,000, contract liabilities of RMB8,006,000 and deferred tax liability of RMB30,135,000.

### LIQUIDITY AND CAPITAL STRUCTURE

During the year ended 31 December 2022, the operating and investing activities of the Group were mainly satisfied by the financing activities of the Group through the drawdown of bank borrowings and the bills receivable discounted.

The Group considers the application of alternative means of financing, i.e. bank borrowings and bill discounting activities in terms of the respective finance cost consideration. Besides, to contain finance costs of the Group, Guangxi Automobile provided sources of finance to the Group through bill discounting activities at the most favourable terms offered in the market.

流動負債為人民幣11,771,427,000元,主要包括應付賬款及其他應付款項人民幣6,659,530,000元、合約負債人民幣147,413,000元、租賃負債人民幣54,884,000元、保養撥備人民幣87,152,000元、於一年內到期之銀行借貸人民幣1,426,451,000元及附追索權之已貼現應收票據所提取墊款人民幣3,395,997,000元。於二零二二年十二月三十一日該等墊款之相關附追索權之貼現應收票據金額為人民幣3,384,607,000元,已記錄為按公平值計入其他全面收入的應收票據,並於到期時抵銷。

本集團於二零二二年十二月三十一日錄得流動負債淨額人民幣932,681,000元,少於二零二一年十二月三十一日的流動負債淨額人民幣1,414,495,000元。該減少主要因為年內籌集若干長期銀行借款。

非流動負債為人民幣894,108,000元,主要包括銀行借貸人民幣822,329,000元、租賃負債人民幣33,638,000元、合約負債人民幣8,006,000元及遞延税項負債人民幣30,135,000元。

### 流動資金及資本結構

截至二零二二年十二月三十一日止年度,本 集團主要透過提取銀行借貸及貼現應收票據 之融資活動償付本集團經營及投資活動。

本集團根據相關融資成本考量各項替代融資方法(即銀行借貸及票據貼現活動)之使用情況。此外,為了控制本集團之融資成本,廣西汽車透過票據貼現活動按市面上最佳條款向本集團提供融資來源。

As at 31 December 2022, total bank borrowings were increased by 44.3% to RMB2,248,780,000 as compared to the position as at 31 December 2021, in which RMB822,329,000 were having repayment terms of more than one year. Meanwhile, the outstanding advances drawn on bills receivable discounted with recourse increased to RMB3,395,997,000. The corresponding bills receivable discounted with recourse to these advances amounting to RMB3,384,607,000 were recorded as bills receivable at fair value through other comprehensive income which would be offset against upon maturity. During the year under review, the Group discounted total bills receivables amounting to approximately RMB9,266,127,000 for providing the necessary fundings for its daily operations, in which approximately RMB921,854,000 were discounted to Guangxi Automobile.

於二零二二年十二月三十一日,銀行借貸總額增加44.3%(相比於二零二一年十二月三十一日之狀況)至人民幣2,248,780,000元,其中人民幣822,329,000元的償還期限超過一年。此外,就附追索權之貼現應收票據所提取之未償還墊款金額增加至人民幣3,395,997,000元。該等墊款之相關附追索權之貼現應收票據金額為人民幣3,384,607,000元,已記錄為按公平值計入其他全面收入的應收票據,並於到期時抵銷。於回顧年度,本集團貼現應收票據總額約為人民幣9,266,127,000元,以供其日常運營所需資金,其中約人民幣921,854,000元已貼現予廣西汽車。

As at 31 December 2022, the cash at bank balances (together with the pledged bank deposits) were moderately increased by 4.2% to RMB2,582,693,000 as compared to the position as at 31 December 2021.

於二零二二年十二月三十一日,銀行現金結餘(連同已質押銀行存款)較二零二一年十二月三十一日的結餘溫和增加4.2%至人民幣2,582,693,000元。

Total equity attributable to the shareholders of the Company, comprised primarily the share premium, statutory reserve, contributed surplus, capital reserve, other reserves and retained profits, amounted to RMB1,913,112,000 as at 31 December 2022. Net asset value per share was approximately RMB58.0 cents as at 31 December 2022.

於二零二二年十二月三十一日,本公司股東應佔權益總額(主要包括股份溢價、法定儲備、實繳盈餘、資本儲備、其他儲備及保留溢利)為人民幣1,913,112,000元。於二零二二年十二月三十一日,每股資產淨值約為人民幣58.0分。

In view of the dynamic business environment and the risks and exposures associated with the automobile industry, the Group had been and would cautiously implement its strategic and business plans such that the financial position in terms of the net assets of the Group and attributable to the owners of the Company, the amount of net current liabilities and the gearing ratio of the Group would be sustained in a financial healthy position. The Directors consider the current financial position of the Group will enable it to withstand the risks and challenges under the current market environment.

鑑於變化莫測的營商環境及與汽車行業有關的風險及承擔,本集團一直並將謹慎實施其戰略及業務計劃,務求使有關本集團及本公司擁有人應佔淨資產、流動負債淨額及本集團之負債比率此等財務狀況維持財政穩健之狀況。董事認為本集團目前之財務狀況將使其可承受當前市場環境之風險及挑戰。

In this regard, the Group will continue to closely monitor the liquidity and financial position of the Group, as well as the market environment (including the unprecedented adverse issues) and the financial market from time to time in order to arrive at an appropriate financial strategy for the Group.

就此而言,本集團將持續密切監察本集團之流動資金及財務狀況,並不時監察市場環境 (包括史無前例之不利問題)及金融市場,以 制定合適本集團之財務策略。

### **PLEDGE OF ASSETS**

At 31 December 2022, bank deposits amounting to RMB608,076,000 held by the Group (2021: RMB643,933,000) and bills receivable discounted with recourse amounting to RMB3,384,607,000 (2021: RMB2,870,283,000) were pledged to the banks and Guangxi Automobile mainly to secure certain banking and bills discounting facilities offered to the Group.

### EXPOSURE TO FLUCTUATION IN EXCHANGE RATES

At 31 December 2022, the Group maintained United States dollar bank borrowings equivalent to an aggregate amount of RMB185,516,000 (2021: RMB466,786,000) and United States dollar bank deposits equivalent to an aggregate amount of RMB3,530,000 (2021: RMB10,000) in which appropriate forward contract had been entered into by the Group to hedge against the currency risk of the United States dollar bank loan amounting to US\$30,000,000 (equivalent to RMB193,080,000). In comparison with the relative size of the Group's assets. liabilities and main transactions which are denominated in RMB, the Group regarded its exposure to fluctuations in exchange rates and currencies to be reasonable and would monitor the foreign exchange exposures of the Group as well as the prevailing market condition in arriving at appropriate strategy.

### **COMMITMENTS**

At 31 December 2022, the Group has outstanding commitments, contracted but not provided for in the financial statements, in respect of the acquisitions of property, plant and equipment amounting to RMB222,832,000 (2021: RMB275,439,000).

#### **CONTINGENT LIABILITIES**

At 31 December 2022, the Group did not have any contingent liabilities (2021: Nil).

### 資產質押

於二零二二年十二月三十一日,本集團持有人民幣608,076,000元之銀行存款(二零二一年:人民幣643,933,000元)及人民幣3,384,607,000元(二零二一年:人民幣2,870,283,000元)之附追索權之已貼現應收票據均已抵押予銀行及廣西汽車,主要作為本集團獲提供若干銀行及票據貼現融資之擔保。

### 匯率波動風險

於二零二二年十二月三十一日,本集團持有等值共計人民幣185,516,000元(二零二一年:人民幣466,786,000元)之美元銀行借貸及等值共計人民幣3,530,000元(二零二一年:人民幣10,000元)之美元銀行存款。本集團已訂立適當之遠期合約以對沖美元銀行貸款30,000,000美元(相當於人民幣193,080,000元)之貨幣風險。與本集團以人民幣計值之資產、負債及主要交易之相對規模相比,本集團認為所承受匯率及貨幣波動風險減屬合理,並會監管本集團之外匯風險,以及根據現行市況釐定適當策略。

### 承擔

於二零二二年十二月三十一日,本集團就收購物業、廠房及設備有已訂約但未在財務報表撥備之未償還承擔人民幣222,832,000元(二零二一年:人民幣275,439,000元)。

### 或然負債

於二零二二年十二月三十一日,本集團並無 任何或有負債(二零二一年:無)。





- 1 MR. MI JIANGUO
- 2 MR. WANG YUBEN
- 3 MR. YANG JIANYONG
- 4 MR. YUAN ZHIJUN
- 5 MR. YE XIANG
- 6 MR. WEI MINGFENG
- 7 MR. LI ZHENG

米建國先生

王雨本先生

楊劍勇先生

袁智軍先生

葉翔先生

韋明鳳先生

李正先生



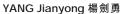
#### YUAN Zhijun

Mr. Yuan Zhijun, aged 56, Chairman of the Board and the Nomination Committee, a member of the ESG Committee, was appointed as Executive Director on 4 November 2016. Mr. Yuan graduated from the Huazhong University of Science and Technology with a master degree in business administration in 2003 and is a professor level senior engineer. Mr. Yuan holds directorships of a number of subsidiaries and member companies of the Group. He is currently a director and the chief executive of our principal subsidiary, Liuzhou Wuling Motors Industrial Company Limited\* (柳州五菱汽車工業有限公司) ("Wuling Industrial"), a jointventure enterprise owned by the Company and Guangxi Automobile Holdings Limited\* (廣西汽車集團有限公司) ("Guangxi **Automobile**") — the ultimate holding company of the Company. Mr. Yuan is also currently the vice chairman of the board of directors and chief executive of Guangxi Automobile. He is also a director of Wuling (Hong Kong) Holdings Limited and Wuling Motors (Hong Kong) Company Limited respectively, the immediate holding company and the intermediate holding company of the Company. Since his joining to the group of Guangxi Automobile in 1987, Mr. Yuan has held various positions within the group of Guangxi Automobile and has over 30 years' of extensive experience in the production, product design and development, human resources and corporate management of the automobile industry. Mr. Yuan has also served in a number of senior positions of SAIC-GM-Wuling Automobile Co. Limited ("SGMW") since February 2003. He is currently a director of SGMW, which is a joint venture formed among Shanghai Automobile Industry (Group) Company Limited, GM (China) Investment Company Limited and Guangxi Automobile and is currently a major customer of the Group's businesses in vehicles' power supply systems and automotive components.

#### 袁智軍

袁智軍先生,56歲,董事會主席及提名委員會主席、 環境、社會及管治委員會成員,於二零一六年十一 月四日獲委任為執行董事。袁先生二零零三年於華 中科技大學畢業並獲工商管理碩士學位,職稱教授 級高級工程師。袁先生於本集團旗下若干附屬公司 及成員公司擔任董事職務,現為本公司之主要附屬 公司—柳州五菱汽車工業有限公司(「五菱工業」, 由本公司及本公司之最終控股公司 廣西汽車集 團有限公司(「廣西汽車」)合資擁有之企業之董事 及總經理。袁先生現並為廣西汽車之副董事長及總 裁。袁先生現亦為本公司直接控股公司五菱(香港) 控股有限公司及中間控股公司五菱汽車(香港)有 限公司之董事。袁先生於一九八七年加入廣西汽車 集團,彼於廣西汽車集團曾任職多個不同職位,於 汽車工業之生產管理、產品開發與設計、人力資源 管理及集團營運方面擁有超逾30年之豐富經驗。袁 先生並於二零零三年二月起,於上汽通用五菱汽車 股份有限公司(「上汽通用五菱」)擔任若干高級管 理層職位,現為該公司之董事。上汽通用五菱為上 海汽車集團股份有限公司、通用汽車(中國)投資有 限公司與廣西汽車組建之合資公司,現為本集團之 汽車動力系統及汽車零部件業務之重要客戶。





Mr. Yang, aged 55, was appointed as Executive Director on 4 November 2016. Mr. Yang holds directorships of a number of subsidiaries and member companies of the Group. Mr. Yang graduated with an accounting degree from the Faculty of Accounting in the Central South University in China and also holds a master degree in Accountancy from The Chinese University of Hong Kong. Mr. Yang is currently a director of Wuling Industrial. Mr. Yang is also an external director and chief accountant of Guangxi Automobile in charge of the finance department. He is also a director of Wuling (Hong Kong) Holdings Limited and Wuling Motors (Hong Kong) Company Limited, respectively the immediate holding company and the intermediate holding company of the Company. Mr. Yang joined the group of Guangxi Automobile in 1989 and has over 30 years' of extensive experience in the finance, accounting, legal and corporate financial system institutionalization aspects of the automobile industry. Mr. Yang also served in the senior position of the finance department of SGMW from December 2003 to April 2009, and has been the supervisor of SGMW since July 2016.

楊先生,55歲,於二零一六年十一月四日獲委任為執行董事。楊先生現於本集團旗下若干附屬公司及成員公司擔任董事職務。楊先生畢業於中國中南大學會計學專業,並持有香港中文大學會計學碩士學位。楊先生現為五菱工業董事。楊先生亦為廣西汽車之外部董事及總會計師,主管財務工作。彼現亦為本公司直接控股公司五菱(香港)控股有限公司及中間控股公司五菱汽車(香港)有限公司之董事。楊先生於一九八九年加入廣西汽車集團,於汽車工業之財務、會計、法律及公司財務系統制度化建設等方面擁有超逾30年之豐富經驗。楊先生並曾於二零零三年十二月至二零零九年四月期間,於上汽通用五菱財務部擔任高級管理層職位,並自二零一六年七月起擔任上汽通用五菱之監事。



### WEI Mingfeng 韋明鳳

Mr. Wei, aged 48, was appointed as Executive Director on 24 March 2021. Mr. Wei is currently a deputy general manager of Wuling Industrial, our principal subsidiary, supervising the purchasing center. Mr. Wei is also currently a director of certain subsidiaries and associated companies of the Group, which include Liuzhou Wuling Liuji Motors Company Limited (柳州五菱柳機動力有限公司) ("Wuling Liuji"), Faurecia (Liuzhou) Automotive Seating Sales Co., Limited\* (佛吉亞(柳州)汽車座椅銷售有限公司) both of them subsidiaries of the Group, Mr. Wei is also a director of Guangxi Weixiang Machinery Company Limited\* (廣西威翔機械有限公司) and the chairman of the board of directors of Faurecia (Liuzhou) Emission Control Technologies Co., Limited\* (佛吉亞(柳州)排氣控制技術有 限公司), both of them associated companies of the Group. Besides, Mr. Wei is currently the vice chief executive of Guangxi Automobile, the ultimate holding company of the Company. Mr. Wei graduated from Tianjin University majoring in Chemical Mechanical Engineering and holds a master degree in business administration of Huazhong University of Science and Technology and holds the profession as a senior engineer. Mr. Wei joined the group of Guangxi Automobile in 1996 and has over 25 years' of extensive experience in business operations, production management, quality control, purchasing and supply chain management of the automotive components industry.

韋先生,48歲,於二零二一年三月二十四日獲委任為執行董事。韋先生現任本公司主要附屬公司五菱工業之副總經理,主管採購中心。韋先生目前亦於本集團若干附屬公司及聯營公司擔任董事,包括柳州五菱柳機動力有限公司(「五菱柳機」)、佛吉亞(柳州)汽車座椅銷售有限公司(兩家均司之董數及附屬公司)。韋先生亦為廣西威翔機械有限公司之董事長(兩家公司為本集團之聯營公司)。此外,韋先生現為本公司最終控股公司廣西汽車之副總裁。韋先生畢業於天津大學化工設備與機械專業,並持有華中科技大學工商管理碩士學位,職稱為高級工程師。韋先生於一九九六年加入廣西汽車集團,在汽車零部件行業之企業運營、生產管理、品質控制、採購及供應鏈管理等方面擁有逾25年之豐富經驗。





Mr. Li, aged 79, was appointed as Non-executive Director on 24 August 2022. Mr. Li graduated from South China Normal University in 1967 majoring in Physics. He worked in various organisations relating to the field of medical technology, including well-known university research centre, national medical engineering technology research centre, focusing on promoting the improvement of medical technology in the PRC. Besides, he also worked in the science and technology development organisations, trust funds and investment organisations. Mr. Li has over 50 years' of extensive experience in physics, biomedical engineering and international finance. Mr. Li is the brother of the late Mr. Lee Shing, who was the former vice-chairman of the Board, the former chief executive officer and a former executive Director of the Company and the beneficial owner of Dragon Hill Development Limited, a substantial shareholder of the Company. Mr. Li is currently a member of each of the Nomination Committee, Audit Committee, Remuneration Committee and ESG Committee of the Company.

李先生,79歲,於二零二二年八月二十四日獲委任為非執行董事。李先生於一九六七年畢業於華南師範大學物理學系。彼曾於醫療技術業界之多間機構任職,包括著名大學研究室、國家醫療工程技術研究中心,專注於促進中國醫療技術進步之工作。此外,彼亦曾於科技發展機構、信託基金、投資機構等任職。李先生於物理、生物醫學工程、國際金融方面具有超過50年之豐富經驗。李先生為董事會前副主席、本公司前行政總裁及前執行董事,及本公司主要股東俊山發展有限公司之實益擁有人,已故李誠先生的兄長。李先生目前為提名委員會、審核委員會、薪酬委員會及環境、社會及管治委員會成員。



#### YE Xiang 葉翔

Mr. Ye, aged 59, was appointed as Independent Non-executive Director on 10 October 2008. Mr. Ye is the founder and managing director of Vision Gain Capital Limited ("Vision Gain"), a company engages in the fund management and investment advisory business. Mr. Ye is a chartered financial analyst and holds a doctorate degree in finance. He has more than 20 years' of experience in the monetary and finance industry and has extensive exposures in the banking and regulatory aspects. Prior to his founding of Vision Gain, Mr. Ye was the director of China Affairs of the Securities and Futures Commission of Hong Kong. Mr. Ye is currently the chairman of the Audit Committee and the ESG Committee, and a member of the Nomination Committee and the Remuneration Committee.

葉先生,59歲,於二零零八年十月十日獲委任為獨立非執行董事。葉先生現為匯信資本有限公司(「**匯信資本**」)之創辦人及董事總經理,匯信資本從事基金管理及投資諮詢業務。葉先生為特許財務分析師並持有財務博士學位。彼於金融及財經行業擁有逾20年工作經驗,於銀行及規管方面具有豐富之經驗。創辦匯信資本前,葉先生曾為香港證券及期貨事務監察委員會中國事務總監。葉先生現為審核委員會及環境、社會及管治委員會主席,並為提名委員會及薪酬委員會成員。



#### WANG Yuben 王雨本

Mr. Wang, aged 67, was appointed as an Independent Non-executive Director on 20 March 2015. Mr. Wang obtained a doctorate degree in economic law from the school of law of the Renmin University of China. He is currently an arbitrator of Beijing Arbitration Commission. Mr. Wang has more than 38 years of teaching experiences in a number of universities in the PRC. He is also at present a professor in the Capital University of Economics & Business. Mr. Wang is currently a member of each of the Nomination Committee, the Remuneration Committee and the Audit Committee.

王先生,67歲,於二零一五年三月二十日獲委任為獨立非執行董事。王先生為中國人民大學法學院經濟法博士,現任北京市仲裁委員會仲裁員。王先生於中國多間大學累積超過38年教學經驗,現時亦擔任首都經濟貿易大學教授。王先生現為提名委員會、薪酬委員會及審核委員會。



#### MI Jianguo 米建國

Mr. Mi, aged 72, was appointed as an Independent Non-executive Director on 1 September 2017. Mr. Mi is a Ph.D. in Economics, has engaged in the fields of education and research in the PRC for more than 30 years. Mr. Mi served as a teacher at the Hebei University (河北大學) from August 1982 to December 1990. From December 1990 to February 2012, he served in the Development Research Center of the State Council in the PRC (國務院發展研究中心) as researcher, deputy minister and minister and supervisor of the information center of the Marco Research Department. He was also a doctoral tutor and a specialist of Government Allowance of the State Council. He was also the chairman of the board of the State Research Information Technology Co., Ltd (國研信息科技有限公司), the president of magazine "Economic Participation" (經濟要 參雜誌社) and a supervisor and an academic committee member of China Development Research Foundation. Mr. Mi was also awarded with qualified certificate of Senior Management of Insurance institutions from The China Insurance Regulatory Commission. Mr. Mi is currently the chairman of the Remuneration Committee and a member of the Nomination Committee and the Audit Committee

米先生,72歲,於二零一七年九月一日獲委任為獨立非執行董事。米先生為經濟學博士,在中國從事教學及研究工作超過三十年。米先生於一九八二年八月至一九九零年十二月在河北大學任職教師。於一九九零年十二月至二零一二年二月,彼於國務院發展研究中心擔任宏觀研究部研究員、副部長、部長及信息中心主任等職務。彼亦為博士生導師、享受國務院政府津貼專家。彼亦曾為國研信息科技有限公司董事長、經濟要參雜誌社社長及中國發展研究基金會監事與學術委員等。米先生亦獲得中國保險監督管理委員會頒發的保險機構高管任職資格證書。米先生目前為薪酬委員會主席及提名委員會、審核委員會成員。

### SENIOR MANAGEMENT

### Mr. WEI Hongwen

Mr. Wei, aged 60, served as Executive Director from 10 September 2007 to 4 November 2016 and as the Chairman of the Board and a member of the Nomination Committee (redesignated as chairman from 20 March 2015) from 31 October 2014 to 4 November 2016. Mr. Wei is currently the secretary of the party committee, chairman of the board of directors and legal representative of Guangxi Automobile, the ultimate holding company of the Company. Mr. Wei is also the secretary of the party committee, chairman of the board of director and legal representative of Wuling Industrial, a principal subsidiary of the Company. Mr. Wei obtained a master degree in economics from Sun Yat-Sen University in 1995 and is a professor level senior engineer. Mr. Wei has more than 30 years' of extensive experience in the automobile manufacturing industry. Mr. Wei is also the vice chairman of SGMW.

#### Mr. SONG Wei

Mr. Song, aged 37, was appointed as the chief executive officer of the Company on 29 March 2023 and is also currently manager of Wuling Motors (Hong Kong) Company Limited, the intermediate holding company of the Company. Mr. Song holds an undergraduate degree in Thermal energy and Power engineering (automotive). Mr. Song is currently studying EMBA at Huazhong University of Science and Technology. He has been engaged in the group of Guangxi Automobile since 2010. Prior to his present position, Mr. Song was the executive vice president of the Company from August 2019 to March 2023. He also worked as a new product R&D engineer in Wuling Liuji, and served in general office of the Guangxi Automobile Group and its board of directors assisting the secretary of the board of directors in performing various duties covering general administration, corporate governance, modern enterprise construction and other related aspects. In addition, he served as the general manager of Beijing Lingyun Technology Co., Ltd, a subsidiary of Guangxi Automobile.

### 高級管理人員

#### 韋宏文先生

#### 宋偉先生

### Mr. LAI Shi Hong, Edward

Mr. Lai, aged 58, currently Chief Financial Officer and Company Secretary of the Company, is responsible for overseeing our finance, accounting and company secretarial functions. He is also a director of Wuling Industrial, our principal subsidiary. Mr. Lai has more than 30 years' of experience in finance, accounting and business management. Mr. Lai graduated from the University of Hong Kong and the Hong Kong Baptist University and holds a Bachelor of Arts degree and a Master of Science degree in Corporate Governance and Directorship respectively. He is currently a fellow member of the Hong Kong Institute of Certified Public Accountants, the Institute of Chartered Accountants in England and Wales and the Association of Chartered Certified Accountants.

#### Mr. WEN Daizhi

Mr. Wen, aged 59, is currently a director of the board, deputy general manager and the chief engineer of Wuling Industrial, our principal subsidiary. He is also the chairman of the board of directors of Wuling Liuji, a subsidiary of Wuling Industrial and the vice president and chief engineer of Guangxi Automobile, the ultimate holding company of the Company. Mr. Wen graduated from the Engineering Thermophysics Department of Tianjin University majoring in internal combustion engine and possessed a postgraduate qualification in Power Machinery and Engineering of Guangxi University. He is a professor level senior engineer. Mr. Wen has over 30 years' of extensive experience in the technology and quality aspects of automotive engines and components.

### 黎士康先生

黎先生,58歲,現任本公司財務總監及公司秘書,負責管理公司的財務、會計及公司秘書之職務。彼亦為主要附屬公司五菱工業之董事。黎先生在財務、會計及公司管理方面擁有逾30年經驗。黎先生畢業於香港大學及香港浸會大學,並分別持有文學士及公司管治及香事學理學碩士學位。彼現為香港會計師公會、英格蘭及威爾斯特許會計師公會及英國特許公認會計師公會資深會員。

#### 文代志先生

文先生,59歲,現任主要附屬公司五菱工業之董事、副總經理兼總工程師。彼亦為五菱工業一家附屬公司五菱柳機之董事長、本公司最終控股公司廣西汽車之副總裁及總工程師。文先生於天津大學工程熱物理系內燃機專業畢業,廣西大學動力機械及工程研究生,職稱為教授級高級工程師。文先生在汽車發動機、零部件之技術、品質等方面擁有逾30年之豐富經驗。

#### Mr. WANG Xu

Mr. Wang, aged 53, is currently the deputy secretary of the party committee, chairman of the labour union and the supervisor of Wuling Industrial, our principal subsidiary He is also currently the staff-nominated director, deputy party secretary and chairman of the labour union of Guangxi Automobile, the ultimate holding company of the Company. Mr. Wang graduated from Hubei University of Technology in mechanical and electrical engineering. He also holds a master degree in engineering from Wuhan University of Technology. His profession is senior engineer. Mr. Wang has been engaged in the automobile industry in China since his joining to Guangxi Automobile in 1994. Mr. Wang has over 30 years' of extensive experience in the production management and human resources management of the automobile industry.

### Mr. CHEN Xiaofeng

Mr. Chen, aged 48, is currently the deputy general manager of Wuling Industrial, our principal subsidiary. Mr. Chen is also the deputy vice president of Guangxi Automobile, the ultimate holding company of the Company. Mr. Chen graduated from Metal Pressure Technician of Chongqing University. He obtained a master degree in Public Administration from Wuhan University of Science and Technology, his profession is senior engineer. Mr. Chen has been engaged in the automobile industry in China since his joining to Guangxi Automobile Group in 1997. He has over 20 years' of extensive experience in the production operation, sales, purchasing and supply chain management of the car assembly and automotive components industry.

### 汪旭先生

汪先生,53歲,現任本公司之主要附屬公司五菱工業之黨委副書記、工會主席及監事。彼同時擔任本公司最終控股公司廣西汽車之職工董事、黨委副書記及工會主席。汪先生畢業於湖北工學院機電工程專業,並持有武漢理工大學之工程碩士學位,職稱為高級工程師。汪先生自一九九四年起加入廣西汽車,並一直從事於中國汽車製造業。汪先生在汽車行業之生產管理、人力資源管理等方面擁有逾30年之豐富經驗。

#### 陳曉峰先生

陳先生,48歲,現任主要附屬公司五菱工業之常務副總經理,彼亦為本公司最終控股公司廣西汽車之副總裁。陳先生畢業於重慶大學金屬壓力技術專業,並且持有武漢理工大學公共管理碩士學位,職稱為高級工程師。陳先生自一九九七年起加入廣西汽車集團,並一直投身中國汽車製造業。彼在汽車整車及零部件行業之生產運行、銷售、採購及供應鏈管理方面擁有逾20年之豐富經驗。

#### Mr. LI Weimin

Mr. Li, aged 59, is currently the deputy general manager, responsible for the supervision of the operation department and the information department of Wuling Industrial, our principal subsidiary. Besides, Mr. Li is also currently the vice chairman of the board of directors of Guangxi Weixiang Machinery Company Limited\* (廣西威 翔機械有限公司), a joint venture of Wuling Industrial, he is also the chairman of the board of directors of Hong Kong Zhuoyuan Investment Limited and Hong Kong Zhuo Qiang Investment Limited, both of them subsidiaries of Wuling Industrial. Mr. Li graduated from Nanchang Hangkong University majoring in forging processes and holds a Master of Business Administration degree of Asia International Open University (Macao). His profession is senior engineer. Mr. Li has over 30 years' of extensive experience in the production management and quality control of the automotive components industry.

### 李薇旻先生

李先生,59歲,現任主要附屬公司五菱工業之副總經理,分管運營部及信息部。李先生現亦為五菱工業之合資公司廣西威翔機械有限公司董事長,亦為香港卓遠投資有限公司董事長,該兩國公司。李先生於南昌五菱工業之附屬公司。李先生於南昌和安銀造工藝專業畢業並為澳門城商管理,職稱為高級工程師。李先生在汽車零部件行業之生產管理及品質監控方面擁有逾30年之豐富經驗。

### Mr. LIU Yourong

Mr. Liu, aged 51, is currently the deputy general manager and chief financial officer of Wuling Industrial, our principal subsidiary. Mr. Liu graduated from China University of Mining majoring in Accounting and holds a master degree in business administration of Huazhong University of Science and Technology. His profession is senior accountant. Mr Liu has over 20 years' of extensive experience in cost management and institutionalization of the financial system.

#### 劉友榮先生

劉先生,51歲,現任主要附屬公司五菱工業之副總經理,劉先生畢業於中國礦業大學會計專業,並持有華中科技大學工商管理碩士學位,職稱為高級會計師。劉先生在成本管理、財務系統制度化建設等方面擁有逾20年之豐富經驗。

### Mr. ZHAN Qiangmin

Mr. Zhan, aged 52, is currently the deputy general manager of Wuling Industrial, our principal subsidiary. Mr. Zhan graduated from Department of Mechanical Manufacturing and Technology of Guangxi University, and holds a master degree in business administration of Huazhong University of Science and Technology. His profession is senior engineer. Mr. Zhan has over 20 years' of extensive experience in the production management, quality control and efficiency of the automotive components industry.

### 詹強民先生

詹先生,52歲,現任主要附屬公司五菱工業之副總經理。詹先生畢業於廣西大學機械製造及工藝專業,並持有華中科技大學工商管理碩士學位,職稱為高級工程師。詹先生在汽車零部件行業之生產管理、品質監控及效率提升等方面擁有逾20年之豐富經驗。

### Mr. LUO liguo

Mr Luo, aged 48, is currently the deputy general manager of Wuling Industrial, our principal subsidiary and the general manager of Wuling Liuji, a subsidiary of Wuling Industrial. Mr Luo graduated from Department of welding process and equipment major of Wuhan University of Technology. His profession is economist. Mr Luo has over 20 years of extensive experience in production management, purchasing and logistic of vehicle components industry.

### Ms. QIN Jiaoling

Ms. Qin, aged 47, is currently the chief financial officer, general counsel and an assistant to general manager of Wuling Industrial, our principal subsidiary. Ms Qin graduated from Guangxi University and holds a master degree in Business Administration, her profession is senior accountant. Ms. Qin has over 20 years' of extensive experience in cost management, financial management and institutionalization of the financial system.

### Mr. XIE Haihong

Mr. Xie, aged 45, is currently the deputy general manager of Wuling Industrial, our principal subsidiary. Mr. Xie graduated from Chongqing University in pressure processing. His profession is economist. Mr. Xie has over 20 years' of extensive experience in the production and operation, quality improvement of the automotive components industry.

### 羅利國先生

羅先生,48歲,現任主要附屬公司五菱工業之副總經理及五菱工業一家附屬公司五菱柳機之總經理。羅先生畢業於武漢理工大學焊接工藝及設備專業,職稱為經濟師。羅先生在汽車零部件行業之生產管理、採購、物流等方面擁有逾20年之豐富經驗。

#### 覃姣玲女士

覃女士,47歲,現任主要附屬公司五菱工業之財務負責人、總法律顧問兼總經理助理。覃女士畢業於廣西大學,獲工商管理碩士學位,職稱為正高級會計師。覃女士在成本管理、財務管理、財務系統制度化建設等方面擁有逾20年之豐富經驗。

### 謝海鴻先生

謝先生,45歲,現任主要附屬公司五菱工業之 副總經理。謝先生畢業於重慶大學壓力加工 專業,職稱為經濟師。謝先生在汽車零部件行 業之生產運行、品質改進方面擁有逾20年之 豐富經驗。

The board of directors ("Board") of the Company is pleased to present this corporate governance report in the Company's annual report for the year ended 31 December 2022.

本公司董事會(「**董事會**」)欣然呈報此企業管治報告,該報告載於本公司截至二零二二年十二月三十一日止年度之年報內。

#### INTRODUCTION

# The Company recognizes the importance of good corporate governance to the Company's healthy growth and has devoted considerable efforts identifying, formulating and monitoring corporate governance practices appropriate to the Company's needs.

The corporate governance code ("CG Code") contained in Appendix 14 of the Rules Governing the Listing of Securities ("Listing Rules") on The Stock Exchange of Hong Kong Limited ("Stock Exchange") sets out the principles of good corporate governance ("Principles") and two levels of corporate governance practices:

- a) code provisions ("Code Provisions") which listed issuers are expected to comply with and to give considered reasons for any deviation; and
- recommended best practices ("Recommended Best Practices") for guidance only, which listed issuers are encouraged to comply with or give considered reasons for deviation.

The Company has currently applied the Principles and reviewed regularly its corporate governance practices to ensure compliance with the CG Code. During the financial year ended 31 December 2022, save as the matters relating to the chairman of the Board and the chief executive officer of the Company as more fully disclosed below, the Company confirmed that it has fully complied with all the Code Provisions and certain Recommended Best Practices as set out in the CG Code and Corporate Governance Report contained in Appendix 14 of the Listing Rules.

### 緒言

本公司相信良好之企業管治乃本公司穩健發展之基石,故致力確立、制定及監察切合本公司需要之企業管治常規。

香港聯合交易所有限公司(「**聯交所**」)證券上市規則(「**上市規則**」)附錄14所載企業管治守則(「**企業管治守則**」)載有良好企業管治原則(「**原則**」),以及兩個企業管治常規層面:

- a) 上市發行人須遵守守則條文(「**守則條** 文」),及就任何偏離情況提供解釋;及
- b) 鼓勵上市發行人遵守最佳常規建議(「最 **佳常規建議**」),僅屬指引,或就任何偏 離情況提供解釋。

本公司現已應用原則及定期檢討其企業管治常規,以確保符合企業管治守則。截至二零二二年十二月三十一日止財政年度,除有關本公司董事會主席及行政總裁之事宜(於下文充分披露)外,本公司確認其已全面遵守上市規則附錄14之企業管治守則及企業管治報告所載守則條文及若干最佳常規建議。

### CORPORATE MISSION AND CULTURE OF WULING

### 五菱的企業宗旨及文化

Being a long and established enterprise in the automobile industry in China, the Group continues to grasp the increasing opportunities arising from "electrification, intelligence, networking and sharing" in the automobile industry through innovation-driven development, actively launch new businesses, step up efforts on key projects, strictly take actions to ensure production safety in pursuit of a balanced and sustainable growth for the Group and the shareholders of the Company (the "Shareholders").

身為中國汽車行業歷史悠久、業務成熟的企業,本集團以汽車「新四化」,即電動化、智能化、網聯化及共享化之發展為契機,堅持創新驅動,積極佈局新業務,加強重點項目建設,嚴格落實安全生產,力求實現本集團與本公司股東(「**股東**」)穩定、可持續增長。

When implementing its business strategies and policies, the Group is committed to the new development philosophy, continuously raised development awareness, and followed the general principle of "seeking progress while maintaining stability, obtaining certain results while making progress and promoting high-quality development", in a bid to achieve the annual operation targets.

實施其業務策略及政策時,本集團堅持貫徹新發展理念,不斷強化發展意識,堅持「穩中求進、進中有為,推動企業高質量發展」的總基調,努力完成全年經營目標。

With our established corporate culture of perseverance for Wuling Group, from top to bottom, the Group adhere to our corporate spirit of Hard-Working and Self-Reliance and strive to provide quality goods to every customer through our united, efficient and harmonious team efforts.

本集團延續傳承五菱集團堅毅的企業文化, 從上到下一直堅持艱苦創業、自強不息的企 業精神,藉著團結一心、高效益及和諧的奮鬥 力量,為每一位客戶提供優質產品。

The objectives and values of our corporate culture are summarized below:

企業文化宗旨及價值觀概述如下:

Corporate Spirit — Hard-Working and Self-Reliance

企業精神 — 艱苦創業、自強不息

Corporate Mission — Cultivating Excellent Staff; Manufacturing Customers' Favourite Vehicles; and Building a Responsible and Sustainable Enterprise 企業宗旨 一 造人、造車、造企業

Core Values — Wuling Development Foremost; Pursue Learning and Innovation; Customers First; People-Oriented; and Teamwork

核心價值觀 — 以五菱發展為重;繼承學習創新;客戶至上;以人為本;及團隊合作

Behavioural Guidance — Teamwork, High Efficiency, and Harmony Responsible, Pursue Team Success, Quick Reaction and Continual Improvement for Creating Value for Customers

行為準則 — 團結、高效、和諧敢負責,不推 諉,做好本職的事,追求團隊成功,快速響應, 持續改進,為客戶創造價值

### **CORPORATE GOVERNANCE**

The Board is responsible for performing the corporate governance duties. During the year ended 31 December 2022, the Board, inter alia,

- reviewed the policy and practices on corporate governance and make recommendations to the Board:
- 2. assessed training and continuous professional development to Directors and the Management;
- reviewed and monitored the Company's policies and practices in compliance with legal and regulatory requirements;
- monitored the compliance with the Company's own code of conduct regarding director's dealings in the Company's securities (the "Own Code") on term no less exacting than the Model Code (defined below) under the Listing Rules;
- reviewed the compliance with the code provision of the CG Code and this corporate government report;
   and
- 6. co-ordinated with the Environmental, Social and Governance Committee ("ESG Committee") to ensure an effective implication of appropriate policies and measures of the environmental, social and governance ("ESG") issues of the Group.

#### THE BOARD

#### Responsibilities

The Company fully acknowledges the important role of its Board in providing effective leadership and direction to its business, and ensuring transparency and accountability of its operations.

The overall management of the Company's business is currently vested in the Board, which assumes the responsibility for leadership and control of the Company and is collectively responsible for promoting the success of the Company by directing and supervising its affairs. All directors of the Company (the "Director(s)") should take decisions objectively in the best interests of the Company and the Shareholders as a whole.

### 企業管治

於截至二零二二年十二月三十一日止年度,董事會負責履行企業管治職責,當中包括:

- 1. 檢討企業管治政策及常規並向董事會作 出推薦建議;
- 2. 評估董事及管理層培訓及持續專業發展;
- 3. 審視及監察本公司遵從法例及監管規定 的政策與慣例;
- 4. 監察就本公司有關董事買賣本公司證券 之本公司行為守則(「公司守則」)(其 條款不遜於上市規則項下標準守則(定 義見下文))之合規情況;
- 5. 審視企業管治守則守則條文之合規情況 及本企業管治報告;及
- 6. 協調環境、社會及管治委員會(「ESG 委員會」)的工作,確保有效落實本集團環境、社會及管治(「ESG」)議題的適當正常及措施。

### 董事會

#### 責任

本公司完全知悉董事會在有效領導及掌舵本公司業務與確保本公司之運作具透明度及問責性方面擔當重要角色。

董事會一直獲授權管理本公司之整體業務, 負責領導及監控本公司,以及集體負責指導 及監督本公司業務,帶領本公司邁向成功。本 公司全體董事(「董事」)須就本公司及股東整 體最佳利益客觀地作出決策。

The Board takes responsibility for all major decisions of the Group including the approval of all policy matters, the Group's business, strategies directions and financial performance, setting the Company's value and standards; formulating strategies; overseeing corporate governance; monitoring performance and other significant financial and operational decisions of the Group.

董事會負責本集團一切主要決策,包括批准 所有政策事宜、本集團業務、策略方針及財務 表現、制定本公司價值及標準;制定策略;監 察企業管治;監督表現以及本集團的其他重 大財務及營運決策。

The Company has arranged appropriate liability insurance coverage for all Directors, including company securities, employment practices, regulatory crisis event, investigation, litigation, tax liabilities and public relation, etc, which is reviewed by the Board on a regular basis.

本公司已為全體董事安排適當責任保險(包括公司證券、僱用事項、監管危機事件、審查、訴訟、稅務負債及公共關係等方面),並由董事會定期檢討。

All Directors currently have full and timely access to all relevant information of the Company, with a view to ensure that Board procedures and all applicable rules and regulations in Bermuda and Hong Kong are followed.

全體董事已一直適時獲得一切本公司全面相關資料,確保已遵守董事會程序以及百慕達及香港之所有適用規則及規例。

The Company has also established relevant mechanisms to ensure independent views and input are available to the Board. The Company has adopted related procedures which allows the Directors to seek, at the Group's expense, independent professional advice reasonably necessary for discharging their duties as Directors. The Company Secretary will make necessary arrangements when the Directors wish to seek such independent professional advice. The implementation and effectiveness of these mechanisms has been reviewed by the Board on an annual basis.

同時,本公司已設立相關機制,確保董事會能獲得獨立觀點及意見。本公司已採納相關程序,允許董事在合理必要範圍內尋求獨立專業意見,以履行董事職責,費用由本集團承擔。如董事希望尋求相關獨立專業意見,公司秘書將作出必要安排。該等機制的實施情況及成效由董事會每年檢討。

The day-to-day management, administration and operation of the Group are normally delegated to the senior management of the Group (the "Management") and the delegated functions and work tasks have been formalized and regularized respectively and periodically reviewed by the Board and the Management. Approval has to be obtained from the Board prior to any significant transactions, related parties transactions, arrangements and/or contracts entered into by the Management.

一般而言,本集團高級管理人員(「**管理人員**」) 獲授權處理本集團之日常事務、行政及營運 工作,而董事會及管理人員已分別制定及規 範並定期檢討有關工作之職能及工作模式。 管理人員在訂立任何重大交易、關聯方交易、 安排及/或合約前,須取得董事會批准。

The Board has the full support of the Management to discharge its responsibilities and duties as required by the applicable rules and regulation in Bermuda and Hong Kong.

董事會獲管理人員全力支持,以根據百慕達 及香港之適用法律法規之規定履行其於本公 司之責任及職責。

### Composition

The nomination committee of the Company (the "Nomination Committee" or "NC") ensures the composition of the Board a balance of skills, experiences, knowledges, qualifications and diversity of perspective appropriate to the requirements of the business and development of the Company. Following the passing away of Mr. Lee Shing (former Vice-chairman of the Board) on 23 January 2022 and the appointment of Mr. Li Zheng as a non-executive Director on 24 August 2022, the current composition of the Board comprises three executive Directors, one nonexecutive Director and three independent non-executive Directors who can effectively exercise independent judgment to the policies, strategies, business and development of the Company. The Board will continue to make appropriate proposals in relation to its composition in due course to ensure a balanced composition and strong independent element, as well as to facilitate an appropriate board diversity policy, which will be subject to review and discussion by the Board and the Nomination Committee. Timely announcements with the background and details and of the proposed new appointments will be made by the Company as and when appropriate in accordance with the Listing Rules. The Directors during the year and up to the date of this report are:

### **Current Executive Directors**

Mr. Yuan Zhijun (Chairman)

Mr. Yang Jianyong Mr. Wei Mingfeng

### **Current Non-Executive Director**

Mr. Li Zheng

(appointed on 24 August 2022)

### **Current Independent Non-Executive Directors**

Mr. Ye Xiang Mr. Wang Yuben Mr. Mi Jianguo

### **Past Executive Director**

Mr. Lee Shing (Vice-chairman & Chief Executive Officer) (passed away on 23 January 2022)

#### 組成

本公司之提名委員會(「提名委員會」)確保董 事會之組合已取得技能、經驗、知識、資格及 多元化觀點間之平衡,切合本公司業務及發 展所需。自李誠先生(前任董事會副主席)於 二零二二年一月二十三日身故,李正先生於 二零二二年八月二十四日獲委任為非執行董 事後,董事會現時組成包括三名執行董事、一 名非執行董事及三名獨立非執行董事,彼等 對本公司之政策、策略、業務及發展有效實行 獨立判斷。董事會將持續適時就其組成提出 適當建議,確保成員保持平衡和具備強大獨 立因素,以及促進適當董事會多元化政策,此 等事宜將由董事會及提名委員會檢討和討論。 本公司將根據上市規則適時就新委任建議的 背景和詳情作出及時公佈。年內及直至本報 告日期之董事如下:

### 現任執行董事

袁智軍先生(主席) 楊劍勇先生 韋明鳳先生

### 現任非執行董事

李正先生

(於二零二二年八月二十四日獲委任)

### 現任獨立非執行董事

葉翔先生 王雨本先生 米建國先生

### 前執行董事

李誠先生(副主席兼行政總裁) (於二零二二年一月二十三日身故)

Mr. Yuan Zhijun and Mr. Yang Jianyong (who were appointed as executive Directors on 4 November 2016) and Mr. Wei Mingfeng (who was appointed as executive Director on 24 March 2021), were respectively nominated by 廣西汽車集團有限公司 (Guangxi Automobile Holdings Limited\* "Guangxi Automobile"), the ultimate controlling Shareholder. All of them are currently acting as directors and/or senior executives of Guangxi Automobile or its member group.

袁智軍先生及楊劍勇先生(彼等於二零一六年十一月四日獲委任為執行董事)及韋明鳳先生(彼於二零二一年三月二十四日獲委任為執行董事)分別由最終控股股東廣西汽車集團有限公司(「廣西汽車」)提名。該等董事目前均擔任廣西汽車或其成員集團之董事及/或高級行政人員。

Mr. Li Zheng, who was appointed as a non-executive Director on 24 August 2022, is the brother of the late Mr. Lee Shing, the former vice-chairman of the Board, the former chief executive officer and a former executive Director of the Company and the beneficial owner of Dragon Hill Development Limited, a substantial shareholder of the Company.

李正先生於二零二二年八月二十四日獲委任 為非執行董事,彼亦為李誠先生(已故)的胞 兄,而李誠先生(已故)為董事會前副主席、 本公司前行政總裁及前執行董事,以及為本 公司主要股東俊山發展有限公司之實益擁有 人。

Save as abovementioned, the Board members has no financial, business, family or other material/relevant relationships with each other.

除上述者外,董事會各成員之間並無任何財務、業務、家族或其他重大/相關關係。

The Board has a balanced composition and strong independent element. The biographical details of all the current Directors are set out in the section headed "DIRECTORS' AND SENIOR MANAGEMENT'S BIOGRAPHIES" from pages 44 to 53 in this annual report and are available on the Company's website (www.wuling.com.hk), which demonstrate a diversity of skills, expertise, experience and qualifications of the composition of the Board.

董事會之架構均衡兼且獨立性強。現任董事之履歷詳情載於本年報第44至53頁「董事及高級管理人員簡介」一節,並可於本公司網站(www.wuling.com.hk)查閱,當中列載董事會成員各人所擁有的各類專長、專業知識、經驗及資格。

The current composition of the Board is stated in the section headed "CORPORATE INFORMATION" in this annual report. The list of current Directors identifying their roles, functions and titles is also disclosed in this annual report and all corporate communications issued by the Company pursuant to the Listing Rules from time to time. The Company also maintains on its website (www.wuling.com.hk) and on the Stock Exchange's website (www.hkexnews.hk) an updated list of current Directors (by category) identifying their role and function.

現時董事會架構列載於本年報「公司資料」一節。釐定角色、職能及職銜之現任董事名單根據上市規則亦於本年報及本公司所有不時刊發之企業通訊中披露。本公司亦於其網站(www.wuling.com.hk)及聯交所網站(www.hkexnews.hk)按職位類別提供最新董事名單以及彼等角色及職能。

The Company has currently complied with Rules 3.10 and 3.10A of the Listing Rules that (i) the Board includes three independent non-executive Directors; (ii) one of the independent non-executive Directors has appropriate professional qualifications, accounting and related financial management expertise; and (iii) number of independent non-executive Directors represent more than one-third of the Board.

本公司一直遵守上市規則第3.10條及第3.10A條之規定:即(i)董事會內包括三名獨立非執行董事:(ii)其中一名獨立非執行董事具備適當的專業資格、會計及相關的財務管理專長:及(iii)獨立非執行董事佔董事會成員人數超過三分之一。

The Company has received written annual confirmation from each independent non-executive Director of his independence for the year ended 31 December 2022 pursuant to the Rule 3.13 of the Listing Rules, as amended from time to time. The Board and the Nomination Committee has considered and agreed all independent non-executive Directors are independent during the year in accordance with the independence guidelines set out in the Rule 3.13 of the Listing Rules, as amended from time to time.

本公司已接獲各獨立非執行董事有關截至二零二二年十二月三十一日止年度根據上市規則第3.13條(經不時修訂)發出之年度獨立性確認書。董事會及提名委員會已考慮並同意,年內全體獨立非執行董事均符合上市規則第3.13條(經不時修訂)所載獨立地位之指引。

### Appointment, Re-election and Resignation of Directors

NC has been set up by the Board and NC has established formal, considered and transparent policies, procedures and criteria for the appointment, re-election, resignation, re-designation, retirement, rotation and/or removal of the Director(s) in accordance with the Company's bye-laws, the Listing Rules and all applicable laws in Bermuda and Hong Kong.

Pursuant to the Company's bye-laws and/or the Code Provisions of the Listing Rules, at each annual general meeting of the Company not less than one-third of the Directors (including those appointed for a specific term) for the time being shall retire from the Board by rotation provided that each Director shall be subject to retirement by rotation at least once every three years at the conclusion of annual general meeting of the Company after he was last elected or re-elected in the general meeting of the Company (i.e. the term of appointment of all Directors, including the non-executive Directors, is effectively three years) and each Director be appointed to fill a casual vacancy or as an additional Director by the Board is subject to re-election by the Shareholders at the next following annual general meeting of the Company following his appointment.

### 董事委任、重選及辭任

董事會已成立提名委員會,提名委員會已根據本公司之公司細則、上市規則及百慕達及香港之所有適用法例就董事委任、重選、辭任、調任、退休、輪值退任及/或罷免制定若干正式、合適及具透明度之政策、程序與準則。

根據本公司之公司細則及/或上市規則之守則條文,至少三分之一在任董事(包括以特定任期委聘的董事)須於本公司每屆股東週年大會上輪值退任,惟各董事須由彼上次於本公司股東大會當選或重選後至少每三年一次於本公司股東週年大會結束時輪值退任(即全體董事(包括非執行董事)之任期實際上為三年),而獲董事會委任以填補臨時空缺或出任增補位置之各董事均須於彼獲委任後舉行之本公司下一次應屆股東週年大會上獲股東重選連任。

With the deepest condolence, Mr. Lee Shing, former vice-chairman of the Board, chief executive officer and executive Director, passed away on 23 January 2022. Mr. Li Zheng, who is the brother of the late Mr. Lee Shing, was appointed as a non-executive Director on 24 August 2022.

前任董事會副主席、行政總裁兼執行董事李 誠先生於二零二二年一月二十三日辭世,我 們對此深表哀悼。李正先生為李誠先生(已故) 的胞兄,於二零二二年八月二十四日獲委任 為非執行董事。

At the 2022 annual general meeting of the Company held on 16 June 2022 (the "2022 AGM"), Mr. Yang Jianyong, being executive Director, and Mr. Mi Jianguo, being independent non-executive Director, retired from the Board by rotation. Both of them were then re-elected as executive Director and independent non-executive Director respectively by the Shareholders at the 2022 AGM.

於二零二二年六月十六日舉行之本公司二零二二年股東週年大會(「二零二二年股東週年大會」)上,執行董事楊劍勇先生及獨立非執行董事米建國先生輪值退任董事會。彼等均於二零二二年股東週年大會上獲股東分別重選為執行董事及獨立非執行董事。

In accordance with the Appendix 14 of the Listing Rules and the bye-law 99(B) of the Company, Mr. Wei Mingfeng, being executive Director, Mr. Ye Xiang, being independent non-executive Director, will retire from the Board by rotation at the conclusion of annual general meeting of the Company to be held on Friday, 9 June 2023 (the "2023 AGM") and Mr. Wei Mingfeng and Mr. Ye Xiang, being eligible, offer themselves for re-election as Director by respective separate resolutions to be passed by the Shareholders at the 2023 AGM.

根據上市規則附錄14及本公司之公司細則第99(B)條,執行董事韋明鳳先生、獨立非執行董事葉翔先生將於二零二三年六月九日(星期五)舉行之本公司股東週年大會(「二零二三年股東週年大會」)結束時輪值退任董事會,惟韋明鳳先生及葉翔先生均符合資格並願意於二零二三年股東週年大會藉通過各自獨立之決議案由股東重選連任董事。

For independent non-executive Director who has served the Company for more than nine years, his further appointment will be subject to a separate resolution to be approved by the Shareholders at the annual general meeting of the Company and the papers to the Shareholders accompanying the reasons why the Board believes he is still independent and should be re-elected. Mr. Ye Xiang, who was appointed to the Board on 10 October 2008, has served as an independent non-executive Director for more than nine years in his further re-election as Director at the forthcoming 2023 AGM. Mr. Ye Xiang has made a written annual confirmation of independence for the year ended 31 December 2022 pursuant to Rule 3.13 of the Listing Rules, as amended from time to time.

若獨立非執行董事在本公司在任超過九年,彼獲續任須以獨立決議案方式由股東於本本公司股東週年大會上通過,方可作實,向股東發出之文件將載有該決議案及董事會認為彼仍屬獨立人士並應獲重選連任之理由。於即選舉行之二零二三年股東週年大會再次重選選任之葉翔先生(於二零零八年十月十日獲委任加入董事會)擔任獨立非執行董事已超過不年。葉翔先生已根據上市規則第3.13條(經不時修訂)發出截至二零二二年十二月三十一日止年度獨立性確認書。

Besides, it is also considered that Mr. Ye Xiang has not engaged in any executive management of the Group. Alongside with the other independent non-executive Directors, he contributed to ensuring the interests of the Company and all the Shareholders. He made objective decisions and contributed to the Board with his valuable experiences for promoting the best interests of the Company and the Shareholders as a whole, and he demonstrated a firm commitment to his roles. The Nomination Committee and the Board considered that the long service of Mr. Ye Xiang with the Company would not affect his exercise of independent judgements and is satisfied that Mr. Ye Xiang has the required character, integrity, experiences and profound knowledges to continue fulfilling the role of independent non-executive Director effectively. It is also believed that Mr. Ye Xiang's continued tenure would bring considerable stability to the Board. Taking into consideration of the above factors, the Nomination Committee and the Board considered Mr. Ye Xiang to be independent under the Listing Rules despite the fact that he has served the Company for more than 9 years.

Besides, in accordance with the Company's bye-law 91, Mr. Li Zheng, duly appointed as a non-executive Director by the Board with the recommendation from NC to fill the causal vacancy on 24 August 2022, will also retire from the Board as Director at the 2023 AGM, who being eligible, offer himself for re-election as Director by a separate resolution to be passed by the Shareholders at the 2023 AGM.

The Board and the Nomination Committee have reviewed and recommended the re-election of Mr. Wei Mingfeng, Mr. Ye Xiang and Mr. Li Zheng standing for re-election at the 2023 AGM.

Detailed information of Mr. Wei Mingfeng, Mr. Ye Xiang and Mr. Li Zheng standing for re-election at the 2023 AGM will be stated in the Company's circular as per the Listing Rules to be dispatched to Shareholders in due course.

此外,經提名委員會推薦,董事會於二零二二年八月二十四日正式委任李正先生為非執行董事以填補臨時空缺,而根據本公司之公司細則第91條,彼將於二零二三年股東週年大會上退任董事會董事,並符合資格且願意於二零二三年股東週年大會上由股東通過單獨決議案重選為董事。

董事會及提名委員會亦已檢討並建議於二零 二三年股東週年大會上重選候任重選之韋明 鳳先生、葉翔先生及李正先生。

根據上市規則,本公司通函將詳列於二零 二三年股東週年大會候任重選之韋明鳳先生、 葉翔先生及李正先生的資料,並將適時寄發 予股東。

The Company has entered into service contracts with all current non-executive Directors, including Mr. Li Zheng, who was appointed on 24 August 2022 and three independent non-executive Directors namely Messrs. Ye Xiang, Wang Yuben and Mi Jianguo, for a specific term of three years who are also required to retire from the Board by rotation and then re-election by the Shareholders at the annual general meeting of the Company in accordance with the Company's bye-laws and the Appendix 14 of the Listing Rules. Apart from their appointments as non-executive Directors, none of them has any form of service contract with the Company or any of its subsidiaries.

本公司已與全體現任非執行董事(包括李正 先生,彼於二零二二年八月二十四日獲委任) 及三位獨立非執行董事葉翔先生、王雨本先 生及米建國先生訂立服務合約,特定任期為 三年,並須根據本公司之公司細則及上市規 則附錄14於本公司股東週年大會上輪值退任 董事會並其後獲股東重選連任。彼等除獲委 任為非執行董事外,概無與本公司或其任何 附屬公司訂立任何形式之服務合約。

The Nomination Committee is responsible for determining the policy for the nomination of Directors, reviewing the Board composition and diversity of the Board, developing and formulating the relevant procedures, processes and criteria for selection and recommendation of candidates for directorship, monitoring the re-appointment and succession planning of the Directors and assessing the independence of each independent non-executive Director, etc.

提名委員會負責釐定提名董事的政策、檢討董事會成員之組成及董事會成員多元化,並制定選舉及推薦董事候選人之相關程序、過程及標準、監督董事之續任及繼任計劃,以及評估各獨立非執行董事之獨立性等。

The Board has adopted the board diversity policy, which is more fully described in the section headed "Nomination Committee" of this report. The board diversity policy has also posted on the Company's website (www.wuling.com.hk). The Nomination Committee has been delegated by the Board to review and recommend the size, structure, composition and diversification of the Board on an annual basis.

董事會已採納董事會多元化政策,更多詳情於本報告「提名委員會」一節中充分描述。董事會成員多元化政策亦已刊登於本公司網站(www.wuling.com.hk)。董事會已委派提名委員會每年檢討董事會之規模、架構、組成及多元化並就此提供建議。

The Board adopted the policy for nomination of Directors (including the nomination procedures and criteria for selection and recommendation of candidates for directorship) in accordance with the CG Code.

董事會根據企業管治守則採納董事提名政策 (包括提名程序和甄選準則及董事候選人的推 薦)。

### **Training for Directors**

Each newly appointed Director should receive comprehensive, formal and tailored induction on the first occasion of his appointment, so as to ensure that he has appropriate understanding of the group structure, Board procedures, business, management, operations, financial and values of the Company, as well as rules and regulations under the Company's bye-laws, the Securities and Futures Ordinance, the Listing Rules and relevant applicable regulatory requirements in Bermuda and Hong Kong.

An induction programme covering the abovementioned matters was therefore arranged for Mr. Li Zheng, a non-executive Director, when he joined the Board in August 2022, that helped him fully aware of his responsibilities and the obligations in the Company and under the Listing Rules.

During the year ended 31 December 2022, a whole day training course conducted by the company secretary of the Company (the "Company Secretary") which covered the updated Listing Rules and other relevant applicable regulatory and compliance requirements was arranged by the Company which were attended by all Directors and other senior executives of the Group. Besides, chief financial officer of the Company, who is also the Company Secretary, and the Management keeps circulating articles, news and monthly reports, which are related to the Group's financial information, business, economy, market change, development of the Company as well as the change in rules and regulations, if any, to Directors from time to time to update, refresh and strengthen Directors' knowledge and skills. Furthermore, all Directors are also encouraged to attend other relevant training courses at the Company's expense. The Company Secretary is responsible to keep records of training taken by each Director.

### 董事培訓

在首次獲委任時,每名新獲委任之董事應接受全面、正式及特設之入職培訓,以確保其對集團架構、董事會議事程序、本公司業務、管理、運作、財務及價值,以及本公司之公司細則、證券及期貨條例、上市規則及百慕達及香港之相關適用監管規定項下之規則及法規具有適當之了解。

因此,非執行董事李正先生於二零二二年八 月加入董事會時獲安排參與入職指導計劃, 內容涵蓋上述事項,以協助其全面理解其於 本公司及上市規則之職責及責任。

截至二零二二年十二月三十一日止年度,本公司已安排本公司之公司秘書(「公司秘書」)開授整日培訓課程,涵蓋最新上市規則及其他相關適用監管及合規規定,且本集團全體。此外,本公司財務總監(亦為公司秘書)及及規則及報告,該等資料與本集團之財務資料、業務、經濟、市場變化、本公司發展以及規則及規則及規關變動(如有),以更新、補充和別強量事出之知識及技能。此外,本公司鼓勵全體董事出之知識及技能。此外,本公司鼓勵全體董事出之相關培訓課程,費用由本公司承擔。公司秘書負責記錄各董事接受之培訓。

During the year, the record of trainings of the Directors, on 於年內,董事的培訓記錄按姓名載列下表: named basis, is set out in the table below:

### Directors' Attendance Record

### 董事出席記錄

Directors	董事	Attended whole day training course conducted by the Company Secretary which covered updated Listing Rules and other relevant applicable regulatory and compliance requirement 出席由公司秘書開授的整日培訓課程,涵蓋最新上市規則及其他相關適用監管及合規規定	Receiving monthly reports related to the Group's operation performance and development  接收與本集團 經營業績及發展 有關的月度報告	Reading journals, articles, news, materials and updates related to business, economy, market change and change in rules and regulations 閱讀與業務、經濟、市場變化以及法規及規則變動相關的期刊、文章、新聞、材料及最新資料		
Directors	里尹	盖目及日然然足	分别的力及拟口	17.17.1人取机员们		
<b>Executive Directors</b>	執行董事					
Mr. Yuan Zhijun	袁智軍先生	✓	✓	✓		
Mr. Yang Jianyong	楊劍勇先生	✓	✓	✓		
Mr. Wei Mingfeng	韋明鳳先生	✓	✓	✓		
Mr. Lee Shing#	李誠先生#	N/A 不適用	N/A 不適用	N/A不適用		
Non-executive Director	非執行董事					
Mr. Li Zheng*	李正先生*	✓	✓	✓		
Independent Non- executive Directors	獨立非執行董事					
Mr. Ye Xiang	葉翔先生	✓	✓	✓		
Mr. Wang Yuben	王雨本先生	✓	✓	✓		
Mr. Mi Jianguo	米建國先生	✓	✓	✓		
# Passed away on 23 January 2022		#	於二零二二年一月二十三日身故			
* Appointed on 24 August 2022		*	於二零二二年八月二十四日獲委任			

Appointed on 24 August 2022 於二零二二年八月二十四日獲委任

### **BOARD MEETINGS**

### Number of Meetings and Directors' Attendance

Regular Board meetings are held at least four times a year at approximate quarterly interval for reviewing and approving financial statements, operating performance of the core business and budgets of the Group, monitoring the progress of the various on-going projects, the overall strategies and policies of the Company. The Board meets more frequently, as and when required, to approve transactions of the Company, announcements and circulars issued by the Company, as well as other ad hoc projects.

The Board requires Directors to devote sufficient time and attention to discharge their duties and responsibilities. During the year ended 31 December 2022, a total number of eleven (11) Board meetings (including four (4) regular meetings), two (2) meetings of the Audit Committee, two (2) meetings of the Nomination Committee, two (2) meetings of the Remuneration Committee and one (1) meeting of ESG Committee were held by the Company.

During the year, the Board has regularly reviewed the contributions from each Director and confirmed that they have spent sufficient time performing their duties and responsibilities to the Company. The individual attendance records of each Director at the meetings of the Board, the Audit Committee, the Remuneration Committee, the Nomination Committee and the ESG Committee, as well as the 2022 AGM and two (2) special general meetings of the Company (the "SGM") held during the year ended 31 December 2022 are set out below:

### 董事會會議

### 會議次數及各董事之出席率

董事會每年最少舉行四次定期會議,約每季一次,以審閱及批准本集團之財務報表、核心業務的營運表現及預算,以及監察各類持續進行項目之進展、本公司之整體策略及政策。如有必要,董事會增加舉行會議次數,以批准本公司之交易、本公司刊發之公佈及通函以及其他特定項目。

董事會要求董事投入足夠時間及心力履行其職責及職務。截至二零二二年十二月三十一日止年度,本公司總共舉行十一(11)次董事會會議(包括四(4)次定期會議)、兩(2)次審核委員會會議、兩(2)次提名委員會會議、兩(2)次薪酬委員會會議及一(1)次ESG委員會會議。

年內,董事會已定期檢討每位董事對本公司所付出之貢獻,並確認彼等已付出足夠時間履行其責任及職責。各董事出席董事會、審核委員會、薪酬委員會、提名委員會會議及ESG委員會以及於截至二零二二年十二月三十一日止年度舉行之本公司二零二二年股東週年大會及兩(2)次股東特別大會(「股東特別大會」)之個別出席會議記錄載列如下:

### Directors' Attendance Record

### 董事出席記錄

		Attendance record of Directors at the meetings in 2022 於二零二二年董事出席會議之記錄						
Name of Directors	董事姓名	AGM 股東 週年大會	SGM 股東 特別大會	Board 董事會	AC 審核 委員會	RC 薪酬 委員會	NC 提名 委員會	ESG Committee ESG 委員會
No. of meeting 會議次數		1	2	11	2	2	2	1
Executive Directors	執行董事							
Mr. Yuan Zhijun¹	袁智軍先生1	0/1	0/2	11/11	NA 不適用	NA 不適用	2/2	1/1
Mr. Lee Shing <sup>2</sup>	李誠先生2	NA 不適用	1/1	NA 不適用	NA 不適用	NA 不適用	NA 不適用	NA 不適用
Mr. Yang Jianyong	楊劍勇先生	1/1	0/2	11/11	NA 不適用	NA 不適用	NA 不適用	NA 不適用
Mr. Wei Mingfeng	韋明鳳先生	1/1	1/2	11/11	NA 不適用	NA 不適用	NA 不適用	NA 不適用
Non-executive Director	非執行董事							
Mr. Li Zheng³	李正先生3	NA 不適用	NA 不適用	2/2	NA 不適用	NA 不適用	NA 不適用	NA 不適用
Independent Non-executive Directors	獨立非執行董事							
Mr. Ye Xiang	葉翔先生	1/1	1/2	11/11	2/2	2/2	2/2	1/1
Mr. Wang Yuben	王雨本先生	1/1	2/2	11/11	2/2	2/2	2/2	1/1
Mr. Mi Jianguo	米建國先生	1/1	2/2	11/11	2/2	2/2	2/2	NA 不適用

#### Notes:

- 1. One of the meetings was attended by alternate.
- 2. Passed away on 23 January 2022.
- 3. Appointed on 24 August 2022.

### **Practices and Conduct of Meetings**

Annual meeting schedules and draft agenda of each meeting of the Board and each committee of the Board ("Committee(s)") are normally made available to Directors and Committees' members in advance. Notices and Agenda of regular Board meetings are served to all Directors at least 14 days before the meetings. Directors may include any of his concerns in the agenda. For other Board and the Committees meeting, reasonable notice is generally given to the Directors and members of each Committee.

### 附註:

- 1. 其中一次會議由替任董事出席。
- 2. 於二零二二年一月二十三日身故。
- 3. 於二零二二年八月二十四日獲委任。

### 會議慣例及常規

週年大會日期及董事會及董事會轄下各委員會(「委員會」)之每次會議之議程初稿,一般都會在會議前供董事及委員會成員閱覽。董事會定期會議之通告及議程會於會議舉行前最少十四天送達全體董事。董事可於議程加入其關注議題,而其他董事會及委員會會議之通告,則一般會於合理時間內向董事及各委員會成員發出。

Board and Committees papers together with all appropriate, complete and reliable information are sent to all Directors and Committees' members within a reasonable period of time in advance of the intended meeting or at least 3 days before each Board meeting and Committee meeting to keep the Directors and Committees' members studied and apprised of the current developments and/or financial position and/or other major issues of the Group and enable them to make informed decisions in the best interest of the Company and the Shareholders as a whole. All Directors have unrestricted access to the advice and services of the Company Secretary, who did and would ensure that the Board and Committees receive appropriate and timely information and that Board and Committees procedures, and all applicable rules and regulations in respect of the meeting, are being followed. The Board and each Director and Committees' member also have separate and independent access to the Management for making enquiries and to obtain further information of the Group when required.

The responsible Management currently attends Board meetings and each Committee meetings to advise on and answer the queries of the business developments, operation performance of the core business, various ongoing projects, financial and accounting matters, statutory compliance, corporate governance and other major aspects of the Company and the Group.

相關負責之管理人員會出席董事會會議及各委員會會議,就本公司及本集團業務發展、核心業務的營運表現、各個持續進行項目、財務及會計、法規規管、企業管治以及其他主要事項提供意見及解答提問。

The responsible Management or the Company Secretary take and keep minutes of all Board meetings and Committee meetings as well as all written resolutions. Draft minutes record in sufficient details the matters discussed and resolved, and these minutes and written resolutions are normally circulated to all the Directors and Committees' members for comments (if any) and/or approval within a reasonable time after each meeting and the final version is open for Directors' and Committees members' inspection.

相關負責之管理人員或公司秘書負責撰寫及存置所有董事會及委員會會議記錄以及所有書面決議案。會議記錄初稿載有所討論及議決事宜之詳情,並一般會於每次會議後合理時間內將該等會議記錄及書面決議案交全體董事及委員會成員傳閱以提出意見(如有)及/或批准,而最終定稿可供董事及委員會成員查閱。

The Management currently provide all Directors with monthly updated and detailed financial position, operation performance of the core business and prospects of the Group and the progress of the various ongoing projects to enable them closely monitor the performance and operation of the Company.

目前,管理人員每月向全體董事提供有關本 集團財務狀況、核心業務的營運表現及前景 以及各項進行中計劃之進度之最新詳情,以 便彼等緊貼留意本公司之業績及營運。

The Company's bye-laws and the Listing Rules contain provisions require Directors to disclose their interest (if any) and abstain (if appropriate) from voting and not to be counted in the quorum at Board and/or Committees' meetings for approving transactions, arrangements and/or contracts in which such Directors, committees members or any of their associates have a material interest in the agreements and/or transactions and independent non-executive Directors would take lead when potential conflicts of interest arise. Independent Board Committee comprising all independent non-executive Directors did and would be formed to advise the independent Shareholders on those connected transactions that prior approval by the independent Shareholders at the special general meetings of the Company be required.

### CHAIRMAN, CHIEF EXECUTIVE OFFICER, DIRECTORS

The Company observes the principle that there should be a clear division of duties and responsibilities at the head of the Company between the running of the Board and the executive duties and responsibility of the running of the Company's business, so as to ensure a balance of power and authority and to avoid the concentration of power and responsibilities on one individual.

During the year ended 31 December 2022, the chairman of the Board is Mr. Yuan Zhijun. As the chairman of the Board, Mr. Yuan Zhijun has executive responsibilities and provides leadership to the Board in terms of establishing policies, strategies and business directions of the Company. He ensures that the Board works effectively and performs its duties and responsibilities, and that all key and appropriate issues are discussed by the Board in a timely manner. He also ensures all Directors are properly briefed on issues to be discussed at Board meetings. He takes primary responsibility for ensuring that good corporate governance practices and procedures are established and followed. He did and would encourage all Directors to make a full and active contribution to the Board's affairs and takes the lead to ensure that the Board acts in the best interest of the Company and the Shareholders as a whole.

### 主席、行政總裁、董事

本公司嚴守原則,認為在本公司架構頂層,負責董事會運作之責任及職責與經營本公司業務之行政責任及職責須清晰劃分,以確保權力與授權平衡以及避免將權力及責任集中於任何一人之上。

截至二零二二年十二月三十一日止年度,董事會主席為袁智軍先生。作為董事會主席,袁智軍先生負有行政職責,以及帶領董事會主席會主政策、策略及業務方針。彼軍會有效運作及履行其責任及職責,以及守事會及時討論所有主要及適當之事項。彼非要負責確保本公司之政策管治常規及程序。彼在東立會鼓勵全體董事全力投入董事會事務,並以身作則,確保董事會行事符合本公司及股東之整體最佳利益。

Prior to his passing away on 23 January 2022, the late Mr. Lee Shing, former chief executive officer and executive Director had been delegated with the authorities for the overall operations and the executive responsibilities of the Group and full implementation of the directions and policies established by the Board. Following the passing away of the late Mr. Lee Shing, these duties were temporarily delegated to the chairman of the Board, Mr. Yuan Zhijun and the Company Secretary, Mr. Lai Shi Hong Edward. The Board considers that accountability and independence have not been compromised despite the temporary delegation of the duties and role of the Company's chief executive officer to the chairman of the Board having considered: (i) with over half of the Board comprising non-executive Directors (including three independent non-executive Directors), the Board is of the view that there is a sufficient element of independence and adequate safeguards against a concentration of power in one single person; (ii) formal procedures are in place to ensure decisions arrived at by the Board are being made following a deliberated thought-out process so as to ensure that the decision making process of the Group would not be unnecessarily hindered; and (iii) the corporate and business strategies based on the Group's corporate objectives, together with the associated financial and operational policies of the Company are made collectively after thorough discussion and evaluation at the level of the Board and the management. On 29 March 2023, Mr. Song Wei was appointed as the chief executive officer of the Company who is responsible for the running of the executive functions of the Company. His appointment would help to ensure the management of the Company would have a balance of power and authority and to avoid the concentration of power and responsibilities on one individual of the Company. Further details regarding to the appointment of Mr. Song Wei as the chief executive officer of the Company have been disclosed in the Company's announcement dated 29 March 2023.

During the financial year ended 31 December 2022, the chairman of the Board has held one meeting with the non-executive Directors (including three independent non-executive Directors) without the other executive Directors present. The chairman of the Board did and would encourage all the Directors with different views to

於二零二二年一月二十三日辭世前,前行政 總裁兼執行董事李誠先生(已故)獲授權全方 位管理本集團之業務及執行職責,全面落實 董事會制定的方針及政策。李誠先生(已故) 辭世後,該等職責暫時授權予董事會主席袁 智軍先生及公司秘書黎士康先生。儘管暫時 將本公司行政總裁角色之職責授權予董事會 主席,但經考慮: (i) 超半數董事會成員為非執 行董事(包括三名獨立非執行董事),董事會 認為有足夠的獨立性因素及充足的保障防止 出現單一一名人士權力集中的情況; (ii) 本公 司制定有正式的程序,確保董事會作出的決 策經過深思熟慮後達成,從而確保本集團的 決策程序不會出現不必要的阻礙;及(iii)基於 本集團企業目標制定之公司及企業戰略,連 同本公司的相關財務及運營政策乃經董事會 及管理層層面進行全面討論及評估後共同制 定,董事會認為,期內的問責性及獨立性並未 遭到損害。於二零二三年三月二十九日,宋偉 先生獲委任為本公司行政總裁,將負責本公 司的執行職能。其任職將有助於確保權力與 授權平衡以及避免將權力及責任集中於本公 司任何一人之上。有關委任宋偉先生為本公 司行政總裁的進一步詳情已披露於本公司日 期為二零二三年三月二十九日的公告。

截至二零二二年十二月三十一日止財政年度, 董事會主席與非執行董事(包括三名獨立非 執行董事)曾舉行一次並無其他執行董事出席 之會議。董事會主席已經及將會鼓勵所有持 不同意見之董事表達彼等關注之事宜、給予

voice their concerns, allowed sufficient time for discussion of issues raised and ensured that Board decisions fairly reflect Board consensus. The chairman of the Board supported a culture of openness and debate by facilitating the effective contribution of the non-executive Directors in particular and ensuring constructive relations between executive and non-executive Directors. The chairman of the Board keeps effective communication channel with the Shareholders and ensure the Shareholders' views are communicated to the Board as a whole.

彼等充足時間討論所提出之事宜,以及確保董事會之決定能公正反映董事會之共識。董事會主席支持開明及討論文化,透過促進(特別是)非執行董事有效參與及確保執行董事與非執行董事間維持具建設性關係之方式實現。董事會主席維持與股東有效溝通之渠道,並確保股東整體意見傳達至董事會。

The other executive Directors of the Company are delegated with responsibility and duty to oversee and monitor the operations of specific business areas and to implement the strategies and policies set by the Board.

本公司向其他執行董事已劃分責任及職責, 以監督及監控特定業務範圍之運作情況,並 落實董事會釐定之策略及政策。

The non-executive Directors (including one non-executive Director and three independent non-executive Directors) keep bringing a wide range of business and financial expertise, skills, experiences, knowledges and independent judgment on the issues of strategies, policies, performance accountability, operation, management, development, resources, key appointments, connected transactions and standards of conduct to the Board of the Company. Through regular attendance and active participation in meetings of the Board and Committees and/or general meetings of the Company, studying monthly reports, taking the lead in managing issues involving potential conflict of interests among Directors and serving on Committees, all non-executive Directors did and would make various contributions to the effective performance, operation, direction and development of the Company, Independent Board Committee comprising all independent non-executive Directors did and would be formed to advise the independent Shareholders on those connected transactions approved and to be approved by the independent Shareholders at the special general meeting of the Company. One of the independent non-executive Directors possesses the appropriate professional qualifications, or accounting or related financial management expertise. The nonexecutive Directors (including three independent nonexecutive Directors) are also members of various Committees and devote sufficient amount of time and attention to the affairs of the Company.

非執行董事(包括一名非執行董事及三名獨 立非執行董事)一直與本公司董事會分享彼等 於不同業務及財務之專業技能和個人經驗、 知識,並就策略事項、政策、表現問責、營運、 管理、發展、資源、主要任命、關連交易及操 守標準問題提出獨立判斷。全體非執行董事 透過定期出席及積極參與董事會及委員會之 會議及/或本公司之股東大會、研究月度報 告、主導處理涉及董事當中之潛在利益衝突 事宜以及擔任委員會成員,確已並會為本公 司之實際表現、營運、方針及發展作出多方面 貢獻。由全體獨立非執行董事組成的獨立董 事委員會已經及將會成立以就獨立股東已經 及將於本公司股東特別大會批准的該等關連 交易向獨立股東提供意見。其中一名獨立非 執行董事具備適當專業資格,或具備適當之 會計或相關財務管理專長。非執行董事(包括 三名獨立非執行董事)亦為多個委員會之成 員,並投入充足時間及精力處理本公司之事 務。

#### **BOARD COMMITTEES**

The Board has established four Committees, namely, the Remuneration Committee, the Audit Committee, the Nomination Committee and the ESG Committee for overseeing particular aspects of the Company's affairs.

The members of the Audit Committee and the Remuneration Committee are currently all non-executive Directors (including one non-executive Director and three independent non-executive Directors), whereas, the majority members of Nomination Committee comprises independent non-executive Directors. The list of the current chairman and members of each Committee is set out in the section headed "CORPORATE INFORMATION" in this annual report.

The Committees are currently provided with sufficient resources to discharge their duties and, upon reasonable request, are able to seek independent professional advice in appropriate circumstances, at Company's expenses.

#### **Remuneration Committee**

The Remuneration Committee, which has been established in compliance with the Listing Rules, currently comprises three independent non-executive Directors including Mr. Mi Jianguo (Chairman of the Remuneration Committee), Mr. Ye Xiang and Mr. Wang Yuben, as well as non-executive Director, Mr. Li Zheng.

Its terms of reference which has been updated in compliance with the Listing Rules is currently disclosed in the websites of the Company (www.wuling.com.hk) and the Stock Exchange (www.hkexnews.hk) and are available to Shareholders upon request.

#### 董事會轄下委員會

董事會已成立薪酬委員會、審核委員會、提名 委員會及ESG委員會四個委員會,負責監察 本公司特定事務。

審核委員會及薪酬委員會現任成員均為全體 非執行董事(包括一名非執行董事及三名獨 立非執行董事),而提名委員會成員亦以獨立 非執行董事為主。各委員會之現任主席及成 員名單載於本年報「公司資料」一節。

目前,各委員會均獲提供足夠資源以便履行 其職務,並可於適當情況下提出合理要求以 尋求獨立專業意見,費用由本公司承擔。

#### 薪酬委員會

根據上市規則成立的薪酬委員會現由三名獨立非執行董事(即米建國先生(薪酬委員會主席)、葉翔先生及王雨本先生)及非執行董事李正先生組成。

其職責範圍已根據上市規則更新,現於本公司網站(www.wuling.com.hk)及聯交所網站(www.hkexnews.hk)中披露,並可應股東要求提供。

The Remuneration Committee normally meets at least once a year. The primary objectives of the Remuneration Committee pursuant to its term of reference include making recommendations to the Board on the remuneration policy and structure and remuneration packages of all Directors and the Management with reference to those companies in similar industries of the Company. The Remuneration Committee is also responsible for establishing a formal and transparent procedures for developing such remuneration policy and structure to ensure that no Director or any of his associates be participated in deciding his own remuneration, which remuneration be determined by reference to the duties and responsibilities of Directors, business performance and profitability of the Group and market conditions. The Human Resources Department is responsible for the collection and administration of the human resources data and making recommendations to the Remuneration Committee for consideration and assessment. The Remuneration Committee consults the chairman of the Board about these recommendations on remuneration policy and structure as well as the remuneration packages.

The Remuneration Committee held two (2) meetings during the year ended 31 December 2022 to, inter alia,

截至二零二二年十二月三十一日止年度,薪酬委員會曾舉行兩(2)次會議,以(其中包括):

- review the summary of remuneration package paid to each Directors and senior management of the Company;
- 檢討向本公司各董事及高級管理層支付 之薪酬組合概要;
- study the current remuneration package, policy and structure of all Directors (including appointment(s), resignation(s) and retirement(s), if any, during the year);
- 審視全體董事(包括年內委任、辭任(如 有)及退任董事)之現行薪酬組合、政策 及架構;
- propose remuneration packages with reference to the duties and responsibilities of Directors and senior management, business performance and profitability of the Group and market conditions, the corporate objective and goal set by the Board and a report of salaries paid by the comparable companies to directors and senior management;
- 3. 建議薪酬組合,當中參考董事及高級管理層之職務及責任、本集團業務表現及盈利能力及市場狀況、董事會訂立之公司方針及目標及可資比較公司向董事及高級管理層支付之薪金報告;
- consider the service contract(s) to be entered with the non-executive Director(s) (including independent non-executive Director(s)) and/or the Director(s) (if any);
- 4. 省覽將與非執行董事(包括獨立非執行 董事)及/或董事(如有)訂立之服務合 約;

- 5. review the remuneration policy, procedures and structure for fixing the remuneration packages; and
- recommend the salary arrangement of the nonexecutive Director newly appointed during the year.

The attendance records of the meeting of the Remuneration Committee during the year ended 31 December 2022 are set out under the section of "BOARD MEETINGS" on page 66.

- 5. 檢討釐定薪酬組合之薪酬政策、程序及 架構;及
- 6. 建議年內新任非執行董事的薪資方案。

薪酬委員會截至二零二二年十二月三十一日 止年度之會議出席記錄載於第66頁之「董事 會會議」一節。

#### **Audit Committee**

The Audit Committee, which has been established in compliance with the Listing Rules, currently comprises three independent non-executive Directors, namely Mr. Ye Xiang (Chairman of the Audit Committee), Mr. Wang Yuben and Mr. Mi Jianguo, as well as non-executive Director, Mr. Li Zheng. Among them, one independent non-executive Director possesses the appropriate professional qualifications or accounting or related financial management expertise as required by the Listing Rules. None of the members of the Audit Committee was a former partner of the Company's existing external auditors.

The Audit Committee operates pursuant to its terms of reference which main duties include the followings:

- a) To review the financial statements and reports of the Company and consider any significant or unusual items raised by the responsible staff of accounting and financial report function, compliance officer (if any), internal auditor or external auditors of the Company before submission to the Board;
- b) To review the relationship with the external auditors of the Company and its independence by reference to the work performed and services provided by the external auditors of the Company, their fees, their firm's standards and practices and terms of engagement and make recommendation to the Board on the appointment, re-appointment and removal of external auditors of the Company;

#### 審核委員會

根據上市規則成立的審核委員會現由三名獨立非執行董事(即葉翔先生(審核委員會主席)、王雨本先生及米建國先生)及非執行董事李正先生組成。其中一名獨立非執行董事具備上市規則規定的適當專業資格,或具備適當之會計或相關財務管理專長。審核委員會成員非本公司現任外聘核數師之前任合夥人。

審核委員會根據其職權範圍行事,其主要職 責包括下列各項:

- a) 在向董事會提交本公司之財務報表及報告前·審閱並考慮由會計及財務申報職能之負責員工、規管主任(如有)、內部核數師或本公司外聘核數師提出之任何重大或不尋常專案:
- b) 參照本公司外聘核數師所進行工作及所 提供服務、收費、核數師行準則及慣例 和聘任條款,檢討與本公司外聘核數師 之關係及其獨立性,並就委任、續聘及 罷免本公司外聘核數師向董事會提供推 薦建議;

- To review the continuing connected transactions as disclosed in the annual report and confirm that those transactions entered into by the Group were (i) in the ordinary and usual course of business of the Group; (ii) either on normal commercial terms or better; and (iii) according to the respective agreements governing them on terms that are fair and reasonable and in the interest of the Shareholders as a whole; and
- c) 審閱年報所披露之持續關連交易,並確認本集團所訂立之該等交易為(i)於本集團之日常及一般業務過程中;(ii)按正常商業條款或較佳條款;及(iii)按照各自規管該等交易且屬公平合理並符合股東整體利益之協議條款訂立;及
- d) To review the adequacy and effectiveness of the Company's financial reporting system, internal control system and risk management system and associated procedures.
- d) 檢討本公司之財務申報制度、內部監控 制度及風險管理系統和相關程序是否足 夠及有效。

Its terms of reference is currently disclosed in the websites of the Company (www.wuling.com.hk) and the Stock Exchange (www.hkexnews.hk) and are available to Shareholders upon request.

其職責範圍現於本公司網站(www.wuling.com.hk)及聯交所網站(www.hkexnews.hk)中披露,並可應股東要求提供。

The Audit Committee held two (2) meetings during the year ended 31 December 2022 to, inter alia,

截至二零二二年十二月三十一日止年度,審核委員會曾舉行兩(2)次會議,以(其中包括):

- a) review and approve the draft audited consolidated financial statement and the draft unaudited consolidated financial statement together with and the respective draft result announcements, including changes in accounting policies and practices; major judgmental areas; significant adjustments resulting from the audit (if any); the going concern assumption; compliance with accounting and auditing standards and compliance with the Listing Rules and legal requirements in relation to financial reporting to the Board for consideration and approval;
- a) 審閱及批准經審核綜合財務報表草擬本及未經審核綜合財務報表草擬本,連同相關業績公佈草擬本,包括會計政策及常規變動、主要判斷範疇、審核導致之重大調整(如有)、持續經營假設、會計及審核準則合規及上市規則合規及有關財務報告之法律規定,以供董事會省覽及批准;
- assess the independence of the external auditor of the Company and the objective and effectiveness of audit process;
- b) 評估本公司外聘核數師是否獨立及審核 程序之目標及效果:
- review the relationship with the external auditor and then recommend the re-appointment of the external auditor of the Company and recommend its remuneration;
- c) 檢討與外聘核數師之關係,然後推薦續 聘本公司外部核數師及建議其薪酬;
- evaluate the adequacy and effectiveness of the Group's system of internal control and risk management which covered all material controls including financial, operational and compliance together with the associated procedures;
- d) 評估本集團之內部監控及風險管理系統 是否充分及有效,其涵蓋所有重大監控, 包括財務、經營、合規和相關程序;

- review and approve the internal audit programme, review the internal audit reports and discuss any significant issues with the Management;
- 核報告及與管理層討論任何重大事項;

審視及批准內部審核計劃,審閱內部審

- review the reports prepared by the compliance department responsible for the whistleblowing and anti-corruption policies;
- f) 審視負責舉報及反腐敗政策的合規部門 編製的報告:
- study the adequacy of resources, qualifications and experience of staffs of the Group's accounting and financial reporting function and their training programmes and budget; and
- g) 審視本集團會計及財務報告職能員工之 資源、資格及經驗及其培訓計劃及預算 是否充分;及
- h) review the new and current continuing connected transactions.
- h) 審視新增及當前之持續關連交易。

The attendance records of the meetings of AC during the year ended 31 December 2022 are set out under the section of "BOARD MEETINGS" on page 66.

審核委員會截至二零二二年十二月三十一日 止年度之會議出席記錄載於第66頁之「董事 會會議」一節。

#### **Nomination Committee**

#### 提名委員會

e)

The Nomination Committee, which has been established in compliance with the Listing Rules, currently comprises Mr. Yuan Zhijun, Chairman of the Board, (Chairman of the Nomination Committee), three independent non-executive Directors including Mr. Ye Xiang, Mr. Wang Yuben and Mr. Mi Jianguo, as well as non-executive Director, Mr. Li Zheng.

根據上市規則成立的提名委員會現由董事會 主席袁智軍先生(提名委員會主席)、三名獨 立非執行董事葉翔先生、王雨本先生及米建 國先生及非執行董事李正先生組成。

Its terms of reference is currently disclosed in the websites of the Company (www.wuling.com.hk) and the Stock Exchange (www.hkexnews.hk) and are available to Shareholders upon request.

其職責範圍現於本公司網站 (www.wuling.com.hk)及聯交所網站 (www.hkexnews.hk)中披露,並可應股東要求提供。

The primary objectives of the Nomination Committee pursuant to its term of reference include reviewing the structure, size and composition (including the skills, knowledge and experience) of the Board, making recommendations on the any proposed changes to the Board composition, proposing the selection of individuals nominated for directorships, assessing the independence of independent non-executive Directors; reviewing the board diversity with reference to the board diversity policy of the Company and commenting the Directors' rotation from the Board in each annual general meeting of the Company and office succession planning for Directors in particular the chairman of the Board and the chief executive officer.

根據其職權範圍,提名委員會之首要目標在 於就董事會架構、人數及組成(包括技能、知 識及經驗方面)進行檢討,並就任何擬作出之 董事會組成變動向董事會提供推薦建議,另 挑選提名有關人士出任董事、評核獨立非執 行董事之獨立性。按本公司之董事會多元化 政策審閱其多元性以及就董事於本公司各事 東週年大會退任董事會及董事(尤其是董事 會主席及行政總裁)繼任計劃提出建議。

The Company has adopted below the policy for nomination of Directors (including the selection criteria, the nomination procedures and the board diversity policy) in accordance with the CG Code, amended from time to time.

本公司根據企業管治守則(經不時修訂)採納 董事提名政策(包括甄選準則、提名程序及董 事會多元化政策)。

#### **Policy for Nomination of Directors**

Nomination Committee shall nominate suitable candidates to the Board for it to consider and make recommendations to the Shareholders for election as Directors at general meetings or appoint as Directors to fill casual vacancies. Nomination Committee may, as it considers appropriate, nominate a number of candidates more than the number of the Directors to be appointed or re-appointed at a general meeting, or the number of casual vacancies to be filled.

#### 董事提名政策

提名委員會須向董事會提名適當人選,以供 董事會考慮及向股東推薦於股東大會上選任 為董事,或供董事會委任為董事以填補臨時 空缺。提名委員會提名的人選數目可(按其認 為適當)超過將於股東大會上委任或重新委任 的董事人數,或超過需要填補的臨時空缺數 目。

#### **Selection Criteria**

The factors listed below would be used as reference by the Nomination Committee in assessing the suitability of a proposed candidate:

- reputation for integrity;
- accomplishment, experiences and/or knowledge in the principal business of the Group, from time to time;
- commitment in respect of available time and relevant interest; and
- diversity in all its aspects, including but not limited to gender, age (18 years old or above), cultural and educational background, ethnicity, professional experience, skills, knowledge and length of service.

These factors are for reference only, and not meant to be exhaustive and decisive. The NC has the discretion to nominate any person, as it considers appropriate.

Upon nomination, proposed candidates will be asked to submit the necessary personal information, together with their written consent to be appointed as a Director and to the public disclosure of their personal data on any documents or the relevant websites for the purpose of or in relation to their standing for election as a Director. The Nomination Committee may also request candidates to provide additional information and documents, if considered necessary.

#### 甄選準則

提名委員會在評估人選時將參考以下因素:

- 信譽;
- 於本集團主要業務的不時成就、經驗 及/或知識;
- 可投入的時間及代表相關界別的利益; 及
- 董事會各方面的多元化,包括但不限於性別、年齡(18歲或以上)、文化及教育背景、種族、專業經驗、技能、知識和服務任期等方面。

上述因素只供參考,並不旨在涵蓋所有因素, 也不具決定性作用。提名委員會可決定提名 任何其認為適當的人士。

獲提名後,建議人選將會被要求提交所需的個人資料,以及提交同意書,同意被委任為董事,並同意就其參選董事或與此有關的事情在任何文件或相關網站公開披露其個人資料。提名委員會如認為有必要,亦可以要求候選人提供額外資料及文件。

#### **Nomination Procedures**

The Secretary of the Nomination Committee shall call a meeting of the Nomination Committee, and invite nominations of candidates from Board members, if any, for consideration by the Nomination Committee prior to its meeting. The Nomination Committee may also put forward candidates who are not nominated by Board members. For filling a casual vacancy, the Nomination Committee shall make recommendations for the Board's consideration and approval. For proposing candidates to stand for election at a general meeting, the Nomination Committee shall make nominations to the Board for its consideration and recommendation.

董事會多元化政策

自二零二二年一月一日起,本公司根據企業 Commencing 1 January 2022, the Company is required to maintain a board diversity policy ("BDP") in compliance 管治守則規定須制定董事會多元化政策(「董 with the CG Code, which would include, inter alia, the 事會多元化政策」),當中包括(其中包括)以 下各項:

> (a) 其就實施相關政策制定的任何可計量目 標,以及達成該等目標的進度;

(b) disclose and explain:

those objectives;

**Board Diversity Policy** 

followings:

how and when gender diversity will be achieved in respect of the board;

(a) any measurable objectives that it has set for

implementing the policy, and progress on achieving

- the numerical targets and timelines set for achieving gender diversity on its board; and
- (iii) what measures the issuer has adopted to develop a pipeline of potential successors to the board to achieve gender diversity.
- (c) disclose and explain the gender ratio in the workforce (including senior management), any plans or measureable objectives the issuer has set for achieving gender diversity and any mitigating factors or circumstances which make achieving gender diversity across the workforce (including senior management) more challenging or less relevant.

- (b) 披露並解釋:
  - 董事會如何及何時將實現性別多 (i) 元化;
  - 就實現董事會性別多元化制定的 數目目標及時間表;及
  - (iii) 發行人採取何種措施培養董事會 潛在繼承人梯隊,以實現性別多元
- 披露並解釋全體員工(包括高級管理層) (C) 的性別比率,發行人就實現性別多元化 制定的任何計劃或可計量目標,以及任 何阻礙因素或情況,使實現全體員工(包 括高級管理層)性別多元化更具挑戰或 使其實現意義不那麼明確。

#### 提名程序

提名委員會秘書須召開提名委員會會議,並 激請董事會成員提名人選(如有)供提名委員 會開會前考慮。提名委員會亦可提名未獲董 事會成員提名的人選。如要填補臨時空缺,提 名委員會須推薦人選供董事會考慮及批准。 如要推薦候選人在股東大會上參選,提名委 員會須向董事會提名供其考慮及推薦參選。

The Company has adopted a BDP which sets out the approach to achieve diversity on the Board, the summary of which are set out below:

- 本公司已採納董事會成員多元化政策,當中 載有為達致董事會成員多元化而制定之方案, 其概要載列如下:
- With a view to achieving a sustainable and balanced development, the Company sees increasing diversity at the Board level as an essential element in supporting the attainment of its strategic objectives and its sustainable development;
- a) 為達致可持續之均衡發展,本公司視董 事會層面日益多元化為支持其達到戰略 目標及維持可持續發展之關鍵元素;
- b) In designing the Board's composition, Board diversity has been considered from a number of aspects, including but not limited to gender, age, cultural and educational background, ethnicity, professional experience, skills, knowledge and length of service; and
- b) 本公司在設定董事會成員組合時,會從 多個方面考慮董事會成員多元化,包括 但不限於性別、年齡、文化及教育背景、 種族、專業經驗、技能、知識及服務任 期;及
- c) All Board appointments be based on meritocracy, and candidates be considered against objective criteria, having due regard for the benefits of diversity on the Board.
- c) 委任所有董事會成員均以用人唯才為原則,並在考慮人選時以客觀條件充分顧及董事會成員多元化之裨益。

The Company has embraced all aspects of diversity in the current Board composition. Although there is currently no female director appointed to the Board, the Board recognises the importance and value of gender diversity. The Board, with the assistance of the NC, has put in place a BDP to address the gender issue, with the target to nominate one female director, with suitable skills and experience, to the Board by end of the year 2024. Related recruitment and selection processes is now under planning and is expected to be initiated within this year.

本公司擁抱現時董事會組成各方面之多元化。 儘管董事會現時並無委任女性董事,董事會 深知性別多元化的重要性及價值。董事會在 提名委員會的協助下,制定董事會多元化政 策,解決性別議題,旨在提名一名具備適合技 能及經驗的女性董事,於二零二四年底前加 入董事會。本公司目前正制定相關招聘及甄 選程序,預期於本年度開始實施。

A summary of the gender ratio in the workforce (including senior management) of the Group as at 31 December 2022 is disclosed in the ESG report of the Company. At present, the Group does not set any targets for achieving gender diversity in the workforce. Nevertheless, the Group's human resources policies in the formulation and implementation of recruitment and promotion will ensure the proposed candidates or employees of the Group will be assessed based on the objective factors such as their experiences and performance, vocational and academic qualifications, relevant product knowledge and technical skills, irrespective of their gender, race and religion, to facilitate a fair and equal working environment and opportunities.

本集團於二零二二年十二月三十一日全體員工(包括高級管理層)性別比率之概要披露於本公司ESG報告。目前,本集團並無就實現全體員工性別多元化制定任何目標。然而,本集團有關制定及實施招聘及晉升的人力資源的策將確保,本集團提名候選人或僱員接受評核的依據為客觀因素(例如其經驗及表現、職業和學術資歷、相關產品知識和技術技能),而不論其性別、種族及宗教,從而促進實現公平、平等的工作環境和機會。

The Nomination Committee held two (2) meeting during the year ended 31 December 2022 to, inter alia,

截至二零二二年十二月三十一日止年度,提名委員會曾舉行兩(2)次會議,以(其中包括):

- review the duties of Nomination Committee set out in the terms of reference and the policy for the nomination of Directors;
- 檢討職權範圍所載提名委員會之職務及 董事提名政策;
- assess the structure, size and composition of the Board and analyse the implementation and effectiveness of the diversity of the Board with reference to the BDP adopted by the Board;
- 參考董事會採納之董事會多元化政策, 評估董事會之架構、規模及組成及分析 董事會多元化政策的實施及有效性;
- 3. evaluate the performance of the Board with reference to the board performance report;
- 3. 參考董事會表現報告,評估董事會之表 現;
- 4. study the independence of each independent nonexecutive Director under the Listing Rules;
- 4. 根據上市規則審視各獨立非執行董事的 獨立性;
- identify those Directors to be retired from the Board by rotation in the annual general meeting and then be re-elected as Director in the same meeting in accordance with the Company's bye-laws and the Listing Rules;
- 根據本公司之公司細則及上市規則識別 須於股東週年大會上輪席退任董事會及 於同一大會上膺選連任董事之董事;
- propose the maximum number of Directors of the Board in each of annual general meeting of the Company;
- 於本公司各次股東週年大會建議董事會 最多董事人數;
- review the service contract(s) entered and to be entered with the non-executive Directors, including independent non-executive Directors; and
- 7. 審閱與非執行董事(包括獨立非執行董 事)訂立及將訂立之服務合約;及
- 8. consider and recommend the appointment of the non-executive Director.
- 8. 考慮並建議委任非執行董事。

The attendance records of the meeting of the Nomination Committee during the year ended 31 December 2022 are set out under the section of "BOARD MEETINGS" on page 66.

提名委員會截至二零二二年十二月三十一日 止年度之會議出席記錄載於第66頁之「**董事 會會議**」一節。

#### **ESG** Committee

#### ESG委員會

The ESG Committee was established on 30 December 2020. It currently comprises two independent non-executive directors including Mr. Ye Xiang (chairman of the ESG Committee) and Mr. Wang Yuben, as well as Mr. Yuan Zhijun, chairman of the Board and Mr. Li Zheng, non-executive Director.

ESG 委員會於二零二零年十二月三十日成立。 其目前包括兩名獨立非執行董事,即葉翔先 生(ESG 委員會主席)及王雨本先生,以及董 事會主席袁智軍先生和非執行董事李正先生。

In order to effectively follow the strategies in sustainable development and to generate long term returns for stakeholders, the ESG Committee was established for the principal objectives of monitoring the formulation and reporting work of the Group's strategies in relation to the ESG issues, as well as assessing and defining the Group's risks in the aspects of ESG, so as to ensure the establishment of appropriate and effective ESG risk management measures and an internal control system. Through the internal reviewing procedures, the Board, with the assistance of the ESG Committee regularly arranges independent assessments and analyses the effectiveness and comprehensiveness of the related systems and procedures, so as to enhance the Group's ESG governance.

為有效遵循可持續發展戰略及為持份者產生長期回報,ESG委員會的成立主要旨在監督本集團有關ESG事宜的戰略制定及申報工作,同時評估及明確本集團ESG方面的風險,以確保制定適當及有效的ESG風險管理措施及內部監控系統。透過內部檢討程序,董事會在ESG委員會協助下,定期安排獨立評估,分析相關係統及程序的有效性及全面性,以加強本集團的ESG治理。

The ESG Committee operates pursuant to its terms of reference which duties include the followings:

ESG 委員會根據其職權範圍行事,其職責包括下列各項:

- To develop and review a Board statement in relation to ESG issues for Board's consideration and approval, including (i) the Board's oversight role of ESG issues; (ii) the process used to identify, evaluate and manage material ESG-related issues; and (iii) how the Board reviews progress made against ESG related goals and targets;
- 1. 編製及審閱有關ESG事宜的董事會報告, 以供董事會審議及批准,包括(i)董事會 對ESG事宜的監督作用;(ii)用於識別、 評估及管理重大ESG相關事宜的流程; 及(iii)董事會審閱為ESG相關目標及指 標制定的流程的方式;
- 2. To provide vision, long term guidance and report to the Board on the Group-level sustainability goals, strategies and priorities;
- 2. 就集團層面的可持續發展目標、戰略及 優先級提供願景、長期指引並向董事會 報告:
- To report to the Board key trends in legislation, regulation, litigation and public debate as regards social, environmental and ethical standards of corporate behavior, and recommend anticipatory measures and plans for the Company;
- 向董事會報告有關社會、環境及道德標準等企業行為的法律、法規、訴訟及輿論等主要趨勢,並向本公司建議預防措施及計劃;
- 4. To assess ESG risks, advise on those of strategic significance to the Company and provide anticipatory and mitigation plans;
- 4. 評估ESG 風險,就對本公司具有戰略意 義的風險提供建議,並提供預防及緩解 計劃:
- To review material interests of the key stakeholders of the Company and report their point-of-views on material issues to the Company in order to secure correct long term strategic direction;
- 5. 檢討本公司主要持份者的重大利益,並 向本公司報告彼等就重大議題的觀點, 以確保正確的長期戰略方向;

- To review and report to the Board the Group's sustainability performance vs. declared key performance indicators and goals, relative to comparable peers or other benchmarked companies on a regional and global basis;
- 6. 檢討本集團可持續發展表現與相似業內公司或其他地區或全球標桿公司已發佈的關鍵績效指標及目標的對比,並向董事會報告;
- 7. To review and report to the Board the relevance of sustainability stock/ESG indices, and the performance of the Group relative to the requirements of those indices and the desirability of the Group inclusion in those indices:
- 檢討可持續發展股份/ESG指數與本集 團有關該等指數規定的表現以及該等指 數所納入本集團意向之間的相關性並向 董事會報告;
- To review/approve related Group policies and make recommendations to the Board on any changes to those partnerships, strategies and policies;
- 8. 檢討/批准本集團相關政策並就該等夥 伴關係、戰略及政策的任何變動向董事 會提供建議;
- 9. To review and report to the Board on other related recommendations and submissions for ESG; and
- 檢討ESG的其他相關建議及意見並向董事會報告;及
- To review and advise the Board on the Company's public reporting regarding its performance on sustainability, approving the ESG report before submitting to the Board for final endorsement.
- 10. 檢討本公司有關其可持續發展表現的公 眾報告並向董事會提供建議,批准ESG 報告後呈交董事會以供最終確認。

The attendance records of the meeting of the ESG Committee during the year ended 31 December 2022 are set out under the section of "BOARD MEETINGS" on page 66.

ESG 委員會截至二零二二年十二月三十一日 止年度之會議出席記錄載於第66頁之「**董事 會會議**」一節。

Further details of the matters in relation to the ESG-related issues of, together with the work done and related statistics reported by the Group during the year ended 31 December 2022 would be reported in the Company's ESG report for the year 2022.

有關截至二零二二年十二月三十一日止年度本集團ESG相關議題的事宜,以及本集團所做工作及呈報的相關統計數字將於本公司二零二二年的ESG報告中呈報。

## MODEL CODE FOR SECURITIES TRANSACTIONS

#### 證券交易之標準守則

The Company has adopted the Own Code on terms no less exacting than the Model Code for Securities Transaction by Directors of Listed Issuers, as amended from time to time, (the "Model Code") as set out in Appendix 10 to the Listing Rules.

本公司已採納公司守則,其條款不遜於上市規則附錄10所載上市發行人董事進行證券交易的標準守則(「標準守則」,經不時修訂)。

Specific enquiry has been made of all the Directors and all the Directors have confirmed that they have complied with the Own Code and the Model Code throughout the year.

本公司已向全體董事作出具體查詢,而董事亦已確認彼等於年內一直遵守公司守則及標準守則。

The Company has also established written guidelines on no less exacting terms than the Model Code (the "Employees Written Guidelines") and Policy on disclosure of inside information for securities transactions by relevant employees of the Company who are likely to be in possession of unpublished price sensitive information of the Company.

本公司亦已就進行證券交易活動之本公司相關僱員(彼等可能擁有本公司未公開之價格敏感資料)訂立書面指引(「**僱員書面指引**」)及內幕消息披露政策·其條款不遜於標準守則。

No incident of non-compliance of the Employees Written Guidelines by the employees of the Group was noted by the Company.

本公司並不知悉本集團有任何僱員違反僱員 書面指引之事宜。

## DIRECTORS' RESPONSIBILITIES IN RESPECT OF THE FINANCIAL STATEMENTS

#### 董事於財務報表之責任

The Board is responsible for presenting a balanced, clear and understandable assessment of annual and interim reports, price-sensitive announcements and other disclosures required under the Listing Rules and other regulatory requirements.

董事會須負責確保年報及中期報告、股價敏感公佈及其他根據上市規則和其他監管規定所披露之資料均屬中肯、清晰及易於理解。

The Directors acknowledge their responsibility for preparing the audited consolidated financial statements of the Company for the year ended 31 December 2022 by the auditors of the Company, KPMG, about their reporting responsibilities. In preparing the financial statements, the generally accepted accounting standards in Hong Kong have been adopted, appropriate accounting policies have been used and applied consistently, and reasonable and prudent judgements and estimates have been made.

董事知悉彼等須負責編製本公司截至二零 二二年十二月三十一日止年度之經審核綜合 財務報表及本公司核數師畢馬威會計師事務 所之報告責任。於編製財務報表時,董事會已 採納香港公認會計準則以及使用及貫徹應用 適當之會計政策,並已作出合理審慎之判斷 及估計。

The Board currently receives from the Management monthly management accounts, explanation and analysis of the operation performance and development of the Group together with relevant information which enable the Board to make an informed assessment of the current financial positions and the status of the Group.

董事會現已收到由管理人員提供本集團之每 月管理賬目、營運表現及發展説明及分析和 相關資料,以對本集團的當前財務狀況及狀 態作出知情評估。

## EXTERNAL AUDITOR AND AUDITOR'S REMUNERATION

#### 外聘核數師及核數師酬金

The statement of the external auditor of the Company about their reporting responsibilities on the audited consolidated financial statements for the year ended 31 December 2022 is set out in the "INDEPENDENT AUDITOR'S REPORT" on pages 146 to 154 in this annual report.

本公司外聘核數師就其對截至二零二二年十二月三十一日止年度之經審核綜合財務報表之報告責任所作聲明載於本年報第146至154頁之「獨立核數師報告」內。

Apart from the provision of audit services, KPMG, the Company's external auditor, also carried out interim review of the Group's results and provided other financial services in compliance with the requirements under the Listing Rules and other statutory requirements.

除提供審核服務外,本公司外聘核數師畢馬 威會計師事務所亦遵照上市規則及其他法定 規定審閱本集團之中期業績及提供其他財務 服務。

For the year ended 31 December 2022, KPMG, the external auditor of the Company, received the following remuneration from the Group in connection with the provision of audit and non-audit services to the Group:

截至二零二二年十二月三十一日止年度,本公司外聘核數師畢馬威會計師事務所就向本 集團提供審核及非審核服務而向本集團收取 之酬金如下:

		2022 二零二二年 <i>RMB'000</i> 人民幣千元
Annual audit services	年度審核服務	1,585
Interim review services	中期審閲服務	528
Other services	其他服務	64

#### INTERNAL CONTROL AND RISK MANAGEMENT

# The Board is responsible for maintaining an adequate internal control and risk management system to safeguard the Shareholder investments and the Group's assets, and reviewing the effectiveness of such on an annual basis with participation of the Audit Committee.

The Group has maintained a tailored governance structure with defined lines of responsibility and appropriate delegation of responsibility and authority to the Management. The internal control and risk management systems of the Group are designed to identify and evaluate the significant risks and to minimize the risks to which the Group is exposed, and are designed to manage rather than eliminate the risks of failure to achieve business objective, and can only provide reasonable and not absolute assurance against material misstatements or losses.

The Group which currently engages in the businesses of the manufacturing and trading of vehicles' power supply system products, automotive components and accessories and commercial vehicles assembly business, trading of raw materials, and provision of water and power supply, has established internal control and risk management systems which are designed and structured in accordance with its specific business and operation functions.

#### 內部監控及風險管理

董事會負責維持適當之內部監控及風險管理制度,以保障股東投資以及本集團資產,並每年通過審核委員會之參與檢討其成效。

本集團已制定合適之管治架構,清楚界定責任,並適當地授予管理人員責任及權力。本集團內部監控及風險管理制度之設計旨在識別及評估重大風險及本集團所面對風險減至最低,以及管理(而非消除)失敗風險以達成業務目的,並僅可對重大錯誤陳述或虧損提供合理而非絕對保證。

本集團現時從事製造和買賣汽車動力系統產品、汽車零部件及配件以及商用整車業務、原材料貿易,以及提供用水及動力供應服務業務,並自設內部監控及風險管理制度,此等制度依照其專門業務及營運功能而設計及制定。

The main features of the internal control and risk management systems of the Group comprise primarily: (i) the setting of objectives, budgets and targets, subject to the close monitoring and periodic update and evaluation by the responsible departments, Management and the Directors; (ii) the establishment of regular reporting of financial information supplemented by other regular and ad hoc reports for review and appraisal by the Management and the Directors on a timely manner to ensure the Management and Directors are supplied with all the requested information to assess the business performances of the Group in arriving at appropriate plans and actions; (iii) the delegation of authority and establishment of clear lines of accountability to ensure an effective day-to-day management, administration and operation of the Group; and (iv) the periodic review and evaluation of the systems and control procedures to ensure their appropriateness to the changing business and operation environment as well as to identify any areas of material risks and weaknesses for the purpose of proper mitigation and improvement.

本集團內部監控及風險管理制度之重要特色主要包括:(i)根據負責部門、管理層及董事算及 目標:(ii)設立定期更新資料,制定目的、預其專別。 設立定期之財務資料報告及 重期及臨時報告補充,以供管理層及董事獲提供的品質及評核,確保管理層及董事獲提供的出資資料,以評估本集團之業務表現,作出適的政治計劃及行動:(iii)授出權力及制定清晰的政治計劃及行動:(iii)提出權力及制定清晰的政治計劃及行動:(iii)定期審視及評估制度及監控程序以定期審視及評估制度及監控程序以定期審視及評估制度及監控程序以受证。

The Board monitors the Group's business risks, operating risk management and internal controls. An internal audit department is also maintained to carry out the internal audit functions to ensure proper compliance with the internal control and risk management system to identify the potential risks which may arise in the operation and financial aspects of the Group's business for implementation of appropriate measures and policies on a continuing basis. The scope of review and the audit plan of the internal audit department for the year ended 31 December 2022, which are formulated based on a risk assessment approach and focuses on areas with relatively higher perceived risks, are reviewed and approved by the Audit Committee in conjunction with the Management. The internal audit department executes their functions based on a yearly plan and prepares reports for their assignments. These reports are submitted to the Management, the Board and the Audit Committee for review on a regular basis.

During the year under review, the Board, through the Audit Committee, has conducted a review of the effectiveness of the internal control and risk management system and the internal audit functions of Group. The review covers all material controls, including financial reporting system, operational and compliance controls and risk management system as well as the adequacy of resources, qualifications and experiences of staffs of the Company's accounting and financial reporting system, and their training programmes and budget. The Board and the Audit Committee confirmed that during the year under review, there were no significant control failings or weaknesses identified which might have a material impact on the Company's financial performance or operation and the required procedures and human resources are in place to ensure adequate internal controls within the Group.

於回顧年度,董事會已透過審核委員會檢討本集團內部監控、風險管理系統及內部重控、風險管理系統及內重審審大。包括財務申報制度、經營及法規規管、短管理制度和本公司之會計與財務申報制度之資源、其人員之資歷及經驗以及其時期度之資源、其人員之資歷及經驗以及其時期度之資源,於回顧年度,概無識別到有重大監控更有認,於回顧年度,概無識別到有重大監控運車大影響及有關程序及人力資源已確保本集團具備足夠內部監控措施之要求。

#### ANTI-CORRUPTION AND WHISTIF BLOWING

The Group regards the high standards of ethical and honest behaviours as the foundation of healthy development. We strictly comply with the laws and regulations such as the Prevention of Bribery Ordinance in Hong Kong the Criminal Law of the People's Republic of China, Anti-Money Laundering Law of the People's Republic of China and Anti-Unfair Competition Law of the People's Republic of China. The Group has also established an internal management system to monitor the integrity performance and to construct a corporate culture of integrity, so as to regulate the behaviours of employees. Employees are required to sign an undertaking for integrity, anti-corruption, honesty, anti-fraud and discipline, so that they are alerted to comply with the national and the Group's regulations related to integrity. We have also set up a reporting system to enable the Group's commission for discipline inspection to monitor the reporting through e-mails (whistleblowing@wuling.com.hk), as well as to set up a report box in the canteen to encourage employees and third parties to report corruption to us through different channels. The identity of the reporting persons will be kept confidential.

The Group has also established management measures for supervision, management measures for employee discipline and management measures for submission and registration of present and gift-money to strictly manage the behaviours of directors and all employees. If any violations of the anti-corruption rules are found, we will act according to the anti-corruption rules and discipline

#### 反腐敗及舉報

本集團亦建立監察工作管理辦法、員工紀律管理辦法及禮品禮金上交登記處理管理辦法, 嚴格管理董事及全體員工的行為。《中國共產 黨紀律處分條例》的反貪腐規定及紀律措施, 根據違規的嚴重程度採取行動或必要的紀律

measures of the Regulation of the Communist Party of China on Disciplinary Actions, and take actions or necessary disciplinary actions based on the severity of the violations. In the meantime, we strive to maintain integrity in cooperation relationship with our business partners, and hence we have signed agreements of integrity with our business partners. Both parties need to agree to maintain a style of integrity and self-discipline in business activities, as well as adhere to the principles of obeying the law, maintaining fairness and integrity, so as to prevent any behaviours against the law and to assure the legal rights of both parties. A monitoring department is also established to conduct integrity reviews and to visit the business partners to investigate and understand the implementation of the integrity work.

處分。同時,我們致力與合作夥伴保持廉潔的合作關係,因此與相關合作單位簽訂廉潔協議。雙方承諾在業務活動中保持廉潔自律的工作作風,堅持守法、公平和誠信的原則,防止任何違法違紀行為的發生,以維護雙方的合法權益。我們亦成立專責監察部將進行廉潔監督檢查,到有關合作單位進行走訪,調查及瞭解廉潔實施的情況。

The Audit Committee has reviewed the reports prepared by the compliance department for the year ended 31 December 2022 with no material irregularities being noted. 合規部門編製之截至二零二二年十二月 三十一日止年度的報告已由審核委員會審閱, 並無發現重大違規情況。

# PROCEDURES AND INTERNAL CONTROLS FOR HANDLING AND DISSEMINATION OF INSIDE INFORMATION

#### 處理及披露內幕消息之程序與內 部監控

The Board has approved and adopted an Inside Information Disclosure Policy (the "Policy") for the Company for monitoring inside information to ensure compliance with the Listing Rules and the Securities and Futures Ordinance. The procedures and internal controls for handling and dissemination of inside information as set out in the Policy are summarized below:

董事會已批准及採納內幕消息披露政策(「政策」)監控內幕消息,以確保遵守上市規則及證券及期貨條例。載於政策內的處理及披露內幕消息之程序與內部控制概述如下:

#### Handling of Inside Information

#### 處理內幕消息

Inside information shall be announced as soon as reasonably practicable after it becomes known to the Board and/or is the subject of a decision by the Board in accordance with the Listing Rules. In cases where a decision by the Board is pending or in cases of incomplete negotiations, the Group shall implement the procedures set out in the Policy to maintain the confidentiality of information. Until an announcement is made, the Directors and the Management should ensure that such information is kept strictly confidential. If the confidentiality cannot be maintained, an announcement shall be made as soon as practicable.

1. 董事會在知悉及/或經決議後,將根據 上市規則於合理可行的時間內盡快公佈 內幕消息。若有關事宜仍有待董事會作 出決定或商議尚未結束,本集團將實施 政策內的程序以維持資料之保密。直至 公佈發出前,董事及管理層應確保該資 料絕對保密。若保密不能維持,公佈將 在可行情況下盡快發出。

- Each department shall keep inside information on transactions confidential. If there is a leakage of inside information, they shall inform the Directors, the chief financial officer, who is also the Company Secretary, immediately so that remedial actions, including making an inside information announcement, can be taken at the earliest opportunity.
- 2. 各部門應對內幕消息的交易保密。如該 資料外洩,他們應立即通知董事、財務 總監(亦為公司秘書),以便把握最早時 機,採取補救行動,包括發出內幕消息 的公佈。
- The Group's Finance Department shall keep track of the Group's threshold levels for disclosure pursuant to the size tests and other disclosure requirements under the Listing Rules, so that an announcement can be made as soon as practicable.
- 3. 本集團的財務部將根據上市規則之規模 測試及其他披露規定監控本集團之界線 水平作為披露,因而在可行情況下盡快 發出公佈。

#### Dissemination of Inside Information

# Inside information is announced promptly through the websites of the Stock Exchange (www.hkexnews.hk) and the Company (www.wuling.com.hk). The electronic publication system of the Stock Exchange is the first channel of dissemination of the Group's information before any other channel.

#### 披露內幕消息

內幕消息會及時經聯交所之網站 (www.hkexnews.hk)及本公司之網站 (www.wuling.com.hk)公佈。聯交所之電子 發佈系統為本集團向其他渠道披露消息以外 之優先渠道。

#### SHAREHOLDERS' RIGHTS

# Shareholders should direct their questions about their shareholdings to the Company's Hong Kong branch registrar and transfer office, namely, Tricor Tengis Limited, whose contact details are stated in the section headed "CORPORATE INFORMATION" of this annual report.

Shareholders holding not less than one-tenth of the paid up capital of the Company may deposit a requisition to convene a special general meeting of the Company and state the purpose therefore at the Company's registered office in Bermuda at Victoria Place, 5th Floor, 31 Victoria Street, Hamilton HM 10, Bermuda.

#### 股東權利

股東如對名下持股有任何疑問,應向本公司 之香港股份過戶登記分處卓佳登捷時有限公司提出,其聯絡詳情載於本年報「公司資料」 一節。

持有不少於本公司繳足股本十分一之股東,可提出要求召開本公司股東特別大會,當中訂明大會目的,並提交至本公司百慕達註冊辦事處,地址為Victoria Place, 5th Floor, 31 Victoria Street, Hamilton HM 10, Bermuda。

The Board is welcome to Shareholders for their comments and/or enquiries about the Company. Shareholders who wish to send their comments and/or enquiries to the Board and/or put forward proposal for the Company's consideration at the general meetings of the Company can send their proposal to the Company Secretary at the principal place of business of the Company in Hong Kong as stated in the section headed "CORPORATE INFORMATION" of this annual report.

董事會歡迎股東提出有關本公司的意見及/或查詢。股東如欲向董事會提出意見及/或查詢及/或提出建議以供本公司於本公司股東大會上考慮,則可向本年報「公司資料」一節所述的本公司於香港之主要營業地點之公司秘書寄交其建議書。

Pursuant to bye-law 89 of the Company, if a Shareholder wish to propose a person other than retiring Directors for election as a Director at a general meeting of the Company, the Shareholder should deposit a written notice of nomination which shall be given to the head office of the Company at the within the 7-day period commencing the day after the despatch of the notice of the meeting (or such other period as may be determined and announced by the Directors from time to time). The relevant procedures is posted on the Company's website (www.wuling.com.hk).

根據本公司之公司細則第89條,如欲建議退任董事以外之人士於本公司股東大會選任董事,股東須於寄發有關會議通告翌日開始七日期間或董事不時決定及公佈之該等其他期間,向本公司總辦事處提交書面提名通告。相關手續於本公司網站(www.wuling.com.hk)刊載。

Shareholders may at any time make a request for the Company's information to the extent such information is publicly available.

股東可隨時要求索取本公司之公開資訊。

Corporate communication of the Company did and would be provided to Shareholders in plain language and in both English and Chinese versions to facilitate Shareholder's understanding.

已經及將向股東發放之本公司公司通訊以淺白中、英雙語編寫,以方便股東理解通訊內容。

## COMMUNICATIONS WITH SHAREHOLDERS AND INVESTORS

#### 與股東及投資者之溝通

The Company acknowledges the importance of maintaining effective communication with the Shareholders and the investment community and has adopted communications policy with Shareholders and investors of the Company (the "Communication Policy") that provide ready, equal and timely access to understandable information about the Company. The Communication Policy is posted on the Company's website (www.wuling.com.hk) and reviewed on a regular basis to ensure its effectiveness.

本公司深明與股東及投資界保持有效溝通之重要性,並已採納與股東及本公司之投資者通訊政策(「通訊政策」),確保可隨時取得適時、相同及易於理解之本公司資料。通訊政策於本公司網站(www.wuling.com.hk)刊載,並作定期檢討以確保其成效。

Each general meeting of the Company provides a forum for communication between the Board and the Shareholders. To facilitate enforcement of Shareholders' rights, significant issues, including the election of Directors, are dealt with under separate resolutions at general meetings.

本公司每屆股東大會為董事會與股東提供互相溝通之管道。為協助股東執行權利,重大事項(包括董事選舉)乃於股東大會按獨立決議案處理。

During the year, all of the independent non-executive Directors, namely Mr. Ye Xiang, Mr. Wang Yuben and Mr. Mi Jianguo had attended the Shareholders' meetings held by the Company. Each Director will use his endeavours to attend all future shareholders' meetings of the Company.

年內,全體獨立非執行董事,即葉翔先生、王 雨本先生及米建國先生已曾出席本公司舉行 之股東大會。各董事將盡可能出席未來所有 本公司股東大會。

The chairman of the Board did and would arrange for the chairman and/or member of the Audit Committee together with the external auditor of the Company be available to answer questions about the conduct of the audit, the preparation and content of the auditors' report, the accounting policies and auditor independence and others in each annual general meeting of the Company. Moreover, as for the connected transactions, the continuing connected transactions or any other transactions that are subject to independent Shareholders' approval, the chairman or a member of the independent board committee did and would also be available to answer questions at special general meetings of the Company.

董事會主席已經及將安排審核委員會主席及/或成員連同本公司外聘核數師於本公司每屆股東週年大會上回答有關核數工作、核數師報告之編製及內容、會計政策以及核數師獨立性及其他方面之提問。此外,就關連交易、持續關連交易或須經獨立股東批准的任何其他交易而言,獨立董事委員會主席或成員亦已經及將出席本公司股東特別大會,以回答提問。

Most resolutions would be passed by way of poll at each of the general meeting of the Company. Shareholders who are unable to attend general meetings of the Company can appoint proxies to attend and vote at general meetings of the Company. The chairman of general meetings of the Company or the Company Secretary would provide explanation of the detailed procedures for conducting a poll and then would answer questions (if any) from the Shareholders regarding voting by way of poll. The Company would send notices of the annual general meetings of the Company to the Shareholders at least 20 clear business days before each annual general meeting of the Company and at least 10 clear business days before all other general meetings of the Company.

大部分決議案已將本公司各股東大會上以投票表決方式通過。未能出席本公司股東大會之股東,可委任代表出席本公司股東大會之於會上投票。本公司股東大會之主席或,並會會解釋進行投票表決之詳細程序,本公司會所答股東對投票表決之問題(如有)。本至少20個完整營業日之前,向股東寄發本公司與東大會之通告,而本公司所有其他股東大會則於至少10個完整營業日之前寄發。

Besides, during the year ended 31 December 2022, a special resolution in relation to the adoption of the amended and restated bye-laws of the Company in substitution for and to the exclusion of the then existing bye-laws of the Company was approved by the Shareholders which, inter alia, helped to (i) bring the existing Bye-laws in line with the applicable laws of Bermuda and amendments made to the Listing Rules; (ii) enable the Company to convene and hold electronic general meetings; and (iii) incorporate certain housekeeping amendments. It is considered the amendments would facilitate the participation and communication of the Shareholders in the general meetings of Company. Details of such changes were more fully described in the Company's announcement dated 6 May 2022 and the Company's circular dated 13 May 2022.

The Company's website (www.wuling.com.hk) contains important corporate information, annual and interim reports, announcements and circulars issued by the Company, as well as the respective terms of reference of each Committee and policies to enable the Shareholders and the investor community to have timely access to updated information about the Group.

本公司網站(www.wuling.com.hk)載有重要公司資料、年報及中期報告、本公司刊發之公佈及通函以及各委員會之職責范圍及政策,讓股東及投資者群組及時獲得本集團之最新資料。

The Company continues to enhance communications and relationships with its investors. Designated senior management maintains regular dialogue with institutional investors and analysts to keep them abreast of the Company's developments. Enquiries from investors are dealt with in an informative and timely manner.

本公司將會繼續增強其與投資者之溝通及關係。特別委派之高級管理人員會與機構投資者及分析員保持定期溝通,使彼等知悉本公司之最新發展。本公司亦會適時處理投資者之查詢,並向其提供足夠之資料。

#### **COMPANY SECRETARY**

#### 公司秘書

The Company Secretary is a full-time employee of the Company and has day-to-day knowledge of the Company's affairs. He is reporting to the chairman of the Board. For the year ended 31 December 2022, the Company Secretary has complied with the Listing Rules by taking not less than 15 hours of relevant professional training. All Directors have access to the advice and services of the Company Secretary to ensure the Board procedures, and all applicable law, rules and regulations, are followed.

公司秘書為本公司之全職僱員,對本公司事務擁有日常知識。彼向董事會主席匯報。截至二零二二年十二月三十一日止年度,公司秘書已接受不少於15小時之相關專業培訓,以符合上市規則。全體董事有權要求公司秘書提供意見及服務,以確保董事會程序及所有適用法律、規則及規例均獲得遵守。

#### REPORT OF THE DIRECTORS

#### 董事會報告

The directors of the Company ("Directors") present their annual report and the audited consolidated financial statements of the Company and its subsidiaries (collectively as the "Group") for the year ended 31 December 2022.

本公司董事(「董事」)謹此呈報彼等截至二零 二二年十二月三十一日止年度之本公司及其 附屬公司(統稱「本集團」)年度報告及經審核 綜合財務報表。

#### PRINCIPAL ACTIVITIES

The Company acts as an investment holding company. The activities of its principal subsidiaries are set out in note 41 to the consolidated financial statements of this annual report. There were no significant changes in the nature of the Group's principal activities during the year. Further discussion and analysis of these activities as required by Schedule 5 to the Hong Kong Companies Ordinance (Cap. 622), including a discussion of the principal risks and uncertainties facing the Group and an indication of likely future development in the Group's business, can be found in the sections of "CHAIRMAN'S STATEMENT", "OPERATION REVIEW" and "FINANCIAL REVIEW" set out on pages 2 to 43 of this annual report. These sections form part of this Report of the Directors.

#### 主要業務

本公司為投資控股公司,其主要附屬公司之業務載於本年報綜合財務報表附註41。本集團主要業務之性質於年內並無重大變動。根據第622章香港公司條例附表5所規定,有關該等業務之進一步討論及分析(包括有關本集團所面對主要風險及不明朗因素之討論以及本集團業務未來可能發展之指引)載於本年報第2至43頁「主席報告書」、「經營回顧」及「財務回顧」內。此等章節構成本董事會報告一部分。

#### **RESULTS AND APPROPRIATIONS**

The results of the Group for the year ended 31 December 2022 are set out in the sections of "CONSOLIDATED STATEMENT OF PROFIT OR LOSS AND OTHER COMPREHENSIVE INCOME" of this annual report on pages 155 to 156.

The Directors recommended the payment of a final dividend of HKD0.3 cent (2021: HKD0.3 cent) per ordinary share of the Company (the "Share(s)") for the year ended 31 December 2022 (the "Final Dividend") to the members of the Company (the "Shareholder(s)"), whose names shall be on the register of members of the Company on 23 June 2023, amounting to approximately HKD9,894,000 (equivalent to approximately RMB8,451,000), subject to the approval by the Shareholders in the forthcoming annual general meeting of the Company to be held on Friday, 9 June 2023 (the "2023 AGM").

#### 業績及分配

本集團截至二零二二年十二月三十一日止年度之業績載於本年報第155至156頁之「**綜合** 損益及其他全面收益表」。

董事建議向於二零二三年六月二十三日名列本公司股東名冊之本公司股東(「股東」)派發截至二零二二年十二月三十一日止年度之末期股息(「末期股息」)每股本公司普通股(「股份」)0.3港仙(二零二一年:0.3港仙),合共約9,894,000港元(相當於約人民幣8,451,000元),惟須待於二零二三年六月九日(星期五)舉行之本公司應屆股東週年大會(「二零二三年股東週年大會」)上獲股東批准,方可作實。

#### **CLOSURE OF REGISTER OF MEMBERS**

#### For Attendance of 2023 AGM

The register of members of the Company will be closed from Tuesday, 6 June 2023 to Friday, 9 June 2023 (both dates inclusive) (the "1st Book Close Period"), for the purpose of determining the Shareholders' eligibility to attend and vote at the 2023 AGM and during the 1st Book Close Period no transfer of the Shares will be effected. In order to qualify for attendance of the 2023 AGM, all completed transfer forms accompanied by the relevant share certificates of the Company must be lodged with the Company's branch share registrar, Tricor Tengis Limited, at 17/F., Far East Finance Centre, 16 Harcourt Road, Hong Kong, not later than 4:30 p.m. on Monday, 5 June 2023.

#### For Entitlement to Final Dividend

The register of members of the Company will be closed from Monday, 19 June 2023 to Friday, 23 June 2023 (both days inclusive) (the "2nd Book Close Period"), for the purpose of determining the Shareholders' entitlement to the Final Dividend and during the 2nd Book Close Period no transfer of the Shares will be effected. In order to qualify for entitlement to the Final Dividend, all completed transfer forms accompanied by the relevant share certificates of the Company must be lodged with the Company's branch share registrar, Tricor Tengis Limited, at 17/F., Far East Finance Centre, 16 Harcourt Road, Hong Kong, not later than 4:30 p.m. on Friday, 16 June 2023. Subject to the approval of the Final Dividend by the Shareholders in the 2023 AGM, the dividend warrants of the Final Dividend will be dispatched to the Shareholders on or before 31 July 2023.

#### 暫停辦理股份過戶登記手續

#### 出席二零二三年股東週年大會

本公司將於二零二三年六月六日(星期二)至二零二三年六月九日(星期五)(首尾郡兩期)(首尾郡東及份過戶登記期五)(首個暫停辦理股份過戶登記事續,以會立三年股東週年大會並於會上期來會,於首個暫停辦理股份過戶登記手續。為東東股份過戶登記手續。為東東國年大會,股東週年大會,股東週年大會,股東四時不少前,將所有填妥的過戶表格連記分歲一次的過戶表格連記分歲一次的過戶表格連記分歲一次的過戶表格連記分歲一次的過戶表格連記分歲一次的過戶表格達記入過戶表格達記入時,將所有填妥的過戶表格連記分歲一次的過戶表格達記入時,將所有填妥的過戶表格連記分歲一次的過戶表格達記入時,將所有填妥的過戶表格連記分歲一次的過戶表格達記入時,將所有填妥的過戶表格達記入時,將所有填妥的過戶表格達記入時,將所有填妥可,地址為香港夏慤道16號遠東金融中心17樓。

#### 享有末期股息之權利

#### REPORT OF THE DIRECTORS

#### 董事會報告

#### **DIVIDEND POLICY**

The Directors propose any dividend by the Company in accordance with the dividend policy of the Company ("Dividend Policy") which essential features are summarized below:

#### 股息政策

目的

董事建議本公司根據本公司股息政策(「**股息政策**」)派發任何股息,該政策主要特點概述如下:

#### **Purpose**

The Dividend Policy sets out the principles and guidelines of the Company in relation to the distribution of dividend to the Shareholders

本股息政策載列本公司就分派股息予股東的 原則及指引。

The objective of the Dividend Policy is to reward the Shareholders by sharing a portion of profits/earning, while also ensuring that enough funds are retained for the future growth and prospects of the Company.

本股息政策旨在通過分享部分溢利/盈利以 獎勵股東,同時確保為本公司未來增長和前 景保留足夠資金。

#### Factors when considering the distribution of dividend

The distribution of any dividend by the Company is subject to the discretion of the board of the Directors (the "Board"), which normally did/would take into account of the following factors:

#### 考慮分派股息的因素

本公司之任何股息分派須經董事會(「**董事會**」) 酌情決定,董事會一般考慮以下因素:

- The financial results of the Company;
- Interests of the Shareholders;
- General business conditions and strategies;
- The capital requirements of the Group;
- Contractual restrictions on the payment of dividends by the Company to the Shareholders or by the subsidiaries to the Company, if any;
- Taxation considerations:
- Possible effects on the creditworthiness of the Company;
- Statutory and regulatory restrictions; and
- Any other factors the Board may deem relevant.

There is no assurance that any particular dividend amount, or any dividend at all, will be declared and paid in the future.

- 本公司之財務業績;
- 股東權益;
- 一般商業條件及策略;
- 本集團之資本需求;
- 本公司向股東或附屬公司向本公司派付股息的合約限制(如有);
- 税務考慮因素;
- 對本公司信譽可能產生之影響;
- 法定及規管限制;及
- 董事會可能視為相關之任何其他因素。

概不保證將在將來宣派及派付任何特定股息 金額或任何股息。

#### Provisions with regard to distribution of dividend

# Any distribution of dividend for a financial year shall be subject to the approval by the Shareholders. Shareholders at an annual general meeting of the Company can approve any distribution of final dividend, which should not exceed the amount recommended by the Board.

All of the Shareholders have equal rights to dividend.

Dividend may be distributed in the form of cash and/or in specie of Shares. Any distribution of Shares, however, must be approved by the Shareholders.

The Board may from time to time to declare the special, quarterly and/or interim dividends as appear to the Board to be justified.

#### **RESERVES**

Details of movements in the reserves of the Group during the year are set out in the "CONSOLIDATED STATEMENT OF CHANGES IN EQUITY" of this annual report on pages 159 to 160.

Under the Companies Act of Bermuda (as amended from time to time), contributed surplus is available for distribution to the Shareholders. However, the Company cannot declare or pay a dividend, or make a distribution out of contributed surplus, if:

- a) the Company is, or would after the payment be, unable to pay its liabilities as they become due; or
- b) the realizable value of the Company's assets would thereby be less than the aggregate of its liabilities and its issued share capital and share premium accounts.

#### 有關分配股息的規定

財政年度派付的任何股息分派均須待股東批准。股東於本公司股東週年大會上可批准派發末期股息,惟不可超過董事會建議之金額。

所有股東於股息方面享有同等權利。

股息可以現金及/或股份形式分派。然而,任何股份分派必須經股東批准。

董事會可不時向宣派其認為本公司足以支付的特別、季度及/或中期股息。

#### 儲備

年內,本集團儲備之變動詳情載於本年報第 159至160頁之「綜合權益變動表」。

根據百慕達公司法(經不時修訂),實繳盈餘 可供分派予股東。然而,本公司於以下情況不 得自實繳盈餘宣派或派付股息或作出分派:

- a) 倘本公司現時或於派付後將無法償付其 到期負債;或
- b) 倘本公司資產之可變現價值將因而減至 低於其負債以及其已發行股本及股份溢 價賬之總和。

#### **FINANCIAL SUMMARY**

A summary of the published results and assets and liabilities of the Group for the last five (5) financial years, as extracted from the respective audited consolidated financial statements of the Company is set out below. This summary does not form part of the consolidated financial statements of this annual report:

#### 財務摘要

以下為本集團過去五(5)個財政年度之已刊發業績、資產及負債摘要,乃摘錄自本公司相關經審核綜合財務報表。此摘要並不構成本年報之綜合財務報表之一部分:

		2022 二零二二年 <i>RMB'000</i> 人民幣千元	2021 二零二一年 <i>RMB'000</i> 人民幣千元	2020 二零二零年 <i>RMB'000</i> 人民幣千元	2019 二零一九年 <i>RMB'000</i> 人 <i>民幣千元</i>	2018 二零一八年 <i>RMB'000</i> 人民幣千元
Revenue Profit/(loss) before tax Income tax (expense)/credit	收入 除税前溢利/(虧損) 所得税(開支)/抵免	12,595,607 46,597 (6,559)	14,408,507 (45,914) 54	15,382,213 (25,624) 3,757	14,237,305 (181,894) 15,279	15,120,199 120,734 4,461
Profit/(loss) for the year Profit/(loss) for the year attributable to: Owner of the Company	年內溢利/(虧損) 以下各方應佔年內溢利/(虧損): 本公司擁有人	40,038 22,611	(45,860) (24,148)	(21,867)	(166,615)	125,195 70,673
Non-controlling interests	非控股權益	17,427 40,038	(21,712)	11,536 (21,867)	(42,589) (166,615)	54,522 125,195
Total assets  Total liabilities  Net assets	總資產 總負債 淨資產	15,545,416 (12,665,535) 2,879,881	15,021,524 (12,188,354) 2,833,170	15,403,024 (12,909,988) 2,493,036	15,692,556 (13,387,233) 2,305,323	13,127,161 (10,648,312) 2,478,849
Net assets  Net assets attributable to:  Owner of the Company  Non-controlling interests	以下各方應佔淨資產: 本公司擁有人 非控股權益	1,913,112	1,880,635 952,535	1,474,565	1,310,604	1,443,639
	,,,———————————————————————————————————	2,879,881	2,833,170	2,493,036	2,305,323	2,478,849

#### PROPERTY, PLANT AND EQUIPMENT, RIGHT-OF-USE ASSETS AND INVESTMENT PROPERTIES

The Group revalued its investment properties at the year ended on 31 December 2022. The net decrease in fair value of the investment properties of the Group, which has been charged directly to consolidated income statement of profit or loss and other comprehensive income, amounted to RMB1,745,000 (2021: net decrease of RMB12,543,000).

Details of these and other movements during the year in the property, plant and equipment, right-of-use assets and investment properties of the Group are set out in notes 12, 13 and 14 to the consolidated financial statements of this annual report, respectively.

#### 物業、廠房及設備、使用權資產和 投資物業

本集團於截至二零二二年十二月三十一日止年度重估本集團之投資物業。投資物業公平值淨值減少人民幣1,745,000元(二零二一年:淨減少人民幣12,543,000元),已直接於綜合損益及其他全面收益表扣除。

年內本集團之物業、廠房及設備、使用權資產和投資物業之詳細資料及其他變動分別載於本年報之綜合財務報表附註12、13及14。

## SHARE CAPITAL AND CAPITAL REORGANISATION

Details of movements during the year in the share capital of the Company are set out in note 30 to the consolidated financial statements of this annual report.

At the annual general meeting of the Company held on 16 June 2022 (the "2022 AGM"), the Shareholders passed respective ordinary resolutions in order to simplify the then existing share capital structure of the Company, pursuant to which (i) the then 1,521,400,000 authorised but unissued convertible preference shares of par value HK\$0.001 each of the Company were consolidated into 380,350,000 consolidated convertible preference shares of par value HK\$0.004 each of the Company; and (ii) the consequential 380,350,000 authorised but unissued consolidated convertible preference shares of par value HK\$0.004 each of the Company were reclassified as 380,350,000 ordinary shares of par value HK\$0.004 each of the Company ("Capital Reorganisation"). For further details, please refer to the Company's announcement dated 6 May 2022 and the Company's circular dated 13 May 2022.

## ADOPTION OF AMENDED AND RESTATED BYE-LAWS OF THE COMPANY

At the 2022 AGM, the Shareholders passed a special resolution in relation to the adoption of the amended and restated bye-laws of the Company in substitution for and to the exclusion of the then existing bye-laws of the Company to (i) make consequential amendments upon the abovementioned Capital Reorganisation becoming effective; (ii) bring the existing bye-laws of the Company in line with the applicable laws of Bermuda and amendments made to the Listing Rules; (iii) enable the Company to convene and hold electronic general meetings; and (iv) incorporate certain housekeeping amendments. For further details, please refer to the Company's announcement dated 6 May 2022 and the Company's circular dated 13 May 2022.

#### 股本及股本重組

本公司股本於年內之變動詳情載於本年報之 綜合財務報表附註30。

於本公司二零二二年六月十六日召開的股東,週年大會(「二零二二年股東週年大會」)上,股東通過各項普通決議案以簡化本公司當時現行之股本架構,據此:(i)當時1,521,400,000股本公司每股面值0.001港元的法定但未發行可換股優先股合併為380,350,000股本公司每股面值0.004港元的經合併可換股優先股;及(ii)相應380,350,000股本公司每股面值0.004港元的海為380,350,000股本公司每股面值0.004港元的普通股(「股本重組」)。有關進一步詳情,計參閱本公司日期為二零二二年五月六三日之通函。

#### 採納本公司經修訂及重列之公司 細則

於二零二二年股東週年大會上,股東就採納本公司經修訂及重列之公司細則通過一項特別決議案,以替代及剔除本公司屆時現行之公司細則,以(i)於上述股本重組生效後作出相應修訂:(iii)使本公司現行公司細則與百萬達適用法律及已作修訂之上市規則保持一致;(iii)使本公司能夠召開並舉行電子股東大會;及(iv)納入若干內務修訂。有關進一步詳情,請參閱本公司日期為二零二二年五月十三日之通函。

### UPDATE OF THE USE OF THE NET PROCEEDS FROM FUNDS RAISING EXERCISE IN 2021

#### The Placing and the Subscription of New Shares

On 21 January 2021, the Company, Dragon Hill Development Limited (the "Vendor", a substantial Shareholder and wholly-owned by the late Mr. Lee Shing, former vice chairman of the Board, executive Director and chief executive officer), and Guotai Junan Securities (Hong Kong) Limited (the "Placing Agent") entered into a placing and subscription agreement (the "Placing and Subscription Agreement"), pursuant to which, (a) the Vendor has agreed to appoint the Placing Agent, and the Placing Agent has agreed to act as agent of the Vendor to procure on a best efforts basis Placees (professional, institutional or other investor(s) selected and procured by the Placing Agent, to purchase a total of 223,000,000 existing Shares (the "Placing Shares") beneficially owned by the Vendor and to be sold (the "Placing") pursuant to the Placing and Subscription Agreement at HK\$2.47 per Placing Share (the "Placing Price"); and (b) the Vendor has conditionally agreed to subscribe for, and the Company has conditionally agreed to allot and issue to the Vendor, a total of 223,000,000 new Shares (the "Subscription Shares") to be allotted and issued to the Vendor (equivalent to the number of the Placing Shares) by the Company at the price per Subscription Share payable by the Vendor, which price would be the same as the Placing Price (being HK\$2.47 per Subscription Share, the "Subscription Price" pursuant to the terms and conditions of the Placing and Subscription Agreement (the "Subscription"). The 223,000,000 Placing Shares represented: (a) approximately 7.25% of the total number of Shares in issue as at the date of the Placing and Subscription Agreement; and (b) approximately 6.76% of the enlarged total number of Shares in issue upon the completion of the Subscription.

#### 二零二一年集資活動所得款項淨 額用途更新

#### 配售事項及新股份認購事項

於二零二一年一月二十一日,本公司、主要股 東俊山發展有限公司(「賣方」由前任董事會 副主席、執行董事兼行政總裁李誠先生(已故) 全資擁有)與國泰君安證券(香港)有限公司 (「配售代理」)訂立配售及認購協議(「配售及 認購協議」),據此,(a)賣方同意委任配售代 理,而配售代理同意擔任賣方之代理,以盡力 基準促使承配人(由配售代理挑選及其促成 之專業人士、機構或其他投資者)購買由賣方 實益擁有並將根據配售及認購協議按每股配 售股份2.47港元(「配售價」)予以出售(「配售 事項」)之合共223,000,000股現有股份(「配售 股份」);及(b)賣方已有條件同意認購,而本 公司已有條件同意向賣方配發及發行將由本 公司按賣方應付之每股認購股份價格配發及 發行予賣方之合共223,000,000股新股份(「認 購股份」)(與配售股份數目相同),該價格須 與配售價相同(根據配售及認購協議之條款 及條件,為每股認購股份2.47港元,「認購價」) (「認購事項」)。223,000,000股配售股份相當 於:(a)於配售及認購協議日期已發行股份總 數約7.25%;及(b)認購事項完成後經擴大之 已發行股份總數約6.76%。

Completion of the Placing and the Subscription took place on 26 January 2021 and 1 February 2021, respectively. Upon which, a total of 223,000,000 Placing Shares have been successfully placed at the Placing Price of HK\$2.47 per Placing Share by the Placing Agent to not fewer than six placees pursuant to the terms and conditions of the Placing and Subscription Agreement. Further, as all the conditions of the Subscription have been fulfilled, the Company allotted and issued 223,000,000 Subscription Shares (equal to the number of the Placing Shares successfully placed under the Placing) to the Vendor at HK\$2.47 per Subscription Share on 1 February 2021. The Subscription Shares represented approximately 6.76% of the issued share capital of the Company as enlarged by the allotment and issue of the Subscription Shares.

配售事項及認購事項分別於二零二一年一月二十六日及二零二一年二月一日完成。於完成後,配售代理根據配售及認購協議之條款及條件成功按配售價每股配售股份2.47港元,向不少於六名承配人配售合共223,000,000股配售股份。此外,由於認購事項之所有條件均已達成,本公司於二零二一年二月一日按每股認購股份2.47港元向賣方配發及發行223,000,000股認購股份(相當於根據配售事項成功配售的配售股份數目)。認購股份相當於經配發及發行認購股份擴大後之本公司已發行股本約6.76%。

The net proceeds from the Subscription which amounted to approximately HK\$537.8 million (the "Net Proceeds") be used for the following purposes: (i) an amount of approximately HK\$300 million, representing approximately 55.8% of the net proceeds for the research and development projects of the new model electric logistic vehicles of the Group; (ii) an amount of approximately HK\$95 million, representing approximately 17.7% of the net proceeds for repayment of certain interest-bearing short term borrowings of the Company; and (iii) the remaining balances of approximately HK\$142.8 million, representing approximately 26.5% of the net proceeds for other possible business development or investments in the future when opportunities arise and as working capital and general corporate purposes. The net Subscription Price, after deducting such commission, fees, costs and expenses, was therefore estimated to be approximately HK\$2.41 per Subscription Share. Details of the above issue of the Placing were disclosed in the Company's announcements dated 21 January 2021 and 1 February 2021.

認購事項所得款項淨額(「**所得款項淨額**」)約537,800,000港元用於以下用途:(i)約300,000,000港元,佔所得款項淨額約55.8%,用於本集團新型電動物流車之研發項目:(ii)約95,000,000港元,佔所得款項淨額約55.8%,用於本集團新型電動物流車之研發項目:(ii)約95,000,000港元,佔所得款項淨額約17.7%,用於償還本公司若干計息短期借款;及(iii)餘額約為142,800,000港元,佔所得款項淨額約26.5%,以供日後有機會時作其他可完業務發展或投資,以及作營運資金及企業所途。因此,扣除該等佣金、費用、成認時之業所發。因此,扣除該等佣金、費用、成認時及開支後,估計認購價淨額將約為每股股份2.41港元。有關上述配售事項的詳情,因及完全工學二一年二月一日的公佈。

As at 31 December 2021, approximately HK\$289.8 million of the Net Proceeds had been utilised by the Group in accordance with the intentions as abovementioned.

於二零二一年十二月三十一日,本集團已根據上述擬定用途動用所得款項淨額約289,800,000港元。

#### REPORT OF THE DIRECTORS

#### 董事會報告

#### Update of the Use of the Net Proceeds

On 21 June 2022, the Company made a supplemental announcement ("Supplemental Announcement") to provide an update of the use of Net Proceeds which included certain changes to the intended use of the Net Proceeds which were summarized and updated below:

#### 所得款項淨額用途更新

於二零二二年六月二十一日,本公司作出補充公佈(「補充公佈」),更新了所得款項淨額的用途,其中載有對所得款項淨額擬定用途的若干變動,概述及更新如下:

Intended use of proceeds	Actual use of utilised Net Proceeds 已動用所得款項	Planned allocation of net proceeds 所得款項 淨額的	Utilised amount up to 31 December 2021 截至 二零二一年 十二月三十一日	Utilised amount up to 31 December 2022 截至 二零二二年 十二月三十一日	Note
所得款項擬定用途 	淨額的實際用途 	計劃分配 (HK\$million) (百萬港元)	已動用金額 <i>(HK\$million)</i> <i>(百萬港元)</i>	已動用金額 <i>(HK\$million)</i> <i>(百萬港元)</i>	附註
Research and development projects of the new model electric logistic vehicles ("R&D Projects") of the Group	R & D Projects of Wuling Industrial or 柳州五菱新能源 汽車有限公司 (Liuzhou Wuling New Energy Motors Company Limited*) ("Wuling New Energy")	300.0	174.8	300.0	1
本集團新型電動物流車研發項目 (「 <b>研發項目</b> 」)	五菱工業或柳州五菱新能源汽車 有限公司(「 <b>五菱新能源</b> 」)研發 項目				
Repayment of certain interest- bearing short term borrowings of the Company 償還本公司若干計息短期借款	Repayment of certain interest-bearing short term borrowings of the Company 償還本公司若干計息短期借款	95.0	95.0	95.0	
Other possible business development or investments in the future when opportunities arise and as working capital and general corporate purposes 供日後有機會時作其他可能之業務發展或投資,以及作營運資金及	As part of the capital contribution to Wuling New Energy upon completion of the Capital Increase.  作為於增資完成時對五菱新能源的一部分注資。	57.2	0.0	57.2	2
一般企業用途	Working capital and general corporate purposes 營運資金和一般企業用途	85.6	20.0	85.6	
Total 總計		537.8	289.8	537.8	

<sup>\*</sup> For identification purpose only

Notes:

The related Net Proceeds for the R&D Projects were provided by the Company to Wuling Industrial by way of a term loan, which amount was fully drawn down by Wuling Industrial on 5 March 2021, details of which were disclosed in the Company's announcement dated 19 February 2021. The related amount incurred by Wuling Industrial on the R&D Projects up to 31 December 2021 was RMB144.7 million (equivalent to approximately HK\$174.8 million). As disclosed in the Supplemental Announcement, it is planned that the unutilised Net Proceeds of approximately HK\$125.2 million will be fully utilised on the R&D Projects on or before 31 December 2022 either directly by Wuling Industrial or through 柳州五菱新能源汽車有限公司 (Liuzhou Wuling New Energy Motors Company Limited\*) ("Wuling New Energy") upon completion of the capital injection exercise by the Company and Wuling Industrial in Wuling New Energy ("Capital Increase") pursuant to the capital increase agreement dated 31 March 2022 entered into among the Company, 廣西汽車集團有限公司 (Guangxi Automobile Holdings Limited\*), Wuling Industrial and Wuling New Energy (subject to satisfaction of conditions precedent therein), details of which were disclosed in the Company's announcement dated 31 March 2022 and the Company's circular dated 7 June 2022. As disclosed in the said announcement and circular, the Company intends to forge a new energy vehicle business segment by investing in Wuling New Energy, whose principal businesses include, among others, research and development, manufacture and sale of new energy vehicles in the PRC. By way of Capital Increase in Wuling New Energy, such unutilised Net Proceeds will still be applied by the Company for the purpose of R&D Projects using Wuling New Energy as a platform. As at 31 December 2022, the balances out of the Net Proceeds earmarked for this purpose had been fully

2. As disclosed in the Supplemental Announcement, the Company intended to apply RMB55.6 million (equivalent to approximately HK\$65.6 million) as part of its capital contribution to Wuling New Energy upon completion of the Capital Increase. As at 31 December 2022, the balances out of the Net Proceeds earmarked for this purpose had been fully utilized.

#### 附註:

本公司以定期貸款的方式向五菱工業提供用 於研發項目的相關所得款項淨額,五菱工業 已於二零二一年三月五日悉數提取有關金額, 有關詳情披露於本公司日期為二零二一年二 月十九日的公佈。截至二零二一年十二月 三十一日, 五菱工業就研發項目產生的相關 金額為人民幣144,700,000元(相當於約 174,800,000港元)。誠如補充公佈所披露,計 劃未動用所得款項淨額約125,200,000港元, 將由五菱工業於二零二二年十二月三十一日 或之前直接地或根據本公司、廣西汽車集團 有限公司、五菱工業與柳州五菱新能源汽車 有限公司(「五菱新能源」)所訂立日期為二 零二二年三月三十一日的增資協議由本公司 及五菱工業對五菱新能源完成注資(「增資」) (須達成其中的先決條件)(有關詳情披露於 本公司日期為二零二二年三月三十一日的公 佈及本公司日期為二零二二年六月七日的通 函)後透過五菱新能源,悉數用於研發項目。 誠如上述公佈及通函所披露,本公司擬通過 投資五菱新能源,打造新能源汽車業務板塊, 其主要業務包括(其中包括)在中國研發、製 造及銷售新能源汽車。該等未動用所得款項 淨額將仍由本公司以向五菱新能源增資方式, 用於以五菱新能源為平台的研發項目。於二 零二二年十二月三十一日,計劃用於此用途 的所得款項淨額結餘已悉數動用。

該如補充公佈所披露,本公司擬使用人民幣 55,600,000元(相當於約65,600,000港元), 作為於增資完成時對五菱新能源的一部分注 資。於二零二二年十二月三十一日,計劃用 於此用途的所得款項淨額結餘已悉數動用。

utilized.

<sup>\*</sup> For identification purpose only

#### REPORT OF THE DIRECTORS

#### 董事會報告

### PURCHASE, REDEMPTION AND SALE OF LISTED SECURITIES OF THE COMPANY

Neither the Company, nor any of its subsidiaries has purchased, redeemed or sold any of the Company's listed securities during the year ended 31 December 2022 (2021: Nil).

#### **PRE-EMPTIVE RIGHTS**

There are no provisions for the pre-emptive rights under the Company's bye-laws or the laws in Bermuda which would oblige the Company to offer new Shares on a prorata basis to the current Shareholders.

#### **EQUITY-LINKED AGREEMENT**

No equity-linked agreement was entered into during the year ended 31 December 2022, save for the share options disclosed in the paragraph "SHARE OPTION SCHEME" disclosed below and others, if any, disclosed in this annual report.

#### **BORROWINGS**

Details of the bank borrowings of the Group are set out in note 27 to the consolidated financial statements of this annual report.

#### MAJOR CUSTOMERS AND SUPPLIERS

During the year ended 31 December 2022, the aggregate sales attributable to the Group's largest customer and five (5) largest customers taken together accounted for respectively 47.9% (2021: 43.8%) and 55.9% (2021: 52.7%) of the Group's total revenue for the year.

The aggregate purchases attributable to the Group's largest supplier and the five (5) largest suppliers taken together accounted for respectively 21.4% (2021: 24.0%) and 35.4% (2021: 38.8%) of the Group's total purchases for the year.

#### 購買、贖回及出售本公司之上市證 券

截至二零二二年十二月三十一日止年度,本公司或其任何附屬公司概無購買、贖回或出售本公司任何上市證券(二零二一年:無)。

#### 優先購買權

本公司之公司細則或百慕達法例並無有關優 先購買權之規定,而使本公司必須按比例向 現有股東提呈新股份。

#### 股權掛鈎協議

除下文「**購股權計劃**」一段披露的購股權以及 於本年報內披露之其他協議(如有)外,截至 二零二二年十二月三十一日止年度概無訂立 任何股權掛鈎協議。

#### 借貸

本集團銀行借貸之詳情載於本年報之綜合財 務報表附註27。

#### 主要客戶及供應商

於截至二零二二年十二月三十一日止年度,來自本集團最大及五(5)大客戶之總銷售額合共分別佔本集團年內總收入47.9%(二零二一年:43.8%)及55.9%(二零二一年:52.7%)。

來自本集團最大及五(5)大供應商之總採購額 合共分別佔本集團年內總採購額21.4%(二零 二一年:24.0%)及35.4%(二零二一年: 38.8%)。

上汽通用五菱汽車股份有限公司 SAIC-GM-Wuling Automobile Co., Ltd.\* ("SGMW"), in which, 廣西汽車集團有限公司 ("廣西汽車") Guangxi Automobile Holdings Limited\* ("Guangxi Automobile"), the ultimate controlling Shareholder, holds 5.8% of its registered capital, was the Group's largest customer and largest supplier for the year ended 31 December 2022.

由最終控股股東廣西汽車集團有限公司(「**廣西汽車**」)持有其5.8%註冊資本之上汽通用五菱汽車股份有限公司(「**上汽通用五菱**」)為本集團截至二零二二年十二月三十一日止年度之最大客戶及最大供應商。

Other than as disclosed above, none of the Directors, their close associates or, so far as the Directors are aware, any Shareholder who owns more than 5% of the issued share capital of the Company has any interests in any of the aforesaid top five (5) customers and/or suppliers of the Group for the year.

除上文所披露者外,據董事所知,並無董事、 彼等之緊密聯繫人或擁有本公司已發行股本5% 以上之任何股東年內於本集團上述任何五(5) 大客戶及/或供應商中擁有任何權益。

#### **DIRECTORS**

The Directors during the year and up to the date of this report are:

#### **Executive Directors**

Mr. Yuan Zhijun (Chairman)

Mr. Yang Jianyong Mr. Wei Mingfeng

#### Non-Executive Director

Mr. Li Zheng

(appointed on 24 August 2022)

#### **Independent Non-Executive Directors**

Mr. Ye Xiang Mr. Wang Yuben Mr. Mi Jianguo

#### **Past Executive Director**

Mr. Lee Shing (passed away on 23 January 2022)

The biographical details of the current Directors are set out on pages 45 to 48 of this annual report.

With the deepest condolence, Mr. Lee Shing, former vice-chairman of the Board, chief executive officer and executive Director, passed away on 23 January 2022. Mr. Li Zheng, who is the brother of the late Mr. Lee Shing, was appointed as a non-executive Director on 24 August 2022.

#### 董事

年內及直至本報告日期之董事如下:

#### 執行董事

袁智軍先生(主席) 楊劍勇先生 韋明鳳先生

#### 非執行董事

李正先生

(於二零二二年八月二十四日獲委任)

#### 獨立非執行董事

葉翔先生 王雨本先生 米建國先生

#### 前執行董事

李誠先生(於二零二二年一月二十三日身故)

所有現任董事之履歷詳情載於本年報第45至 48頁。

前任董事會副主席、行政總裁兼執行董事李 誠先生於二零二二年一月二十三日辭世,我 們對此深表哀悼。李正先生為李誠先生(已故) 的胞兄,於二零二二年八月二十四日獲委任 為非執行董事。

<sup>\*</sup> For identification purpose only

Pursuant to the Company's bye-laws and/or the Listing Rules at each annual general meeting of the Company not less than one-third of the Directors (including those appointed for a specific term) for the time being shall retire from the Board by rotation and each Director shall be subject to retirement by rotation at least once every three years at the conclusion of annual general meeting of the Company after he was last elected or re-elected in the general meeting of the Company (i.e. the term of appointment of all Directors, including the non-executive Directors, is effectively three years) and each Director appointed to fill a casual vacancy or as an additional Director by the Board is subject to re-election by the Shareholders at the first general meeting of the Company following his appointment.

根據本公司之公司細則及/或上市規則,至少 三分之一在任董事(包括以特定任期委聘的 董事)須於本公司每屆股東週年大會上從董事 會輪值退任,惟各董事須由彼上次於本公司 股東大會當選或重選後至少每三年一次於本 公司股東週年大會結束時輪值退任(即全體 董事(包括非執行董事)之任期實際上為三 年),而獲董事會委任以填補臨時空缺或出任 增補位置之各董事均須於彼獲委任後舉行之 本公司首屆股東大會上獲股東重選連任。

Besides, for independent non-executive Director who has served the Company for more than nine years, his further appointment will be subject to a separate resolution to be approved by the Shareholders at the annual general meeting of the Company and the papers to the Shareholders accompanying the reasons why the Board believes he is still independent and should be re-elected.

此外,若獨立非執行董事在本公司在任超過 九年,彼獲續任須以獨立決議案方式由股東 於本公司股東週年大會上通過,方可作實,向 股東發出之文件將載有該決議案及董事會認 為彼仍屬獨立人士並應獲重選連任之理由。

In accordance with the Company's bye-law 99(B) of the Company, Mr. Wei Mingfeng, being executive Director and Mr. Ye Xiang, being independent non-executive Director, will retire from the Board by rotation at the conclusion of the 2023 annual general meeting of the Company to be held on Friday, 9 June 2023 ("2023 AGM") and, being eligible, offer themselves for re-election at the 2023 AGM.

根據本公司之公司細則第99(B)條,執行董事 章明鳳先生及獨立非執行董事葉翔先生須於 二零二三年六月九日(星期五)舉行的本公司 二零二三年股東週年大會(「二零二三年股東 週年大會」)結束時輪值退任董事會,彼等符 合資格並願意在二零二三年股東週年大會上 重選連任。

Besides, in accordance with the Company's bye-law 91, Mr. Li Zheng, duly appointed as a non-executive Director by the Board with the recommendation from Nomination Committee to fill the causal vacancy on 24 August 2022, will also retire from the Board as Director at the 2023 AGM, who being eligible, offer himself for re-election as Director by a separate resolution to be passed by the Shareholders at the 2023 AGM.

此外,經提名委員會推薦,董事會於二零二二年八月二十四正式委任李正先生為非執行董事以填補臨時空缺,而根據本公司之公司細則第91條,彼將於二零二三年股東週年大會上退任董事會董事,並符合資格且願意於二零二三年股東週年大會上由股東通過單獨決議案重選為董事。

The above proposed re-elections of all retiring Directors at the 2023 AGM have been approved by the Nomination Committee and the Board accordingly. 上述於二零二三年股東週年大會重選所有退任董事之建議已獲提名委員會及董事會批准。

For the year ended 31 December 2022, the Company has received from each of its independent non-executive Director, the respective written annual confirmation of independence pursuant to Rule 3.13 of the Listing Rules and the Board and the Nomination Committee has considered and agreed all independent non-executive Directors are independent in accordance with the independence guidelines set out in the Listing Rules.

截至二零二二年十二月三十一日止年度,本公司已接獲各獨立非執行董事根據上市規則第3.13條發出之年度獨立性書面確認書,且董事會及提名委員會認為,根據上市規則所載之獨立性指引,同意全體獨立非執行董事均為獨立人士。

### DIRECTORS' AND SENIOR MANAGEMENT'S EMOLUMENT

# Details of the Directors' and senior management's emolument disclosed on a named basis and/or by band, respectively, are set out in notes 8 and 9 to the consolidated financial statements of this annual report.

#### **DIRECTORS' SERVICE CONTRACTS**

The Company has entered into service contracts with all of the four non-executive Directors (including three (3) independent non-executive Directors) for a specific term of three (3) years who are also required to retire from the Board by rotation at the annual general meeting of the Company and then re-election by the Shareholders in the same meeting at least once every three years in accordance with the Company's bye-laws and the Listing Rules.

No retiring Director (Mr. Wei Mingfeng, Mr. Ye Xiang and Mr. Li Zheng) being proposed for re-election at the 2023 AGM has a service contract with the Company which is not determinable by the Company within one year without payment of compensation (other than statutory compensation).

#### MANAGEMENT CONTRACT

No contract concerning the management and administration of the whole or any substantial part of the business of the Company was entered into or existed during the year.

#### 董事及高級管理層酬金

分別按實名基準及/或酬金範圍披露之董事及高級管理層酬金詳情載於本年報之綜合財務報表附註8及9。

#### 董事服務合約

本公司已與全部四名非執行董事(包括三(3)名獨立非執行董事)訂立特定任期為三(3)年之服務合約,惟彼等須按照本公司之公司細則及上市規則最少每三年於本公司股東週年大會上輪值退任董事會一次並其後於同一大會上獲股東重選連任。

本公司並無與將於二零二三年股東週年大會 上建議重選之退任董事(韋明鳳先生、葉翔先 生及李正先生)訂有任何不可被本公司於一年 內終止而毋須作出賠償(法定賠償除外)之服 務合約。

#### 管理合約

年內·概無任何有關本公司全部或任何主要 部分業務之管理及行政事宜之合約獲訂立或 存在。

### REPORT OF THE DIRECTORS

#### 董事會報告

#### DIRECTORS' INTERESTS IN SHARES, UNDERLYING SHARES AND DEBENTURES

At 31 December 2022, the interests of the Directors and their associates in the shares, underlying shares and debentures of the Company or any of its associated corporations (within the meaning of Part XV of the Securities and Futures Ordinance ("SFO")), as recorded in the register maintained by the Company pursuant to Section 352 of the SFO, or as otherwise notified to the Company and the Stock Exchange pursuant to the Model Code for Securities Transactions by Directors of Listed Issuers (the "Model Code"), contained in Appendix 10 of the Listing Rules were as follows:

#### 董事於股份、相關股份及債券之權 益

於二零二二年十二月三十一日,按本公司根據證券及期貨條例(「證券及期貨條例」)第352條規定存置之登記冊所記錄,或根據上市規則附錄10所載上市發行人董事進行證券交易的標準守則(「標準守則」)另行知會本公司及聯交所,董事及其聯繫人於本公司或其任何相聯法團(定義見證券及期貨條例第XV部)之股份、相關股份及債券中之權益如下:

#### **Long Positions**

好倉

Name of Director 董事姓名	Capacity 身份	Number of Shares/Share Options# held 所持股份/ 購股權#數目	Approximate % of the total number of Shares in issue* 所佔已發行股份 總數概約百分比*
Mr. Yuan Zhijun 袁智軍先生	Beneficial owner 實益擁有人	3,000,000	0.09%
Mr. Ye Xiang 葉翔先生	Beneficial owner 實益擁有人	1,030,300	0.03%
Mr. Wei Mingfeng 韋明鳳先生	Beneficial owner 實益擁有人	270,000	0.01%

- The percentage has been adjusted (if any) based on the total number of Shares in issue as at 31 December 2022 (i.e. 3,298,161,332 Shares).
- 有關百分比已根據於二零二二年十二月 三十一日之已發行股份總數(即 3,298,161,332股股份)作出調整(如 有)。

Save as disclosed above, none of the Directors nor their associates had any other interests or short positions in any shares, underlying shares or debentures of the Company or any of its associated corporations as at 31 December 2022 which had been entered in the register kept by the Company pursuant to Section 352 of the SFO or as otherwise notified to the Company and the Stock Exchange pursuant to the Model Code.

除上文所披露者外,於二零二二年十二月三十一日,各董事或其聯繫人於本公司或其任何相聯法團之任何股份、相關股份或債券中,概無任何須記錄於本公司根據證券及期貨條例第352條存置之登記冊內或須根據標準守則另行知會本公司及聯交所之任何其他權益或淡倉。

<sup>\*</sup> For identification purpose only

## DIRECTORS' RIGHTS TO ACQUIRE SHARES AND DEBENTURES

As at 31 December 2022, the number of outstanding share options granted by the Company to the Directors under the 2022 Share Option Scheme (defined below) to subscribe for Shares, as recorded in the register required to be kept under Section 352 of the SFO or as otherwise notified to the Company and the Stock Exchange pursuant to the Model Code is set out in the section headed "Share Option Scheme" of this report of Directors.

Apart from the aforesaid, at no time during the year ended 31 December 2022 was the Company, its subsidiaries, its fellow subsidiaries or its holding companies a party to any arrangement to enable the Directors to acquire benefits by means of the acquisition of shares in, or debentures of, the Company or any other body corporate.

# DIRECTORS' MATERIAL INTEREST IN TRANSACTIONS, ARRANGEMENTS OR CONTRACTS OF SIGNIFICANCE

Save as disclosed under the section headed "CONNECTED AND CONTINUING CONNECTED TRANSACTIONS" in this Report of the Directors from pages 115 to 140, no transaction, arrangement or contract of significance in relation to the Group's business to which the Company or any of its subsidiaries, its fellow subsidiaries or its holding companies was a party or were parties and in which Director(s), their associates or any entities connected with a Director or their associates had a material interest, whether directly or indirectly, subsisted at the end of the year or any time during the year.

#### 董事購買股份及債券之權利

於二零二二年十二月三十一日,本公司根據二零二二年購股權計劃(定義見下文)向董事授出以認購記錄於按證券及期貨條例第352條須存置的登記冊或根據標準守則須知會本公司及聯交所的股份的未行使購股權數目載於董事會報告「購股權計劃」一節。

除上文所述外,於截至二零二二年十二月三十一日止年度內任何時間,本公司、其附屬公司、其同系附屬公司或其控股公司概無訂立任何安排,致使董事可透過購買本公司或任何其他法人之股份或債券而獲利。

#### 董事於重大交易、安排或合約之重 大權益

除本董事會報告第115至140頁「關連及持續 關連交易」一節所披露者外,本公司或其任何 附屬公司、其同系附屬公司或其控股公司概 無訂立與本集團業務有關且董事、其聯系人 或與董事關連的實體或其聯系人於當中擁有 重大權益(不論直接或間接)且於年終或年內 任何時間仍然生效之重大交易、安排或合約。

#### **SHARE OPTION SCHEME**

The Company has a share option scheme which was adopted on 10 November 2021 ("Adoption Date") ("Share Option Scheme") whereby the directors of the Company are authorised, at their discretion, to invite employees of the Group, including directors of any company in the Group, but exclusive of any independent non-executive director, external director and any shareholder (or beneficial owner) holding 5% or more of the issued share capital of the Company, or the spouse, any parent, child or other associate of such shareholder (or beneficial owner) to take up options at nil consideration to subscribe for shares of the Company. The purpose of the scheme are (i) to recognize and acknowledge the contributions or potential contributions made or to be made by the participants to the Group; (ii) to motivate the participants to optimize their performance and efficiency for the benefit of the Group; (iii) to maintain or attract business relationship with the participants whose contributions are or may be beneficial to the growth of the Group; and (iv) to establish a benefit sharing and risk sharing mechanism among the shareholders, the Company and the participants to all together pay more attention to long term development of the Company.

The terms and conditions of the Share Option Scheme and the granting of share options of the Company ("Share Options") under the Share Option Scheme are more fully described in the circular of the Company dated 21 October 2021 and a summary of the 2021 Share Option Scheme and its movement for the year ended 31 December 2022 is set out below and in note 31 to consolidated financial statements of this annual report.

#### 購股權計劃

本公司於二零二一年十一月十日(「採納日期」) 採納了一項購股權計劃(「購股權計劃」),據 此,本公司的董事被授權酌情邀請本集團的 員工,包括本集團任何公司的董事,上述兩類 人士不包括任何獨立非執行董事、任何外部 董事及任何持有本公司已發行股本5%或以上 的股東(或實益擁有人)或其配偶、父母、子 女或其他聯繫人,以無償方式接受購股權,認 購本公司的股份。該計劃旨在(i) 嘉許及表揚 參與者曾經或將會對本集團作出的貢獻或潛 在貢獻; (ii) 鼓勵參與者爭取最佳表現及效率, 使本集團獲益; (iii) 維持或吸引其貢獻對或可 能對本集團發展有利的參與者的業務關係; 及(iv)在股東、本公司及參與者之間建立利益 共享與風險共擔機制,以便共同關注本公司 的長遠發展。

購股權計劃的條款及條件以及根據購股權計劃授出本公司購股權(「購股權」)的詳情於本公司日期為二零二一年十月二十一日的通函更充分地描述,而二零二一年購股權計劃的概要及其截至二零二二年十二月三十一日止年度之變動載於下文及本年報綜合財務報表附註31。

			Number of Share Options 購股權數目				
Name and category of option holders	Date of grant	Exercise Price per Share	Outstanding as at 01/01/2022 於二零二二年	Granted	Lapsed/ Cancelled	Outstanding as at 31/12/2022 於二零二二年	Exercise Period
購股權持有人 姓名及類別	授出日期	每股行使價	一月一日 未行使	已授出	已失效/ 已註銷	十二月三十一日 未行使	行使期
Director 董事							
Mr. Wei Mingfeng 韋明鳳先生	10/12/2021 二零二一年十二月十日	HKD1.93 1.93港元	100,620	-	(100,620)	-	А
+ /Jrm/0 ±	10/12/2021 二零二一年十二月十日	HKD1.93 1.93港元	100,620	-	(100,620)	-	В
	10/12/2021 二零二一年十二月十日	HKD1.93 1.93港元	134,160	-	(134,160)	-	С
Sub-total 小計			335,400	-	(335,400)	-	•
Employees 僱員							-
Under continuous contracts	10/12/2021 二零二一年十二月十日	HKD1.93 1.93港元	24,941,460	-	(24,941,460)	-	А
根據持續合約	10/12/2021 二零二一年十二月十日	HKD1.93 1.93港元	24,941,460	-	(6,487,290)	18,454,170	В
	10/12/2021 二零二一年十二月十日	HKD1.93 1.93港元	33,255,280	-	(8,649,720)	24,605,560	С
Sub-total 小計			83,138,200	-	(40,078,470)	43,059,730	-
Total 總計			83,473,600	-	(40,413,870)	43,059,730	

#### Exercise period:

A. From the first trading day after the second-year anniversary (24-month) of the Grant Date to the last trading day within the third-year anniversary (36-month) of the date of completion of registration, 30% of the total number of Share Options granted to each grantee shall be vested and exercisable. Included a number of 18,454,170 Share Options were lapsed as the specific performance targets (i.e., in respect of the financial year ended 31 December 2022) were not satisfied.

#### 行使期:

A. 自授出日期的第二週年(24個月)後第一個交易日起至完成登記之日起第三週年(36個月)內的最後交易日,應歸屬及行使已向每位承授人授出的購股權總數的30%。包括數目為18,454,170之購股權因特定表現目標(即有關於截至二零二二年十二月三十一日止財政年度)未能滿足而致失效。

#### 董事會報告

- B. From the first trading day after the third-year anniversary (36-month) of the Grant Date to the last trading day within the fourth-year anniversary (48-month) of the date of completion of registration, 30% of the total number of Share Options granted to each grantee shall be vested and exercisable (excluding the Share Options which have already been vested and exercised).
- B. 自授出日期的第三週年(36個月)後第 一個交易日起至完成登記之日起第四週 年(48個月)內的最後交易日,應歸屬及 行使已向每位承授人授出的購股權總數 的30%(不包括已歸屬及行使的購股 權)。
- C. From the first trading day after the fourth-year anniversary (48-month) of the Grant Date to the last trading day within the fifth-year anniversary (60-month) of the date of completion of registration, 40% of the total number of Share Options granted to each grantee shall be vested and exercisable (excluding the Share Options which have already been vested and exercised).
- C. 自授出日期的第四週年(48個月)後第一個交易日起至完成登記之日起第五週年(60個月)內的最後交易日·應歸屬及行使已向每位承授人授出的購股權總數的40%(不包括已歸屬及行使的購股權)。

#### Notes:

#### 附註:

- On 10 December 2021, a total number of 86,425,300 Share Options, representing approximately 2.26% of the issued share capital of the Company on the date of grant ("Grant Date") were granted to the executive Director, Mr. Wei Mingfeng and a number of 834 employees of the Group, in which a number of 83,473,600 Share Options were subsequently accepted by the grantees during the period from 14 December 2021 to 7 January 2022, and a number of 2,951,700 Share Options were not accepted and deemed to be cancelled.
- 1. 於二零二一年十二月十日,合共86,425,300份購股權(佔本公司於授出日期(「**授出日期**」)的已發行股本約2.26%)已授予執行董事韋明鳳先生及本集團834名僱員,其中83,473,600份購股權其後已於二零二一年十二月十四日至二零二二年一月七日止期間獲承授人接納,而2,951,700份購股權並未獲接納並被視為註銷。
- 2. The Share Options were granted at an exercise price of HK\$1.93 per Share, which was determined with reference to the highest of: (i) HK\$1.93, being the closing price of the Shares on the date of grant ("Grant Date"); and (ii) HK\$1.814, being the average closing price of the Shares on the five (5) trading days prior to the Grant Date.
- 2. 購股權已按行使價每股股份1.93港元授出, 乃參考以下價格的最高者釐定:(i)1.93港元, 即於授出日期(「**授出日期**」)股份收市價:及 (ii)1.814港元,即股份於授出日期前五(5)個 交易日的平均收市價。
- The closing price of the Shares immediately before the Grant Date was HK\$1.93.
- 3. 股份緊接授出日期前收市價為1.93港元。
- 4. During the year ended 31 December 2022, no Share Options were being granted or exercised and a total number of 21,959,700 Share Options, including 335,400 Share Options granted to the executive Director, Mr. Wei Mingfeng were lapsed or cancelled due to resignation and/ or redesignation of employment.
- 4. 於截至二零二二年十二月三十一日止年度,概無授出或行使購股權,合計21,959,700份購股權(包括授予執行董事韋明鳳先生的335,400份購股權)因離職或職位調動而致失效或註銷。

# SUBSTANTIAL SHAREHOLDERS' INTERESTS AND SHORT POSITIONS IN SHARES AND UNDERLYING SHARES OF THE COMPANY

## 主要股東於本公司股份及相關股份之權益及淡倉

The register of substantial Shareholders maintained by the Company pursuant to Section 336 of the SFO shows that, as at 31 December 2022, the following Shareholders had notified the Company of their relevant interests in the issued share capital of the Company:

本公司根據證券及期貨條例第336條存置之主要股東登記冊顯示,於二零二二年十二月三十一日,下列股東已向本公司知會彼等於本公司已發行股本中之有關權益:

#### Long positions 好倉

Name of Shareholder 股東姓名/名稱	Capacity 身份	Nature of interest 權益性質	Number of Shares 股份數目	Approximate % of the total number of Shares in issue <sup>#</sup> 佔已發行股份總數 之概約百分比 <sup>#</sup>
Dragon Hill <sup>(Note 1)</sup> 俊山 <sup>(附註1)</sup>	Beneficial owner (Note 1) 實益擁有人( <i>附註1</i> )	Corporate 公司	356,622,914	10.81%
Mr. Lee Shing (deceased) (" <b>Mr Lee</b> ") 李誠先生(已故)(「 <b>李先生</b> 」)	Interest in controlled corporation (Note 1) 受控制公司之權益 <sup>附註1)</sup>	Corporate 公司	356,622,914	10.81%
子成儿工(□以八' <b>子儿工</b> ])	Beneficial owner (Note 2) 實益擁有人 <sup>(附註2)</sup>	Personal 個人	4,636,350	0.14%
	Interest held by spouse (Note 2) 配偶所持權益 <sup>附註2)</sup>	Family 家族	2,472,720	0.08%
		Sub-total 小計	363,731,984	11.03%
Ms. Kwan To Yin (Note 3)	Interest in controlled corporation (Note 4)	Corporate	356,622,914	10.81%
關度延女士(附註3)	受控制公司之權益 <sup>附註4)</sup> Beneficial owner <sup>(Note 5)</sup> 實益擁有人 <sup>(附註5)</sup>	公司 Personal 個人	2,472,720	0.08%
	Interest held by spouse (Note 6) 配偶所持權益 <sup>附註6)</sup>	Family 家族	4,636,350	0.14%
		Sub-total 小計	363,731,984	11.03%

#### 董事會報告

Name of Shareholder 股東姓名/名稱	Capacity 身份	Nature of interest 權益性質	Number of Shares 股份數目	Approximate % of the total number of Shares in issue* 佔已發行股份總數 之概約百分比*
放米姓石/ 石傳	<b>3</b> 70	推 <b>应</b> [[月	放 切 数 日	之例約日月11
Wuling Motors (Hong Kong) Holdings Limited ( <b>"Wuling HK"</b> ) <sup>(Note 7)</sup>	Beneficial owner	Corporate	1,864,698,780	56.54%
五菱(香港)控股有限公司 (「 <b>五菱香港</b> 」) <sup>(附註7)</sup>	實益擁有人	公司		
Wuling Motors (Hong Kong) Company Limited (" <b>Wuling Motors</b> ") <sup>(Note 7)</sup>	Interest in controlled corporation	Corporate	1,864,698,780	56.54%
五菱汽車(香港)有限公司 (「 <b>五菱汽車</b> 」) <sup>(附註7)</sup>	受控制公司之權益	公司		
廣西汽車集團有限公司 Guangxi Automobile Holdings Limited * ("Guangxi Automobile") <sup>(Note 7)</sup>	Interest in controlled corporation	Corporate	1,864,698,780	56.54%
廣西汽車集團有限公司 (「 <b>廣西汽車</b> 」) <sup>(附註7)</sup>	受控制公司之權益	公司		

Notes: 附註:

- The late Mr. Lee Shing was a former executive Director and was beneficially interested in 356,622,914 Shares, whose interests were held by Dragon Hill Development Limited ("Dragon Hill"), a company wholly owned by the late Mr. Lee Shing. The late Mr. Lee Shing was also the sole director of Dragon Hill.
- 1. 李誠先生(已故)為前執行董事·於其全資擁有之公司俊山發展有限公司(「**俊山**」)所持有權益之356,622,914股股份中擁有實益權益。李誠先生(已故)亦為俊山的唯一董事。
- These represent the Shares held by the late Mr. Lee Shing and his spouse, Ms. Kwan To Yin, as beneficial owners, respectively.
- 2. 表示該等股份分別由李誠先生(已故)及其配 偶關度延女士持有·彼等均為實益擁有人。
- 3. Ms. Kwan To Yin, spouse of the late Mr. Lee Shing, reported as having interests in the Shares held by Dragon Hill and the late Mr. Lee Shing, as being herself appointed as administratrix of the estate of the late Mr. Lee pursuant to the Letters of Administration Ad Colligenda Bona granted on 4 August 2022.
- 3. 李誠先生(已故)之配偶關度延女士根據二零 二二年八月四日授予的為收存財產而授予的 遺產管理書(Letters of Administration Ad Colligenda Bona)獲委任為李先生(已故) 之遺產管理人,故彼於俊山及李誠先生(已故) 持有之股份中擁有權益。
- This represents the same parcel of Shares held by Dragon Hill as referred in Note 1 above.
- 4. 指上文附註1所述俊山持有的同一批股份。

<sup>\*</sup> For identification purpose only

- This represents the same parcel of Shares held by Ms. Kwan To Yin as referred in Note 2 above.
- This represents the same parcel of Shares held by the late Mr. Lee Shing as referred in Note 2 above.
- 7. The entire issued share capital of Wuling HK is currently held by Wuling Motors, whereas the entire issued share capital of Wuling Motors is currently held by Guangxi Automobile. Accordingly, Wuling Motors and Guangxi Automobile are deemed to be interested in the Shares in which Wuling HK is interested under the SFO. Mr. Yuan Zhijun and Mr. Yang Jianyong, both of them executive Director, are also directors of Wuling HK, Wuling Motors and Guangxi Automobile. Mr. Wei Minfeng, an executive Director, is also a senior executive of Guangxi Automobile.
- Other than as disclosed above, as at 31 December 2022, the Company has not been notified of any other relevant interests and short position in the shares and underlying shares of the Company or any of its associated corporation, which had been recorded in the register required to be kept under section 336 of the SFO.

## CODE FOR SECURITIES TRANSACTIONS BY DIRECTORS

The Company has adopted its own code of conduct regarding directors' dealings in the Company's securities (the "Own Code") on terms no less exacting than the Model Code, The Directors have confirmed they have complied with the Own Code and the Model Code throughout the year ended 31 December 2022.

- 5. 指上文附註2所述關度延女士持有的同一批 股份。
- 6. 指上文附註2所述李誠先生(已故)持有的同一批股份。
- 7. 五菱香港全部已發行股本現時由五菱汽車持 有,而五菱汽車全部已發行股本現時則由廣 西汽車持有。故此,五菱汽車及廣西汽車根 據證券及期貨條例被視作於五菱香港擁有權 益之股份中擁有權益。袁智軍先生和楊劍勇 先生(均為執行董事)亦為五菱香港、五菱汽 車和廣西汽車之董事。執行董事韋明鳳先生 亦為廣西汽車高級行政人員。

除上文所披露者外,於二零二二年十二月三十一日,本公司並無獲知會已記錄於根據證券及期貨條例第336條存置之登記冊內之本公司或其任何相聯法團股份及相關股份中任何其他有關權益及淡倉。

#### 董事進行證券交易之守則

本公司已就董事買賣本公司證券採納其公司 行為守則(「公司守則」),其條款不遜於標準 守則,董事確認彼等於截至二零二二年十二 月三十一日止年度一直遵守公司守則及標準 守則。

## DIRECTOR'S INTEREST IN COMPETING BUSINESS

Mr. Yuan Zhijun, the chairman of the Board and an executive Director, is also a director of SGMW. SGMW, which is a joint venture formed among Shanghai Automobile Industry (Group) Company Limited, GM (China) Investment Company Limited and Guangxi Automobile and is the Group's largest customer and largest supplier for the year, is principally engaged in the manufacturing and trading businesses of motor vehicles and engines (the "Excluded Business"), which may have direct or indirect competition to the businesses of the Group. Although Mr. Yuan is taken to have competing interests in SGMW by virtue of his common directorships, he currently fulfills his fiduciary duty in order to ensure that he acts in the best interest of the Shareholders and the Company as a whole at all times. Besides, as SGMW is operated and managed under a publicly listed company with independent management and administration, the Board are satisfied that the Group is capable of carrying its businesses independently of, and at arm's length basis from, the Excluded Businesses.

All Directors, including those interested in the Excluded Business, did and would, as and when required under the Bye-laws and/or the Listing Rules, disclose to the Board and then abstain from voting on any resolution of the Board in respect of any contract, arrangement or proposal in which he or any of his associates has material interest.

Save as disclosed above, during the year and up to the date of this report, none of the Directors or their respective close associates has interests in a business, apart from the business of the Group, which competes or is likely to compete, either directly or indirectly, with the business of the Group pursuant to the Listing Rules.

#### 董事於競爭業務之權益

全體董事(包括於除外業務擁有權益的董事) 已經並會按公司細則要求及於公司細則及/或 上市規則要求時向董事會作出披露並放棄就 有關其或其任何聯繫人擁有重大權益的任何 合約、安排或計劃的任何決議案投票。

除上文所披露者外,於年內及直至本報告日期,概無董事或彼等各自之緊密聯繫人士於根據上市規則與本集團業務直接或間接構成或可能構成競爭之業務(本集團業務除外)中擁有任何權益。

## CONNECTED AND CONTINUING CONNECTED TRANSACTIONS

In order to ensure that the business and operation of Wuling Industrial and/or its associates (the "Wuling Industrial Group") Wuling Industrial entered into the following agreements with Guangxi Automobile and/or its associates (the "Guangxi Automobile Group"), which are in effect during and/or subsequent to the year:

#### **Connected Transactions**

(1) Capital Increase and Restructure in relation to Wuling New Energy

In order to accelerate the expansion of the Group's new energy vehicle business in meeting the increasing business opportunities arisen from the new energy vehicle market segment, on 31 March 2022, the Company entered into a capital increase agreement with Guangxi Automobile, Wuling Industrial and Wuling New Energy, a then wholly owned subsidiary of Guangxi Automobile, pursuant to which, the Company conditionally agreed to make a cash contribution of RMB305,600,000 to Wuling New Energy (which represented approximately 13.37% of the paid up capital of Wuling New Energy) and Wuling Industrial (which represented approximately 13.13% of the paid up capital of Wuling New Energy) conditionally agreed to make a capital contribution of RMB300,000,000 to Wuling New Energy by way of (i) the injection of certain related assets and equipment currently engaged in the new energy business at value of RMB84,866,478.39; and (ii) cash contribution of RMB215,133,521.61 (part of which will be utilized by Wuling New Energy in acquiring the patent packages and certain inventory and tooling molds from Wuling Industrial (the "Capital Increase and Restructure")). Details of the Capital Increase and Restructure were more fully described in the Company's announcement dated 31 March 2022 and the Company's circular dated 7 June 2022.

#### 關連及持續關連交易

為確保五菱工業及/或其聯營公司(「**五菱工業集團**」)之業務及運作,五菱工業與廣西汽車及/或其聯繫人(「**廣西汽車集團**」)訂立於本年度內及/或之後生效之協議如下:

#### 關連交易

(1) 有關五菱新能源之增資及重組

為加速拓展本集團新能源汽車業務,把 握新能源車細分市場不斷增長的商機, 於二零二二年三月三十一日,本公司與 廣西汽車、五菱工業及廣西汽車之當時 全資附屬公司五菱新能源訂立增資協議, 據此,本公司有條件同意向五菱新能源 以現金注資人民幣305,600,000元(佔五 菱新能源繳足資本的約13.37%),五菱 工業有條件同意以(i)目前從事新能源業 務的若干相關資產及設備的注資人民幣 84,866,478.39元;及(ii) 現金注資人民幣 215,133,521.61元(其中部分將由五菱 新能源用於向五菱工業收購專利包及若 干存貨及模具)的方式向五菱新能源注 資人民幣300,000,000元(佔五菱新能源 繳足資本的約13.13%)(「增資及重 組」)。增資及重組的詳情於本公司日期 為二零二二年三月三十一日的公佈及本 公司日期為二零二二年六月七日的通函 更充分地描述。

#### 董事會報告

The Group, including the Company and Wuling Industrial and Guangxi Automobile planned to use Wuling New Energy as a platform to integrate and reorganize the new energy vehicle related assets and businesses focusing on the research and development, manufacture and sale of new energy vehicles, including the highly competitive electric vehicles, plug-in hybrid new energy vehicles and other new energy smart travel products. Completion of the Capital Increase and Restructure will enable the Group, including the Company and Wuling Industrial and Guangxi Automobile, to have an advance and sizable production facilities for implementing the business strategies and programmes arising from the new energy vehicles segment, which is located in a new production base which covers a site area of about 550,000 square meters and is constructed with the state-of-the-art technology in the automobile industry in the PRC and installed with the advance automated production lines which perform the requisite welding, painting and final assembly processes for the production of new energy vehicles. It is also planned that Wuling Industrial and its subsidiaries will be the strategic key suppliers to Wuling New Energy following its commencement of operations by supplying automotive components and parts for its production of new energy vehicles.

The Group believes that the Capital Increase and Restructure will not only provide a solid foundation to Wuling New Energy for implementing future business projects in the new energy vehicles segment, but also provide Wuling Industrial with the opportunity to further streamline its existing operation in the commercial vehicles assembly division which will be conducive to business performance of the division in future.

本集團(包括本公司、五菱工業)和廣西 汽車,計劃以五菱新能源為平台,整合 重組新能源汽車相關資產及業務,專注 於新能源汽車的研發、製造和銷售,包 括極具競爭力的電動汽車、插電式混合 動力新能源汽車等新能源智能出行產品。 完成增資及重組將使本集團(包括本公 司、五菱工業)和廣西汽車擁有先進的、 具有規模的生產設施,以實施新能源汽 車業務方面部的業務戰略和計劃,該新 生產設施佔地約550,000平方米,乃採用 中國汽車行業最先進的技術建設,並安 裝先進的自動化生產線,以進行生產新 能源汽車所需之焊接、噴漆以及總裝等 生產程序。此外,五菱新能源投產後,計 劃五菱工業及其附屬公司將成為其戰略 重點供應商,為其生產新能源汽車提供 汽車零部件。

本集團相信,增資及重組不僅將為五菱 新能源實施未來新能源汽車分部之業務 項目提供穩固基礎,亦為五菱工業提供 機會進一步精簡其商用整車分部之現有 業務,這將有利於該分部未來之業務表 現。

As the highest of the applicable percentage ratios (as calculated in accordance with Rule 14.07 of the Listing Rules) for the Capital Increase and Restructure was 5% or more but was less than 25%, the Capital Increase and Restructure constituted disclosable transactions of the Company under Rule 14.06 of the Listing Rules. Accordingly, the transactions contemplated under the Capital Increase and Restructure were subject to the requirements of reporting, announcement and approval of the independent Shareholders of the Company ("Independent Shareholders") pursuant to Chapter 14 and Chapter 14A of the Listing Rules.

由於增資及重組的最高適用百分比率(根據上市規則第14.07條計算)為5%或以上但低於25%,根據上市規則第14.06條,增資及重組構成本公司之須予披露交易。因此,增資及重組項下進行的交易須遵守上市規則第14章及第14A章的申報、公佈及本公司獨立股東(「獨立股東」)批准的規定。

The Capital Increase and Restructure was approved by the Independent Shareholders of the Company on 29 June 2022 and was subsequently completed on 30 November 2022.

增資及重組已於二零二二年六月二十九日獲本公司獨立股東批准,隨後於二零二二年十一月三十日完成。

#### (2) Acquisition of Right-of-Use Asset under the 2022–2024 Master Tenancy Agreement

(2) 二零二二年至二零二四年總租賃協議項下使用權資產收購

On 29 December 2021, Wuling Industrial (as tenant) and Guangxi Automobile (as landlord) entered into a new master tenancy agreement to renew the tenancy of certain properties under the former master agreement which was expired on 31 December 2021 (the "2019-2021 Master Tenancy Agreement"), and to set out a framework of terms governing the leases of the Revised Additional Properties (defined below) by Wuling Industrial from Guangxi Automobile for a term of three years from 1 January 2022 to 31 December 2024 and to adopt new annual caps for the renewed tenancy (the "2022-2024 Master Tenancy Agreement"). The Revised Liuzhou Leased Properties (as defined below) are important for the Wuling Industrial Group in carrying out its businesses, being the manufacturing of vehicle's power supply systems, automotive components and accessories, commercial vehicles assembly and other related business. The entering into the 2022-2024 Master Tenancy Agreement would ensure that the business and operation of the Wuling Industrial Group will not be affected upon the expiration of the 2019-2021 Master Tenancy Agreement on 31 December 2021. Under the 2022-2024 Master Tenancy Agreement, the properties to be leased include (a) eight parcels of land and 42 buildings, all of which are located in Liuzhou, Guangxi

於二零二一年十二月二十九日,五菱工 業(為租戶)與廣西汽車(為業主)訂立 新總租賃協議,以重續前總協議項下之 若干物業之租約,該協議於二零二一年 十二月三十一日屆滿(「二零一九年至 **二零二一年總租賃協議**」),旨在訂明規 管五菱工業向廣西汽車租賃的經修訂額 外物業(定義見下文)(自二零二二年 一月一日至二零二四年十二月三十一日, 為期三年)的框架條款,並採納重續租 約的新年度上限(「二零二二年至二零 二四年總租賃協議1)。經修訂柳州租賃 物業(定義見下文)對五菱工業集團進 行其業務(即生產汽車動力系統、汽車 零部件及配件、商用整車及其他相關業 務)尤為重要。訂立二零二二年至二零 二四年總租賃協議可確保五菱工業集團 的業務及經營在二零一九年至二零二一 年總租賃協議於二零二一年十二月 三十一日屆滿後不會受到影響。根據二 零二二年至二零二四年總租賃協議,將 租賃之物業包括(a)位於中國廣西壯族 自治區柳州市的八幅土地及42幢樓宇,

#### 董事會報告

Zhuang Autonomous Region, the PRC and with a total site area and floor area of approximately 482,082.41 square meters and 149,455.62 square meters respectively (the "Revised Liuzhou Leased Properties") and (b) the other properties including but not limited to those adjacent to the Revised Liuzhou Leased Properties owned by Guangxi Automobile (the "Revised Additional Properties") to cater for possible further business development of the Wuling Industrial Group, to the extent that the aggregated annual rentals for the Revised Liuzhou Leased Properties and the Revised Additional Properties will not exceed the proposed new annual caps for each of the three years ending 31 December 2022, 2023 and 2024 which are being fixed at RMB36,530,000 per annum.

總地盤面積及樓面面積分別為約482,082.41平方米及149,455.62平方米(「經修訂柳州租賃物業」)及(b)其他物業(包括但不限於廣西汽車擁有之經修訂柳州租賃物業的鄰近物業(「經修訂額外物業」)),以配合五菱工業集團可能進行的進一步業務發展,前提是經修訂柳州租賃物業及經修訂額外物業的年租金總額不會超過截至二零二二年、二零二三年及二零二四年十二月三十一日止三個年度各年的建議新年度上限(釐定為每年人民幣36,530,000元)。

In accordance to the Hong Kong Financial Reporting Standards (the "HKFRS") 16 "Leases" issued by the Hong Kong Institute of Certified Public Accountants, the Group, as the lessee, shall recognize a lease as a right-of-use asset and a lease liability in the consolidated statement of financial position of the Group. As such, the transactions contemplated under the 2022-2024 Master Tenancy Agreement would be regarded as an acquisition of asset under the definition of transaction set out in Rule 14A.24(1) of the Listing Rules. In this connection, the value of the right-of-use asset to be recognized under these transactions is RMB82,352,157, and the corresponding amount of lease liability to be recognized shall be the same as the aforesaid value of the right-of-use asset recognized, of which the value of the right-ofuse asset of RMB82,352,157 will be amortized over the lease period. Details of 2022- 2024 Master Tenancy Agreement were disclosed in the Company's announcements dated 29 December 2021 and 4 January 2022.

根據香港會計師公會頒佈的香港財務報 告準則(「香港財務報告準則」)第16號 「租賃」,本集團(作為承租人)須於本集 團綜合財務狀況表內將租賃確認為使用 權資產及租賃負債。因此,二零二二年 至二零二四年總租賃協議項下進行交易 被視為上市規則第14A.24(1)條所載交 易定義下的資產收購。就此,該等交易 下將確認的使用權資產價值為人民幣 82,352,157元,將確認租賃負債的相應 金額應與前述已確認的使用權資產價值 一致,其中,人民幣82,352,157元的使用 權資產價值將於租賃期內攤銷。有關二 零二二年至二零二四年總租賃協議之詳 情披露於本公司日期為二零二一年十二 月二十九日及二零二二年一月四日之公 佈。

As the highest applicable ratio for the value of the right-of-use asset in respect of the connected transaction contemplated under the 2022-2024 Master Agreement exceeded 0.1% but was less than 5%, the transaction was subject only to the reporting and announcement requirements but exempted from circular and the Independent Shareholders' approval requirements under Chapter 14A of the Listing Rules.

由於二零二二年至二零二四年總租賃協議項下進行關連交易的使用權資產價值的最高適用百分比率超過0.1%但低於5%,故該交易仍僅須遵守上市規則第14A章的申報及公佈規定,惟獲豁免遵守其項下通函及獨立股東批准規定。

#### **Continuing Connected Transactions**

Transactions which were in effect during the year ended 31 December 2022

#### (1) 2022-2024 Loan Agreement

On 16 November 2021, Wuling Industrial, as borrower, and Guangxi Automobile, as lender, entered into a new loan agreement to renew the loan facility granted under the loan agreements entered into on 23 November 2018 between each of Wuling Industrial and Liuzhou Wuling Liuji Motors Company Limited ("Wuling Liuji"), both of them subsidiaries of the Company, as borrowers, and Guangxi Automobile, as lender (the "2019-2021 Loan Agreements") by Guangxi Automobile to Wuling Industrial Group for the provision of general working capital for the daily operations of Wuling Industrial Group (the "Facility"), of which the maximum limits of the facility granted to Wuling Industrial are amounting to RMB5,800,000,000, RMB6,700,000,000 and RMB7,500,000,000 respectively for the three years ending 31 December 2022, 2023 and 2024 (the "2022-2024 Loan Agreement"). The term of the Facility is not more than six (6) months from the date of each drawdown, and the drawdown amount to Wuling Industrial will be secured by the same amount of bill receivables of the respective borrowing subsidiary in the Wuling Industrial Group to be assigned to Guangxi Automobile. The interest rates to be charged under the Facility will be the lowest interest rate offered by banks as obtained by Wuling Industrial Group for similar type of facilities pledged with bill receivables at the time of drawdown. The maximum amount of aggregate interest payment to be made to Guangxi Automobile for the three years ending 31 December 2022, 2023 and 2024 in respect of the Facility will be RMB123,453,000, RMB142,610,000 and RMB159,638,000 respectively. The Facility will be used by Wuling Industrial Group as general working capital. Details of the 2022-2024 Loan Agreement were described in the Company's announcements dated 16 November 2021 and 12 January 2022 and the circular dated 21 December 2021.

#### 持續關連交易

截至二零二二年十二月三十一日止年度落實 的交易

#### (1) 二零二二年至二零二四年貸款協議

於二零二一年十一月十六日,五菱工業 (作為借款方)與廣西汽車(作為貸款方) 訂立新貸款協議,以重續廣西汽車根據 貸款協議(該等協議於二零一八年十一 月二十三日由五菱工業及柳州五菱柳機 動力有限公司(「五菱柳機」)(該等公 司均為本公司附屬公司,作為借款方) 各自與廣西汽車(作為貸款方)訂立) (「二零一九年至二零二一年貸款協議」) 向五菱工業及其附屬公司(「五菱工業 集團」)提供的貸款額度,為五菱工業集 團的日常營運授出融通額(「該融通」), 當中包括授予五菱工業於截至二零二二 年、二零二三年及二零二四年十二月 三十一日止三個年度的最高融通限額分 別為人民幣5,800,000,000元、人民幣 6,700,000,000元及人民幣7,500,000,000 元(「二零二二年至二零二四年貸款協 議」)。該融通的期限不超過六(6)個月 (自每次提款日期起計),而授予五菱工 業的提款額以相應五菱工業集團借款附 屬公司將轉讓予廣西汽車的等額應收票 據擔保。該融通項下將收取的利率將為 五菱工業集團於提款時就以應收票據作 抵押的類似類型融通向銀行取得的最低 利率。截至二零二二年、二零二三年及 二零二四年十二月三十一日止三個年度 就該融通將向廣西汽車支付的最高利息 總額分別為人民幣123,453,000元、人民 幣142,610,000元及人民幣159,638,000 元。該融通由五菱工業集團用作一般營 運資金。有關二零二二年至二零二四年 貸款協議之詳情載於本公司日期為二零 二一年十一月十六日及二零二二年一月 十二日之公佈以及日期為二零二一年 十二月二十一日之通函。

#### 董事會報告

As certain of the applicable percentage ratios (as defined under the Listing Rules) in respect of the provision of the Facility exceed 5%, the provision of the Facility, which were secured by the bill receivables of Wuling Industrial, constituted non-exempt continuing connected transactions for the Company under Chapter 14A of the Listing Rules which was subject to the reporting, announcement, circular and Independent Shareholders' approval requirements. In this regard, the Independent Shareholders' approval for the 2022–2024 Loan Agreement was obtained in the special general meeting of the Company held on 12 January 2022.

The actual amount of the Facility granted from Guangxi Automobile to Wuling Industrial Group for the year ended 31 December 2022 was RMB921,854,000, whereas, the aggregate amount of interest paid to Guangxi Automobile for the year ended 31 December 2022 was RMB6,434,000, which amounts were all within the respective annual caps under the 2022–2024 Loan Agreement.

#### (2) 2020–2022 Master Agreement

Wuling Industrial and Guangxi Automobile entered into a master agreement on 22 November 2019 in relation to the Sale Transactions (defined below), the Purchase (Materials and Parts) Transactions (defined below), the Purchase (Finished Products) Transactions (defined below) and the Utility Supply Transactions (defined below) for a term of three years from 1 January 2020 to 31 December 2022 (the "2020–2022 Master Agreement") to govern the continuing connected transactions between the Wuling Industrial Group and the Guangxi Automobile Group. Details of the 2020–2022 Master Agreement were disclosed in the Company's announcement dated 22 November 2019 and the Company's circular dated 27 December 2019.

由於有關提供融通的若干適用百分比率 (定義見上市規則)超過5%,故提供融通 (以五菱工業的應收票據作抵押)根據上 市規則第14A章構成本公司的不獲豁免 持續關連交易,須遵守申報、公佈、通函 及獨立股東批准規定。就此,本公司已 於二零二二年一月十二日舉行之股東特 別大會上就二零二二年至二零二四年貸 款協議取得獨立股東批准。

截至二零二二年十二月三十一日止年度,廣西汽車向五菱工業集團授出的融通實際金額為人民幣921,854,000元,而截至二零二二年十二月三十一日止年度,支付予廣西汽車的利息總額為人民幣6,434,000元,所有金額均未超過二零二二年至二零二四年貸款協議項下各自的年度上限。

#### (2) 二零二零年至二零二二年總協議

Pursuant to the 2020-2022 Master Agreement, Wuling Industrial Group has conditionally agreed to (i) supply certain automotive components and materials for production and trading purposes (including engines, various types of automotive parts and accessories, raw materials (including steel) and other consumables and materials) to the Guangxi Automobile Group (the "Sale Transactions"), (ii) purchase certain automotive components and related products for production and trading purposes (including various types of automotive parts and accessories, moulds and toolings, scrap materials, automotive air-conditioner-related parts and accessories) from the Guangxi Automobile Group (the "Purchase (Materials and Parts) Transactions") (iii) purchase vehicles and related products from the Guangxi Automobile Group for trading purpose (the "Purchase (Finished Products) Transactions"); and (iv) provide water and power supply services to the Guangxi Automobile Group (the "Utility Supply Transactions").

Accordingly, (i) the proposed annual caps of the Sale Transactions for the three years ended 31 December 2020, 2021 and 2022 were RMB296,000,000, RMB323,300,000 and RMB371,000,000 respectively; (ii) the proposed annual caps of the Purchase (Materials and Parts) Transactions for the three years ended 31 December 2020, 2021 and 2022 were RMB167,600,000, RMB188,200,000 and RMB233,300,000 respectively; (iii) the proposed annual caps of the Purchase (Finished Products) Transactions for the three years ended 31 December 2020, 2021 and 2022 were RMB341,000,000, RMB465,000,000 and RMB500,000,000 respectively; and (iv) the proposed annual caps of the Utility Supply Transactions for the three years ended 31 December 2020, 2021 and 2022 were RMB9,200,000, RMB9,700,000 and RMB10,100,000 respectively.

據此, (i) 截至二零二零年、二零二一年 及二零二二年十二月三十一日止三個年 度的銷售交易的建議年度上限分別為人 民幣296,000,000元、人民幣323,300,000 元及人民幣371,000,000元; (ii) 截至二 零二零年、二零二一年及二零二二年 十二月三十一日止三個年度的採購 (材料及零件)交易的建議年度上限 分別為人民幣167,600,000元、人民幣 188,200,000元及人民幣233,300,000元; (iii) 截至二零二零年、二零二一年及二零 二二年十二月三十一日止三個年度 的採購(成品)交易的建議年度上限 分別為人民幣341,000,000元、人民幣 465,000,000元及人民幣500,000,000元; 及(iv)截至二零二零年、二零二一年及 二零二二年十二月三十一日止三個年度 的公用設施供應交易的建議年度上限 分别為人民幣9,200,000元、人民幣 9,700,000元及人民幣10,100,000元。

#### 董事會報告

Wuling Industrial Group has been procuring from the Guangxi Automobile Group, and vice versa, certain parts and components, as well as services, for the manufacture of products for a number of years. As a result of such long-term business relationship, the two groups have been familiar with the standards and specifications of products and services set by each other and have been able to respond quickly and in a cost efficient manner to any new requirements that the other group may request. On that basis, Wuling Industrial Group considers that it would be in its interests and benefits to secure a stable and reliable supply of materials for its production from the Guangxi Automobile Group (i.e. the Purchase (Materials and Parts) Transactions) under the 2020-2022 Master Agreement.

五菱工業集團多年來一直向廣西汽車集團(或廣西汽車集團向五菱工業集團)採購用於產品製造之若干零部件以及服務。由於已建立該長期業務關係,兩個集團熟悉彼此之產品及服務標準及規格,並能夠迅速及以具成本效益的方式。但應另一集團可能要求的任何新要求。在此基礎上,五菱工業集團認為根據二零二零年至二零二二年總協議向廣西汽車集團取得穩定可靠的生產材料供應(即採購(材料及零件)交易)符合其利益及權益。

Wuling Industrial Group has also acted as the main sale agent of certain types of vehicles, primarily passenger mini-buses, of the Guangxi Automobile Group since 2008, and the Group would like to continue such arrangement, through the Purchase (Finished Products) Transactions, for the purpose of maintaining a diversified revenue stream of it.

自二零零八年以來,五菱工業集團一直 為廣西汽車集團若干類型車輛(主要為 小型客車)的主要銷售代理商,而本集 團將透過採購(成品)交易繼續落實此 安排,以維持多元化的收入來源。

Wuling Industrial Group has been providing centralized procurement services to its group companies, customers and suppliers, including the Guangxi Automobile Group, for the supply of raw materials, mainly steels, and utilities services, which include water and electricity supplies. Such centralized procurement mechanism strengthens the business relationships among the entities involved and enhances the efficiency and productivity of the entities' operations through the benefits of bulk purchases and scale operation. In addition, the Wuling Industrial Group will continue to maintain a diversified revenue stream by supplying products and services to others, including the Guangxi Automobile Group. The Wuling Industrial Group therefore would like to maintain the Sale Transactions for supply of products, and the Utility Supply Transactions for provision of utility services, to the Guangxi Automobile Group under the 2020-2022 Master Agreement.

As the highest of the applicable percentage ratios (as set out in Rule 14.07 of the Listing Rules) for the aggregate proposed annual caps for each of the Sale Transactions, the Purchase (Materials and Parts) Transactions and the Purchase (Finished Products) Transactions contemplated under the 2020-2022 Master Agreement, on annual basis, exceeded 25% and such aggregate proposed annual caps were more than HK\$10 million, the Sale Transactions, the Purchase (Materials and Parts) Transactions and the Purchase (Finished Products) Transactions constituted continuing connected transactions for the Company and were subject to the reporting, announcement, annual review and Independent Shareholders' approval requirements under Chapter 14A of the Listing Rules.

由於二零二零年至二零二二年總協議項下擬進行之各項銷售交易、採購(材料及零件)交易及採購(成品)交易的建議年度上限總額之最高適用百分比率(如上市規則第14.07條所載)按年計超過25%,而有關建議年度上限總額超過10,000,000港元,銷售交易、採購(材料及零件)交易及採購(成品)交易構成本公司持續關連交易,須遵守上市規則第14A章項下之申報、公佈、年度審閱及獨立股東批准規定。

As the highest of the applicable percentage ratios for the aggregate proposed annual caps for the Utility Supply Transactions, on annual basis, was more than 0.1% but less than 5%, the Utility Supply Transactions constituted continuing connected transactions which were subject to the announcement, reporting and annual review requirements under Rule 14A.76 of the Listing Rules, but exempted from the Independent Shareholders' approval requirements under Chapter 14A of the Listing Rules.

由於公用設施供應交易的建議年度上限總額之最高適用百分比率按年計超過0.1%但低於5%,故公用設施供應交易構成持續關連交易,須遵守上市規則第14A.76條項下之公佈、申報及年度審閱規定,惟獲豁免遵守上市規則第14A章項下之獨立股東批准規定。

Accordingly, the independent Shareholders' approval for the Sale Transactions, the Purchase (Materials and Parts) Transactions and the Purchase (Finished Products) Transactions contemplated under 2020–2022 Master Agreement and their respective proposed annual caps was obtained in the special general meeting at the Company held on 20 January 2020.

因此,本公司已於二零二零年一月二十日舉行之股東特別大會上就二零二零年至二零二二年總協議項下進行之銷售交易、採購(材料及零件)交易及採購(成品)交易及其各自建議年度上限取得獨立股東批准。

#### 董事會報告

#### (a) Supplemental Agreement

In line with the promotion of business development in the segment of new energy vehicles, on 7 September 2020, Wuling Industrial and Guangxi Automobile entered into supplemental agreement (the "Supplemental Agreement") to amend certain terms of the 2020–2022 Master Agreement so as to extend the scope of products and services to be covered and to adopt new annual caps of Purchase (Materials and Parts) Transactions under the 2020-2022 Master Agreement. Details of the Supplemental Agreement were disclosed in the Company's announcement dated 7 September 2020 and the Company's circular dated 9 October 2020.

Pursuant to the Supplemental Agreement, the annual caps for the Purchase (Materials and Parts) Transactions were increased by RMB106,000,000, RMB298,000,000 and RMB384,000,000 for the three years ended 31 December 2020, 2021 and 2022, respectively to RMB273,600,000, RMB486,200,000 and RMB617,300,000 for the three years ended 31 December 2020, 2021 and 2022, respectively.

As the highest of the applicable percentage ratios (as set out in Rule 14.07 of the Listing Rules) for the aggregate annual caps for the Purchase (Materials and Parts) Transactions contemplated under the 2020-2022 Master Agreement as amended by the Supplemental Agreement, on an annual basis, was higher than 5% and the annual consideration was more than HK\$10 million, such transactions constituted continuing connected transactions for the Company and were subject to the reporting, announcement, annual review and Independent Shareholders' approval requirements under Chapter 14A of the Listing Rules. Accordingly, the Independent Shareholders' approval for aggregate annual caps for the Purchase (Materials and Parts) Transactions as contemplated under the Supplemental Agreement was obtained in the special general meeting of the Company held on 30 October 2020.

#### (a) 補充協議

根據補充協議,截至二零二零年、二零二一年及二零二二年十二月三十一日止三個年度採購(材料及零件)交易的年度上限分別增加人民幣106,000,000元、人民幣298,000,000元及人民幣384,000,000元至截至二零二零年、二零二一年及二零二二年十二月三十一日止三個年度的人民幣273,600,000元、人民幣486,200,000元及人民幣617,300,000元。

#### (b) Second Supplemental Agreement

In consideration of increasing demand on the Sale Transactions, on 18 March 2021, Wuling Industrial and Guangxi Automobile entered into the second supplemental agreement (the "Second Supplemental Agreement") to amend certain terms of the 2020–2022 Master Agreement and propose to revise the aggregate annual caps for the Sale Transactions for the two years ended 31 December 2021 and 2022 respectively. Details of the Second Supplemental Agreement was disclosed in the Company's announcement dated 18 March 2021.

Pursuant to the Second Supplemental Agreement, the annual caps for the Sale Transactions were increased (i) from RMB323,400,000 to RMB646,700,000 for the year ended 31 December 2021; and (ii) from RMB371,000,000 to RMB756,400,000 for the year ended 31 December 2022.

As the highest of the applicable percentage ratios (as set out in Rule 14.07 of the Listing Rules) for the aggregate annual caps for the Sale Transactions contemplated under the Second Supplemental Agreement, on an annual basis, was higher than 5% and the annual consideration was more than HK\$10 million, such transactions constituted continuing connected transactions for the Company and were subject to the reporting, announcement, annual review and Independent Shareholders' approval requirements under Chapter 14A of the Listing Rules. Accordingly, the Independent Shareholder's approval for aggregate annual caps for the Sale Transactions contemplated the Second Supplemental Agreement was obtained in the special general meeting of the Company held on 20 May 2021.

#### (b) 第二份補充協議

考慮到銷售交易的需求增加,於二零二一年三月十八日,五菱工增加,於二 廣西汽車訂立第二份補充協議(「零五份補充協議」),以修訂二零二年至零二二年總協議可等二等二二年十二月三十一日止補充 協議之詳情披露於本公司日期為二零二一年三月十八日之公佈。

根據第二份補充協議,銷售交易於(i)截至二零二一年十二月三十一日止年度之年度上限已由人民幣323,400,000元增加至人民幣646,700,000元:及(ii)於截至二零二二年十二月三十一日止年度之年度上限已由人民幣371,000,000元增加至人民幣756,400,000元。

#### 董事會報告

Listed below are the approved annual caps under the 2020-2022 Master Agreement (as amended by the Supplemental Agreement) for the three years ended 31 December 2020, 2021 and 2022 and the respective actual amount of transactions carried out during the year ended 31 December 2020, 2021 and 2022, which actual amounts were all within the respective annual caps under the 2020-2022 Master Agreement (as amended by the Supplemental Agreement):

		Annual Caps/ Actual Amount of Transactions 年度上限/實際交易金額 Year ending 31 December 截至十二月三十一日止年度 2020 2021 2022						
							 二零二二年	
		Actual		Actual		Actual		
		Amount	Caps	Amount	Caps	Amount	Caps	
		實際金額		實際金額	年度上限	實際金額		
		RMB'000	RMB'000	RMB'000	RMB'000	RMB'000	RMB'000	
		人民幣千元	人民幣千元	人民幣千元	人民幣千元	人民幣千元	人民幣千元	
Sale Transactions	銷售交易	87,495	296,700	295,559	646,700#	234,883	756,400 <sup>#</sup>	
Purchase (Materials and Parts) Transactions	採購(材料及零件)交易	140,162	273,600*	385,694	486,200*	440,356	617,300*	
Purchase (Finished Products) Transactions	採購(成品)交易	85,904	341,000	93,580	465,000	24,920	500,000	
Utility Supply Transactions	公用設施供應交易	4,801	9,200	5,359	9,700	5,299	10,100	

- \* Revised annual caps as per the Supplemental Agreement.
- Revised annual caps as per the Second Supplemental Agreement.
- \* 補充協議項下經修訂年度上限。
- # 第二份補充協議項下經修訂年 度上限。

#### (3) Equipment Purchase Framework Agreement

On 13 May 2021, Wuling Industrial and 柳州五菱汽車 科技有限公司 (Liuzhou Wuling Automotive Technology Limited\*) ("Wuling Auto Tech") entered into a new equipment purchase framework agreement in relation to the continued transactions of Liuzhou Equipment Purchase Transactions (defined below) under an equipment purchase framework agreement entered into between Wuling Industrial and Wuling Auto Tech on 28 April 2020 ("2020 Equipment Purchase Framework Agreement") and to adopt new annual caps for the period commencing from 13 May 2021 to 31 December 2023 for the new agreement ("2021-2023 Equipment Purchase Framework Agreement") in governing the purchase of equipment, machineries and/or toolings by the Wuling Industrial Group for the production and testing processes of its engines products, automotive components products and specialized vehicles in accordance with the standard tender process of the Group whether by public tender or private tender pursuant to the respective terms of the 2021-2023 Equipment Purchase Framework Agreement (the "Liuzhou Equipment Purchase Transactions"). Wuling Auto Tech had been selected as the successful bidder for the supply of various equipment, machineries and/or toolings to the Wuling Industrial Group for the year ended 31 December 2020. It was expected that Wuling Auto Tech may participate in bidding for tenders for the supply of Equipment to be published by the Wuling Industrial Group during each of the three years ended 31 December 2021, 2022 and 2023. It was also considered that Wuling Auto Tech, being a fellow subsidiary of Wuling Industrial, would have an advantage with a familiarity to the standards and specifications of the product and service requirements set by the Wuling Industrial Group. Details of the 2021-2023 Equipment Purchase Framework Agreement were disclosed in the Company's announcement dated 13 May 2021.

The approved annual caps for the Liuzhou Equipment Purchase Transactions as stipulated in the 2021-2023 Equipment Purchase Framework Agreement for each of the three years ended 31 December 2021, 2022 and 2023 were RMB41,000,000, RMB46,000,000 and RMB49,000,000, respectively.

#### (3) 設備購買框架協議

於二零二一年五月十三日,五菱工業與 柳州五菱汽車科技有限公司(「五菱汽 車科技」)訂立新設備購買框架協議,內 容有關五菱工業與五菱汽車科技於二零 二零年四月二十八日訂立的設備購買框 架協議(「二零二零年設備購買框架協 議」)項下的柳州設備購買交易(定義見 下文)的持續交易,並就新協議(「二零 二一年至二零二三年設備購買框架協 議1)採納二零二一年五月十三日至二零 二三年十二月三十一日期間的新年度上 限,管理五菱工業集團根據二零二一年 至二零二三年設備購買框架協議各條款 按本集團之標準招標程序(不論是公開 招標或私人招標)購買設備、機器及/或 工具用於發動機產品、汽車部件產品及 專用汽車之生產及測試程序(「柳州設 備購買交易」)。五菱汽車科技已就於截 至二零二零年十二月三十一日止年度向 五菱工業集團供應多種設備、機器及/或 工具獲選定為中標人。預期五菱汽車科 技會參與競投五菱工業集團將發佈的於 截至二零二一年、二零二二年及二零 二三年十二月三十一日止三個年度各年 供應設備的招標。本公司亦認為,五菱 汽車科技(為五菱工業之同系附屬公司) 擁有類似於五菱工業集團所設定規格以 及產品標準及服務要求將享有優勢。二 零二一年至二零二三年設備購買框架協 議之詳情披露於本公司日期為二零二一 年五月十三日之公佈。

二零二一年至二零二三年設備購買框架協議訂明的柳州設備購買交易於截至二零二一年、二零二二年及二零二三年十二月三十一日止三個年度各年的經批准年度上限分別為人民幣41,000,000元、人民幣46,000,000元及人民幣49,000,000元。

<sup>\*</sup> For identification purpose only

#### 董事會報告

As the highest applicable percentage ratio (as set out in Rule 14.07 of the Listing Rules) in respect of the annual caps of the Liuzhou Equipment Purchase Transactions under the 2021–2023 Equipment Purchase Framework Agreement, on an annual basis, was more than 0.1% and less than 5%, the entering into the 2021–2023 Equipment Purchase Framework Agreement together with the transactions contemplated thereunder (including but not limit to the annual caps) constituted continuing connected transactions which were subject to the reporting, annual review and announcement requirements under Rule 14A.76 of the Listing Rules, but exempted from the Independent Shareholders' approval requirements under Chapter 14A of the Listing Rules.

The actual amount of the Liuzhou Equipment Purchase Transactions under the 2021-2023 Equipment Purchase Framework Agreement for the year ended 31 December 2021 and 2022 were RMB8,057,000 and RMB44,042,000 respectively, which were all within the annual caps under the 2021-2023 Equipment Purchase Framework Agreement.

#### (4) 2022–2024 New Energy Framework Agreement

In connection with the abovementioned Capital Increase and Restructure, on 31 March 2022, Wuling Industrial and Wuling New Energy entered into a framework agreement for a term of three financial years ending 31 December 2024 ("2022-2024 New Energy Framework Agreement") to govern certain continuing connected transactions, which included (i) NE Sale Transactions (as defined below); (ii) NE Modification Services (as defined below); (iii) NE Purchase (Materials and Parts) Transactions (as defined below); (iv) NE Purchase (Finished Products) Transactions (as defined below); and (v) NE Technical Support Services (as defined below) to be carried out between the Wuling Industrial Group and Wuling New Energy in consequence of the Capital Increase and Restructure. Details of the 2022-2024 New Energy Framework Agreement were more fully described in the Company's announcement dated 31 March 2022 and the Company's circular dated 7 June 2022.

由於二零二一年至二零二三年設備購買框架協議項下柳州設備購買交易的年度上限之最高適用百分比率(如上市規則第14.07條所載)按年計超過0.1%及低於5%,訂立二零二一年至二零二三年設備購買框架協議及其項下進行之交易(包括但不限於年度上限)構成持續關連中提行之交易,須遵守上市規則第14A.76條有關導守上市規則第14A章有關獨立股東批准的規定。

截至二零二一年及二零二二年十二月三十一日止年度,二零二一年至二零二三年設備購買框架協議項下柳州設備購買交易的實際金額分別為人民幣8,057,000元及人民幣44,042,000元,均小於二零二一年至二零二三年設備購買框架協議項下的年度上限。

## (4) 二零二二年至二零二四年新能源框架協議

就上述增資及重組,五菱工業與五菱新 能源於二零二二年三月三十一日訂立框 架協議,期限為截至二零二四年十二月 三十一日止三個財政年度(「二零二二 年至二零二四年新能源框架協議」),以 規管若干持續關連交易,其中包括(i)新 能源銷售交易(定義見下文);(ii)新能 源改裝服務(定義見下文);(iii)新能源 採購(材料及零件)交易(定義見下文); (iv) 新能源採購(成品)交易(定義見下 文);及(v)新能源技術支持服務(定義 見下文),該等交易將由五菱工業集團 與五菱新能源於增資及重組後開展。二 零二二年至二零二四年新能源框架協議 的詳情於本公司日期為二零二二年三月 三十一日的公佈及本公司日期為二零 二二年六月七日的通函更充分地描述。

Pursuant to the 2022-2024 New Energy Framework Agreement, the Wuling Industrial Group has conditionally agreed to (i) supply certain automotive components and related accessories for production and trading purposes (including various types of power supply system products, various types of automotive parts and accessories, raw materials (including steel) and other consumables and materials) to Wuling New Energy (the "NE Sale Transactions"); (ii) provide vehicles modification services (including installation and assembly of floor board, vehicle lamps and accessories) to Wuling New Energy (the "NE Modification Services"); (iii) purchase certain consumables, raw materials and automotive components for production and trading purposes (including various types of automotive parts and accessories, moulds and toolings, scrap materials, and accessories) from Wuling New Energy (the "NE Purchase (Materials and Parts) Transactions"); (iv) purchase vehicles and related products from Wuling New Energy for trading purpose (the "NE Purchase (Finished Products) Transactions") (collectively "NE Purchase Transactions") together with NE Purchase (Materials and Parts) Transactions) and; (v) acquire technical support service in relation to the production of vehicles from Wuling New Energy (the "NE Technical Support Services").

RMB423,000,000, RMB550,000,000 and RMB770,000,000

respectively; and (v) the proposed annual caps of the

and; (v) acquire technical support service in relation to the production of vehicles from Wuling New Energy (the "NE Technical Support Services").

Accordingly, (i) the proposed annual caps of the NE Sale Transactions for the three years ended 31 December 2022, 2023 and 2024 were RMB268,200,000, RMB830,000,000 and RMB1,148,000,000 respectively; (ii) the proposed annual caps of the NE Modification Services for the three years ended 31 December 2022, 2023 and 2024 were RMB10,500,000, RMB13,200,000 and RMB15,200,000 respectively; (iii) the proposed annual caps for the NE Purchase (Materials and Parts) Transactions for the three years ended 31 December 2022, 2023 and 2024 were RMB132,000,000 respectively; (iv) the proposed annual caps of the NE Purchase (Finished Products) Transactions for the three years ended 31 December 2022, 2023 and 2024 were RMB132,000,000 respectively; (iv) the proposed annual caps of the NE Purchase (Finished Products) Transactions for the three years ended 31 December 2022, 2023 and 2024 were

根據二零二二年至二零二四年新能源框 架協議,五菱工業集團已有條件同意(i) 向五菱新能源供應若干作生產及買賣之 用的汽車零件及相關配件(包括各類動 力系統產品、各類汽車零件及配件、原 材料(包括鋼材),以及其他消耗品及材 料)(「新能源銷售交易」);(ii)向五菱 新能源提供汽車改裝服務(包括車頂板、 車燈和配件的安裝和組裝)(「新能源改 裝服務」);(iii)向五菱新能源採購若干 作生產及買賣之用的消耗品、原材料及 汽車零部件(包括各種汽車零件及配件、 模具及工具、廢料及配件)(「新能源採 購(材料及零件)交易」); (iv) 向五菱新 能源採購車輛及相關產品以作買賣之用 (「新能源採購(成品)交易」, 連同新能 源採購(材料及零件)交易統稱,「新能 源採購交易」);及(v)向五菱新能源採 購有關生產新能源汽車的技術支持服務 (「新能源技術支持服務」)。

據此, (i) 截至二零二二年、二零二三年 及二零二四年十二月三十一日止三個年 度,新能源銷售交易建議年度上限分別 為人民幣268,200,000元、人民幣 830,000,000元及人民幣1,148,000,000 元; (ji) 截至二零二二年、二零二三年及 二零二四年十二月三十一日止三個年度, 新能源改裝服務建議年度上限分別為人 民幣10,500,000元、人民幣13,200,000元 及人民幣15,200,000元; (iii) 截至二零 二二年、二零二三年及二零二四年十二 月三十一日止三個年度,新能源採購(材 料及零件)交易建議年度上限分別為人 民幣44,000,000元、人民幣88,000,000元 及人民幣132,000,000元; (iv) 截至二零 二二年、二零二三年及二零二四年十二 月三十一日止三個年度,新能源採購(成

董事會報告

NE Technical Support Services for the three years ended 31 December 2022, 2023 and 2024 were RMB62,000,000, RMB23,000,000 and RMB6,900,000 respectively.

Since Wuling Industrial Group has been providing centralized procurement services to its group companies, customers, and suppliers, including the Guangxi Automobile Group, for the supply of raw materials, mainly steels, and utilities services, which include water and electricity suppliers, such centralized procurement function, to cope with the Group's strategy to forge its new energy vehicles business segment under the Capital Increase and Restructure, can (i) strengthens the business relationship with Wuling New Energy; (ii) facilitates the procurement process of Wuling New Energy; and (iii) enhances the efficiency and productivity of Wuling New Energy through the benefits of bulk purchases.

In addition, Wuling Industrial Group has been actively promoting its automotive components business to the electric vehicles segment and will serve as the strategic key supplier by supplying automotive components and parts to Wuling New Energy for its production of new energy vehicles following completion of the Capital Increase. Under these circumstances, the 2022-2024 New Energy Framework Agreement, were being entered into in setting out the principal terms and condition of the transactions to be carried out between the parties. Besides, it is considered the continuous expansion in the production of electric vehicles of Wuling New Energy in consequence of the Capital Increase and Restructure would provide increasing business opportunities to the automotive components and other industrial services division of Wuling Industrial Group from which the benefits of scale operation and further business diversification would gradually be crystalized and that Wuling Industrial Group will maintain and enhance its diversified revenue stream by supplying products and services to Wuling New Energy by capturing the business opportunity in new energy vehicles industry.

品)交易建議年度上限分別為人民幣423,000,000元、人民幣550,000,000元及人民幣770,000,000元:及(v)截至二零二二年、二零二三年及二零二四年十二月三十一日止三個年度,新能源技術支持服務建議年度上限分別為人民幣62,000,000元、人民幣23,000,000元及人民幣6,900,000元。

由於五菱工業集團一直為其集團公司、客戶及供應商(包括廣西汽車集團)提供集中採購服務,以供應原材料(主要為鋼材)及公用設施服務(包括水電供應),有關集中採購功能結合本集團等略,根據增資及重組打造其新能源汽車業務方面,可(i)加強與五菱新能源之業務關係:(ii)促進五菱新能源的採購完升五菱新能源營運效率及產能。

此外,五菱工業集團一直積極推動其汽 車零部件業務向電動汽車業務範疇發展, 並將作為戰略重點供應商,為五菱新能 源於增資完成後生產新能源汽車提供汽 車零部件。根據該等情況,二零二二年 至二零二四年新能源框架協議已經訂立 以列明訂約各方將進行交易的主要條款 及條件。此外,其認為於增資及重組後, 五菱新能源持續擴大生產電動汽車將為 五菱工業集團的汽車零部件及其他工業 服務分部提供越來越多的商機,其中規 模經營及進一步業務多元化的效益將逐 步顯現,五菱工業集團將把握新能源汽 車行業的商機,通過向五菱新能源提供 產品和服務,維持並提升其多元化的收 入來源。

Furthermore, in consideration of the cost and efficiency in the production and marketing of certain specialized new energy vehicles, such as the sanitation vehicle, where the production processes involved and technical standards applied are similar on both traditional petrol and new energy vehicles and the existing sale and distribution of Wuling Industrial could be effectively utilized, it is planned that Wuling Industrial will continue to manufacture the refitted vehicle for of new energy sanitation vehicle following the completion of the Capital Increase and Restructure. Meanwhile, in consideration of the cost and efficiency in the marketing of new energy vehicles to the overseas markets by the Group, where the existing sale and distribution of Wuling Industrial (the overseas sale department) could be effectively utilized, it is also planned that Wuling Industrial will continue to act as the main marketing arm of the new energy vehicles for overseas markets of the Group in the near future.

再者,考慮到新能源專用車,例如環衛車生產及銷售的成本及效率,其中與原於 及的生產工藝及採用的技術標準與原本 的現有銷售及分銷能得到有效利用,後 過期 五菱工業將於增資及重組完成, 過期 五菱工業將於增資及重組完成, 過期 五菱工業將於增重。與此同時, 市場對 1 數 過數 本 與 數 本 與 數 和 與 數 和 與 數 和 與 數 和 的 現 有 銷售 及 分 銷能 得 到 本 級 本 的 現 有 銷售 及 分 銷能 得 到 有 效 利 用 便 部 的 現 有 銷售 , 明 計劃 五菱工業將於不久將來繼續 部 的 明 五菱工業將於不久將來繼續 部 門。

As the highest of the applicable percentage ratios (as set out in Rule 14.07 of the Listing Rules) for the proposed annual caps for each of the NE Sale Transactions and the NE Purchase Transactions contemplated under the 2022-2024 New Energy Framework Agreement, on annual basis, was higher than 5% and such proposed annual caps were more than HK\$10 million, the NE Sale Transactions and the NE Purchase Transactions constituted continuing connected transactions for the Company and were subject to the reporting, announcement, annual review and Independent Shareholders' approval requirements under Chapter 14A of the Listing Rules. In this regard, the Independent Shareholders' approval for the NE Sale Transactions and the NE Purchase Transactions contemplated under the 2022-2024 New Energy Framework Agreement, including their respective annual caps was obtained in the special general meeting of the Company held on 29 June 2022.

#### 董事會報告

As the highest of the applicable percentage ratios for the proposed annual caps for each of the NE Modification Services and the NE Technical Support Services contemplated under the 2022–2024 New Energy Framework Agreement, on annual basis, was more than 0.1% but less than 5%, the NE Modification Services and the NE Technical Support Services constituted continuing connected transactions which were subject to the announcement, reporting and annual review requirements under Rule 14A.76 of the Listing Rules, but exempted from the Independent Shareholders' approval requirements under Chapter 14A of the Listing Rules.

由於二零二二年至二零二四年新能源框架協議項下進行的新能源改裝服務及新能源技術支持服務各自的建議年度上限之最高適用百分比率按年計超過0.1%但低於5%,故新能源改裝服務及新能源技術支持服務構成持續關連交易,須遵守上市規則第14A.76條項下之公佈、申報及年度審閱規定,惟獲豁免遵守上市規則第14A章項下之獨立股東批准規定。

Listed below are the approved annual caps under the 2022-2024 New Energy Framework Agreement for the three years ended 31 December 2022, 2023 and 2024 and the respective actual amount of transactions carried out during the year ended 31 December 2022, which actual amounts were all within the respective annual caps under the 2022–2024 New Energy Framework Agreement:

下文所列乃截至二零二二年、二零二三年及二零二四年十二月三十一日止三個年度二零二二年至二零二四年新能源框架協議項下經批准年度上限及其各自於截至二零二二年十二月三十一日止年度開展交易的實際金額·所有該等實際金額均小於二零二二年至二零二四年新能源框架協議項下各自的年度上限:

		Annual Caps/ Actual Amount of Transactions 年度上限/實際交易金額 Year ending 31 December 截至十二月三十一日止年度 2022 2023 2024 二零二二年 二零二三年 二零二四年			
		Actual Amount 實際金額	Annual Caps 年度上限	Annual Caps 年度上限	Annual Caps 年度上限
		RMB'000 人民幣千元	RMB'000 人民幣千元	RMB'000 人民幣千元	RMB'000 人民幣千元
NE Sale Transactions	新能源銷售交易	211,217	268,200	830,000	1,148,000
<b>NE Modification Services</b>	新能源改裝服務	10,481	10,500	13,200	15,200
NE Purchase (Materials and Parts) Transactions	新能源採購(材料 及零件)交易	810	44,000	88,000	132,000
NE Purchase (Finished Products) Transactions	新能源採購(成品) 交易	389	423,000	550,000	770,000
NE Technical Support Services	新能源技術支持 服務	7,504	62,000	23,000	6,900

#### (5) Consignment Framework Agreement

On 29 July 2022, Wuling Industrial entered into a consignment framework agreement with 柳州五菱置 業投資有限公司 (Liuzhou Wuling Real Estate Limited\*) ("Wuling Real Estate") ("Consignment Framework Agreement"), pursuant to which Wuling Industrial may make consignment arrangements with Wuling Real Estate in relation to the sales of the scrap materials arisen from the manufacturing processes which have been processed under the necessary screening, processing and recycling procedures which would have monetary value on sale and/or disposal ("Processed Scrap Materials"), whereby Wuling Real Estate will provide the required services, including but not limited to the collecting, screening, processing, recycling and storing of the scrap materials arisen from the manufacturing processes and the subsequent sale and disposal of the Processed Scarp Materials, by way of tender and/or other appropriate marketing processes in accordance with the general industry practices ("Consignment Services") and may sell the Processed Scrap Materials to its own customers, the sales price of which shall be determined by Wuling Real Estate at its own discretion and confirmed by Wuling Industrial.

According to the Consignment Framework Agreement, when the consigned Processed Scrap Materials are sold to its customers by Wuling Real Estate, Wuling Industrial shall pay Wuling Real Estate the consignment fee for the provision of Consignment Services, of which the proposed annual caps of the value of transactions contemplated thereunder for the three years ended 31 December 2022, 2023 and 2024 were RMB9,580,000, RMB18,500,000 and RMB18,500,000 respectively.

Wuling Industrial is engaged in the manufacturing of automotive components, vehicles' power supply systems and commercial vehicles assembly. It is commonly known in the automotive industry that certain industrial scraps and wastes will be inevitably originated from the manufacturing processes of the automotive products. Given that, subject to appropriate procedures of screening, processing

#### (5) 代銷框架協議

於二零二二年七月二十九日,五菱工業 與柳州五菱置業投資有限公司(「五菱 置業」)訂立代銷框架協議(「代銷框架 協議」),據此五菱工業可與五菱置業作 出有關銷售廢料(廢料來自生產過程, 已按照必要的篩選、處理和回收程序進 行處理,於銷售及/或處置時具有貨幣 價值)(「經處理廢料」)的代銷安排,藉 此五菱置業將提供必要服務,包括但不 限於收集、篩選、處理、回收及儲存生產 過程產生的廢料,以及其後透過招標 及/或其他按一般行業慣例之適當營銷 流程出售及處置經處理廢料(「代銷服 務」),亦可向其客戶出售經處理廢料, 經處理廢料銷售價格由五菱置業自行酌 情釐定並經五菱工業確認。

根據代銷框架協議,五菱置業向其客戶售出代銷經處理廢料時,五菱工業應向五菱置業支付提供代銷服務的代銷費,其項下擬進行交易價值之建議年度上限於截至二零二二年、二零二三年及二零二四年十二月三十一日止三個年度分別為人民幣9,580,000元、人民幣18,500,000元及人民幣18,500,000元。

五菱工業從事生產汽車零部件、汽車動力系統及商用整車。汽車行業中眾所周知的是,汽車產品生產過程中不可避免會產生若干工業廢料及廢棄物。鑑於經過適當的篩選、處理及回收程序後,該等工業廢料及廢棄物將具有貨幣價值,

<sup>\*</sup> For identification purpose only

#### 董事會報告

and recycling, these industrial scraps and wastes would have monetary value, the management of Wuling Industrial used to perform these procedures (i.e., by transforming the industrial scraps and wastes into Processed Scrap Materials) in house at its own cost, as well as approach suitable ultimate customers in marketing and selling the Processed Scrap Materials themselves by way of tender and/or other appropriate marketing processes, so as to generate additional revenue for its manufacturing operation.

五菱工業的管理層過去一直內部自費執行此等程序(即改造工業廢料及廢棄物為經處理廢料),並透過競標及/或其他適當的營銷程序接觸適合的最終客戶以自行營銷經處理廢料,從而為其生產經營產生額外收入。

As (i) it would be time-consuming for the management of Wuling Industrial to seek ultimate customers for the marketing and sale of the Processed Scrap Materials and to coordinate the transfer of the Processed Scrap Materials to ultimate customers; and (ii) the management of Wuling Industrial intended to focus on the main business including manufacturing and trading of automotive components, vehicles' power supply systems and commercial vehicles assembly, the management of Wuling Industrial decided to consign the operation in relation to the sales of the Processed Scrap Materials to the recyclers.

由於(i) 五菱工業管理層物色最終客戶營銷經處理廢料並協調轉讓經處理廢料給最終客戶將尤其耗費時間:及(ii) 五菱工業管理層擬專注於主營業務,包括汽車零部件、汽車動力系統及商用整車之製造及銷售業務,故五菱工業管理層決定委託回收商處理代銷經處理廢料的有關業務工作。

In light of the above, Wuling Industrial has considered Wuling Real Estate, which is engaged in recycling of productive scrap metal, processing of recycled resources, sale of recycled resources and recycling of recycled resources, and one other recycler independent of the Group in Liuzhou City, Guangxi Zhuang Autonomous Region, where Wuling Industrial is located. After consideration, Wuling Industrial decided to consign the operation in relation to the sales of the Processed Scrap Materials to Wuling Real Estate due to (i) the close proximity between the Group and Guangxi Automobile, Wuling Industrial would be able to (a) obtain a prompt response from Wuling Real Estate during the Consignment Sale Transactions; and (b) reduce the operation risks of any default in the respective transactions and achieve economic benefits through the respective transactions; and (ii) the consignment commission rate charged by Wuling Real Estate is no less favorable to Wuling Industrial than that charged by the recycler independent of the Group.

As the highest applicable percentage ratio (as defined under Rule 14.07 of the Listing Rules) in relation to the annual caps of the value of transactions contemplated under the Consignment Framework Agreement exceeded 0.1% but was less than 5% on an annual basis, the Consignment Framework Agreement, including the respective annual caps were subject to reporting and announcement requirements but were exempted from circular and the Independent Shareholders' approval requirements under Chapter 14A of the Listing Rules.

由於代銷框架協議項下進行交易價值的 年度上限之最高適用百分比率(定義見 上市規則第14.07條)按年計算超過0.1% 但低於5%,故代銷框架協議(包括各自 年度上限)須遵守上市規則第14A章項 下申報及公佈規定,惟獲豁免遵守其項 下通函(包括獨立財務意見)及獨立股 東批准規定。

The actual amount of the transactions under the Consignment Framework Agreement for the year ended 31 December 2022 were RMB6,367,000, which was within the respective annual cap under the Consignment Framework Agreement.

截至二零二二年十二月三十一日止年度, 代銷框架協議項下擬進行交易的實際金 額為人民幣6,367,000元,小於代銷框架 協議項下之有關年度上限。

#### Parties to the Continuing Connected Transactions

#### 持續關連交易訂約方

Wuling Industrial is a non-wholly owned subsidiary of the Company which is owned as to 60.9% by the Company and 39.1% by Guangxi Automobile. Wuling New Energy is a non-wholly owned subsidiary of Guangxi Automobile. Wuling Auto Tech is a whollyowned subsidiary of Guangxi Automobile. Wuling Real Estate is a wholly-owned subsidiary of Guangxi Automobile. Meanwhile, Guangxi Automobile is the ultimate controlling Shareholder. Thus Guangxi Automobile, Wuling New Energy, Wuling Auto Tech and Wuling Real Estate are regarded as connected persons of the Company under Rule 14A.07 of the Listing Rules and therefore the transactions contemplated under the abovementioned agreements constitute continuing connected transactions of the Company under Chapter 14A of the Listing Rules.

五菱工業為本公司之非全資附屬公司,由本公司擁有60.9%權益及由廣西汽車擁有39.1%權益。五菱新能源為廣西西汽車的非全資附屬公司。五菱汽車科技為廣西汽車的全資附屬公司。此外,廣西汽車的全資附屬公司。此外,廣西汽車為最終控股股東。因此,廣西汽車為最終控股股東。因此,廣西黃新能源、五菱汽車科技及五一大五菱新能源、五菱汽車科技及五一大五菱,直關連人士,因此上述協議進行之本公司持續關連交易。

Mr. Yuan Zhijun (chairman of the Board), Mr. Yang Jianyong and Mr. Wei Mingfeng, present executive Directors, being also the directors and/or senior executives of Guangxi Automobile, the ultimate controlling Shareholder, had disclosed their interest and then abstained from voting on the Board resolutions in relation to all of the above continuing connected transactions.

現任執行董事袁智軍先生(董事會主席)、楊劍勇先生和韋明鳳先生亦因作為最終控股股東廣西汽車的董事及/或高級行政人員已披露其權益並於隨後就所有前述持續關連交易的董事會決議案放棄投票。

#### 董事會報告

The aggregate amounts of the abovementioned continuing connected transactions for the year ended 31 December 2022 are set out in note 36 to the consolidated financial statements of this annual report.

上述持續關連交易於截至二零二二年 十二月三十一日止年度之總額載於本年 報綜合財務報表附註36。

Pursuant to rule 14A.56 of the Listing Rules, the Directors engaged the auditors of the Company to report on the Group's continuing connected transactions in accordance with Hong Kong Standard on Assurance Engagements 3000 "Assurance Engagements Other Than Audits or Reviews of Historical Financial Information" and with reference to Practice Note 740 "Auditor's Letter of Continuing Connected Transactions under the Hong Kong Listing Rules" issued by the Hong Kong Institute of Certified Public Accountants and the auditors have issued an unqualified letter containing their findings and conclusions in respect of the continuing connected transactions as disclosed by the Group in this report in accordance with the requirements of the Listing Rules. A copy of the auditor's letter will be provided by the Company to the Stock Exchange.

Pursuant to rule 14A.55 of the Listing Rules, the independent non-executive Directors have reviewed all the above continuing connected transactions and confirmed that these transactions entered into by the Group were:

獨立非執行董事已根據上市規則第 14A.55條審閱上述持續關連交易,並確 認本集團所訂立之該等交易為:

- in the ordinary and usual course of business of the Group;
- (i) 本集團於日常及一般業務過程中 訂立;
- (ii) either on normal commercial terms or better; and
- (ii) 按正常商業條款或較佳條款;及
- (iii) according to the respective agreements governing the transactions on terms that are fair and reasonable and in the interests of the Shareholders as a whole.
- (iii) 按規管該等交易之各項屬公平合理及符合股東整體利益之協議條款進行。

Save as disclosed herein, there were no transactions which need to be disclosed as connected transactions or continuing connected transactions in accordance with the requirements of the Listing Rules.

除本文所披露者外,概無交易須按照上 市規則之規定披露為關連交易或持續關 連交易。

Transactions which will take effect subsequent to the year ended 31 December 2022

(6) 2023-2025 Master Agreement

Given the abovementioned 2020-2022 Master Agreement (as amended by the Supplemental Agreement and the Second Supplemental Agreement) would be expired on 31 December 2022, on 17 November 2022, Wuling Industrial and Guangxi Automobile entered into the 2023-2025 Master Agreement to govern the new continuing connected transactions (i.e., the Renewed Sale Transactions (as defined below); the Renewed Purchase (Materials and Parts) Transactions (as defined below), the Renewed Utility Supply Transactions (as defined below), and the New IT Service Transactions (as defined below)) between the Wuling Industrial Group and the Guangxi Automobile Group for a term of three years from 1 January 2023 to 31 December 2025. Details of the 2023-2025 Master Agreement were disclosed in the Company's announcement dated 17 November 2022 and the Company's circular dated 22 December 2022.

Pursuant to the 2023-2025 Master Agreement, the Wuling Industrial Group has conditionally agreed to (i) supply certain automotive components and materials for production and trading purposes (including engines, various types of automotive parts and accessories, raw materials (including steel) and other consumables and materials) to the Guangxi Automobile Group (the "Renewed Sale Transactions"), (ii) purchase certain automotive components and related products for production and trading purposes (including various types of automotive parts and accessories, moulds and tooling, automotive air-conditioner-related parts and accessories) from the Guangxi Automobile Group (the "Renewed Purchase (Materials and Parts) Transactions"); (iii) provide water and power supply services to the Guangxi Automobile Group (the "Renewed Utility Supply Transactions"); and (iv) procure IT development, operation and maintenance service from the Guangxi Automobile Group (the "New IT Service Transactions").

截至二零二二年十二月三十一日止年度後落 實的交易

(6) 二零二三年至二零二五年總協議

鑑於上述二零二零年至二零二二年總協 議(經補充協議及第二份補充協議修訂) 將於二零二二年十二月三十一日屆滿, 於二零二二年十一月十七日,五菱工業 與廣西汽車訂立二零二三年至二零二五 年總協議,以規管五菱工業集團與廣西 汽車集團之間的新訂持續關連交易(即 經重續銷售交易(定義見下文);經重續 採購(材料及零件)交易(定義見下文)、 經重續公用設施供應交易(定義見下文) 及新訂信息技術服務交易(定義見下 文)),年期由二零二三年一月一日起至 二零二五年十二月三十一日止為期三年。 二零二三年至二零二五年總協議之詳情 披露於本公司日期為二零二二年十一月 十七日之公佈及本公司日期為二零二二 年十二月二十二日之通函。

Accordingly, (i) the proposed annual caps of the Renewed Sale Transactions for the three years ended 31 December 2023, 2024 and 2025 were RMB310,000,000, RMB325,000,000 and RMB329,000,000 respectively; (ii) the proposed annual caps of the Renewed Purchase (Materials and Parts) Transactions for the three years ended 31 December 2023, 2024 and 2025 were RMB182,000,000, RMB182,500,000 and RMB186,300,000 respectively; (iii) the proposed annual caps of the Renewed Utility Supply Transactions for the three years ended 31 December 2023, 2024 and 2025 were RMB19,615,000, RMB20,503,000 and RMB21,597,000 respectively; and (iv). the proposed annual caps of the New IT Service Transactions for the three years ended 31 December 2023, 2024 and

2025 were RMB10,000,000, RMB15,000,000 and

RMB16,800,000 respectively.

The Wuling Industrial Group has been providing centralized procurement services to its group companies, customers and suppliers, such as supplying raw materials. Such centralized procurement mechanism strengthens the business relationships among the entities involved by enhancing their operation efficiency and productivity through the benefits of bulk purchases. In addition, the Wuling Industrial Group will continue to maintain a diversified revenue stream by supplying products to the Guangxi Automobile Group. The Wuling Industrial Group therefore would maintain the Renewed Sale Transactions to the Guangxi Automobile Group for another three-year term upon expiry of the existing terms of the relevant transactions on 31 December 2022.

The Wuling Industrial Group has been procuring from the Guangxi Automobile Group certain parts and components, as well as services, for the manufacture of products for a number of years. As a result of such long-term business relationship, the two groups have been familiar with the standards and specifications of products and services set by each other and have 據此, (i) 截至二零二三年、二零二四年 及二零二五年十二月三十一日止三個年 度,經重續銷售交易建議年度上限分別 為人民幣310,000,000元、人民幣 325,000,000元及人民幣329,000,000元; (ii) 截至二零二三年、二零二四年及二零 二五年十二月三十一日止三個年度,經 重續採購(材料及零件)交易建議年度 上限分別為人民幣182,000,000元、人民 幣182,500,000元及人民幣186,300,000 元; (iii) 截至二零二三年、二零二四年及 二零二五年十二月三十一日止三個年度, 經重續公用設施供應交易建議年度上限 分別為人民幣19,615,000元、人民幣 20,503,000元及人民幣21,597,000元;及 (iv) 截至二零二三年、二零二四年及二 零二五年十二月三十一日止三個年度, 新訂信息技術服務交易建議年度上限分 別為人民幣10,000,000元、人民幣 15,000,000元及人民幣16,800,000元。

五菱工業集團一直為其集團公司、客戶及供應商提供供應原材料等集中採購服務。有關集中採購機制透過大宗採購的裨益提升實體營運效率及產能,從而五菱正業集團將透過向廣西汽車集團提供,五菱工業集團將透過向廣西汽車集團提供,五菱工業集團將會在相關交易的現有條款於二零二二年十二月三十一日屆滿後,維持對廣西汽車集團的經重續銷售交易至額外三年期限。

五菱工業集團多年來一直向廣西汽車集 團採購用於產品製造之若干零部件以及 服務。由於已建立該長期業務關係,兩 個集團熟悉彼此之產品及服務標準及規 格,並能夠迅速及以具成本效益的方式

been able to respond quickly in a cost-efficient manner to any new requirements that the other group may request. In view of the above, the Wuling Industrial Group considers that it would be in its interests and benefits to secure a stable and reliable supply of materials for its production from the Guangxi Automobile Group under the 2023–2025 Master Agreement.

回應另一集團可能要求的任何新要求。 鑑於以上所述,五菱工業集團認為根據 二零二三年至二零二五年總協議向廣西 汽車集團取得穩定可靠的生產材料供應 符合其利益及權益。

The Wuling Industrial Group has been providing utilities services, such as the provision of water and electricity, to the Guangxi Automobile Group. Such centralized procurement mechanism strengthens the business relationships among the entities involved by enhancing their operation efficiency and productivity through the benefits of scale operation. In addition, the Wuling Industrial Group will continue to maintain a diversified revenue stream by providing utility services to the Guangxi Automobile Group. The Wuling Industrial Group therefore would maintain the Renewed Utility Supply Transactions for provision of utility services to the Guangxi Automobile Group for another three-year term upon expiry of the existing terms of the relevant transactions on 31 December 2022.

五菱工業集團一直向廣西汽車集團提供水電供應等公用設施服務。有關集團中採購機制透過規模營運的裨益提升實體間運效率及產能,從而加強所涉實體間之業務關係。此外,五菱工業集團將透過向廣西汽車集團提供公用設施服務繼工業集團將會在相關交易的現有條款統維持專工二年十二月三十一日屆滿後,維持向廣西汽車集團提供公用設施服務的經重續公用設施供應交易至額外三年期限。

Besides, due to the reorganization of the departments between the Company and Guangxi Automobile and the intention to cut the administrative cost of the Company, the staffs under the IT department of the Company have been transferred from the Company to Guangxi Automobile. Given that (i) the Company still requires IT service, including but not limited to (a) the maintenance on the network and server; and (b) the provision of daily maintenance, optimization, and upgrading services to the systems, during its daily operation; and (ii) Guangxi Automobile has been familiar with the IT operation of the Company and is able to fulfill the IT requirements raised by the Company in a cost-effective manner, the Wuling Industrial Group would request the Guangxi Automobile Group to provide New IT Service Transactions for three years ending 31 December 2025.

As the highest of the applicable percentage ratios (as set out in Rule 14.07 of the Listing Rules) for the proposed annual caps for each of the Renewed Sale Transactions and the Renewed Purchase (Materials and Parts) Transactions contemplated under the 2023-2025 Master Agreement, on annual basis, exceeded 5% but was less than 25% and such proposed annual caps were more than HK\$10 million, the Renewed Sale Transactions and the Renewed Purchase (Materials and Parts) Transactions constituted continuing connected transactions of the Company and were subject to the reporting, announcement, annual review and Independent Shareholders' approval requirements under Chapter 14A of the Listing Rules. In this regard, the Independent Shareholders' approval for the Renewed Sale Transactions and the Renewed Purchase (Materials and Parts) Transactions contemplated under the 2023-2025 Master Agreement, including their respective annual caps was obtained in the special general meeting of the Company held on 16 January 2023.

由於二零二三年至二零二五年總協議項 下進行之經重續銷售交易及經重續採購 (材料及零件)交易的建議年度上限之最 高適用百分比率(如上市規 則 第14.07條所載) 按年計超過5%但 少於25%,而有關建議年度上限超過 10,000,000港元,經重續銷售交易及經 重續採購(材料及零件)交易構成本公 司持續關連交易,須遵守上市規則第 14A章項下之申報、公佈、年度審閱及 獨立股東批准規定。就此,本公司已於 二零二三年一月十六日舉行之股東特別 大會上就二零二三年至二零二五年總協 議項下進行之經重續銷售交易及經重續 採購(材料及零件)交易(包括其各自年 度上限)取得獨立股東批准。

As the highest of the applicable percentage ratios (as set out in Rule 14.07 of the Listing Rules) for the proposed annual caps for each of the Renewed Utility Supply Transactions and the New IT Service Transactions contemplated under the 2023–2025 Master Agreement, on annual basis, exceeded 0.1% but was less than 5%, the Renewed Utility Supply Transactions and the New IT Service Transactions constituted continuing connected transactions of the Company which were subject to the announcement, reporting and annual review requirements under Rule 14A.76 of the Listing Rules, but exempted from the Independent Shareholders' approval requirements under Chapter 14A of the Listing Rules.

由於二零二三年至二零二五年總協議項下進行之經重續公用設施供應交易及新訂信息技術服務交易的建議年度上限之最高適用百分比率(如上市規則第14.07條所載)按年計超過0.1%但少於5%,經重續公用設施供應交易及新訂信息技術服務交易構成本公司持續關連交易,須遵守上市規則第14A.76條項下之公佈、申報及年度審閱規定,惟獲豁免上市規則第14A章項下之獨立股東批准規定。

#### **COMPLIANCE WITH LAWS AND REGULATIONS**

Compliance procedures are in place to ensure adherence to applicable laws, rules and regulations in particular, those have significant impact on the Group. The Board review and monitor the Group's policies and practices on compliance with legal and regulatory requirements on a regular basis. Any changes in the applicable laws, rules and regulations are brought to the attention of relevant employees and relevant operation units from time to time.

#### 遵守法例及法規

本集團已制定合規程序以確保遵守適用的法律、條例及規則,特別是對本集團有重大影響之法律、條例及規則。董事會定期檢討及監察本集團之政策及常規,以遵守法定及監管規定。相關僱員及相關營運單位亦不時留意適用法律、條例及規則出現之任何變動。

During the financial year ended 31 December 2022, save as certain deviations from the CG Code as contained in Appendix 14 of the Listing Rules, the Company has complied with the requirements under the bye-laws of the Company, the Listing Rules, the SFO and the Bermuda Companies Act., and all the applicable laws, as amended from time to time. Details of the Company's compliance with and the deviations from the code provisions set out in the CG Code are provided in the "CORPORATE GOVERNANCE REPORT" from pages 54 to 91 of this annual report.

截至二零二二年十二月三十一日止財政年度,除上市規則附錄14所載《企業管治守則》的若干偏離外,本公司已遵守本公司之公司細則、上市規則、證券及期貨條例、百慕達公司法以及所有適用法律(經不時修訂)之規定。有關本公司遵守及偏離《企業管治守則》所載守則條文之詳情載於本年報第54至91頁「企業管治報告」內。

To protect the privacy of its employees and the Shareholders and to safeguard the interests of its employees and the Shareholders, the Group has complied with the requirements of the Personal Data (Privacy) Ordinance, the Employment Ordinance, the Minimum Wage Ordinance, and the Ordinances relating to disability, sex, family status, race discrimination and occupational safety through established internal policies and/or procedures during the year.

於年內,為保障僱員及股東的私隱及維護僱員及股東的權益,本集團透過既定內部政策及/或程序遵守個人資料(私隱)條例、僱員補償條例、最低工資條例以及有關殘疾、性別、家庭地位、種族歧視及職業安全條例的要求。

#### REMUNERATION COMMITTEE

# The Remuneration Committee, which has been established in compliance with Rule 3.25 of the Listing Rules, for the purpose of, inter alia, reviewing the remuneration policy and structure and determination of the annual remuneration packages of the executive Directors and the senior management of the Company and other related matters, currently comprises three independent non-executive Directors including Mr. Mi Jianguo (chairman of Remuneration Committee), Mr. Ye Xiang and Mr. Wang Yuben, as well as non-executive Director, Mr. Li Zheng. Details of the duty and responsibility of the Remuneration Committee, as well as its work done during the year ended 31 December 2022 are set out in the "CORPORATE GOVERNANCE REPORT" from pages 54 to 91 of this annual report.

#### 薪酬委員會

根據上市規則第3.25條設立之薪酬委員會,旨在(其中包括)檢討本公司執行董事及高級管理人員之薪酬政策及架構以及釐定年度薪酬組合,並處理其他相關事項,現由三名獨立非執行董事米建國先生(薪酬委員會主席)、葉翔先生及王雨本先生以及非執行董事李正先生組成。有關薪酬委員會的職責及責任之詳情,以及其截至二零二二年十二月三十一日止年度工作完成情況載於本年報第54至91頁「企業管治報告」內。

#### **AUDIT COMMITTEE**

The Audit Committee, which has been established in compliance with the Rule 3.21 of the Listing Rules, for the purposes of, inter alia, reviewing and providing supervision over the Group's financial reporting system, risk management system and internal control system, currently comprises three independent non-executive Directors, namely Mr. Ye Xiang (chairman of the Audit Committee), Mr. Wang Yuben and Mr. Mi Jianguo, as well as non-executive Director, Mr. Li Zheng, in which one of them possesses the appropriate professional qualifications or accounting or related financial management expertise.

The audited consolidated financial statements for the year ended 31 December 2022 have been reviewed by the Audit Committee. Details of the duty and responsibility of the Audit Committee, as well as its work done during the year ended 31 December 2022 are set out in the "CORPORATE GOVERNANCE REPORT" from pages 54 to 91 of this annual report.

#### NOMINATION COMMITTEE

The Nomination Committee, which has been established in compliance with the Rule 3.27A of the Listing Rules, for the purpose of, inter alia, reviewing the composition and effectiveness of the Board functioning, as well as to assessing or making recommending on relevant matters relating to the appointment and/or re-election of the Directors, currently comprises Mr. Yuan Zhijun, (chairman of the Board and the Nomination Committee), three independent non-executive Directors including Mr. Ye Xiang, Mr. Wang Yuben and Mr. Mi Jianguo, as well as non-executive Director, Mr. Li Zheng. The late Mr. Lee Shing, former Vice-chairman of the Board, Chief Executive Officer, and an executive Director was also served as a member until his passing away on 23 January 2022. Details of the duty and responsibility of the Nomination Committee, as well as its work done during the year ended 31 December 2022 are set out in the "CORPORATE GOVERNANCE REPORT" from pages 54 to 91 of this annual report.

#### 審核委員會

根據上市規則第3.21條設立之審核委員會,旨在(其中包括)檢討及監督本集團財務申報制度、風險管理制度及內部監控制度,現由三名獨立非執行董事葉翔先生(審核委員會主席)、王雨本先生及米建國先生以及非執行董事李正先生組成,其中一人具備適當專業資格或會計或相關財務管理專長。

截至二零二二年十二月三十一日止年度之經審核綜合財務報表已由審核委員會審閱。有關審核委員會的職責及責任之詳情,以及其截至二零二二年十二月三十一日止年度工作完成情況載於本年報第54至91頁「企業管治報告」內。

#### 提名委員會

根據上市規則第3.27A條設立之提名委員會, 旨在(其中包括)檢討董事會之組成情況及 職能之成效,以及評估與委任及/或重新有關之事宜或就此提供推薦建議,現 董事會及提名委員會主席袁智軍先生、 獨立非執行董事禁翔先生、王雨本先生成。 建國先生以及非執行董事李正先生組成李 建國先生以及非執行董事李正先生組成李 是董事會副主席、行政總裁兼執行董事身 先生(已故)於二零二二年一月二十三日員會 先生(已故)於二零二二年一月二十三員會 前亦為提名委員會成員。有關提名委二二 前亦為提名委員會成員。有關提名零二二 十二月三十一日止年度工作完成情況載 年報第54至91頁「企業管治報告」內。

### REPORT OF THE DIRECTORS 董事會報告

#### **ESG COMMITTEE**

The Environmental, Social and Governance Committee ("ESG Committee") was established on 30 December 2020 for the principal objectives of monitoring the formulation and reporting work of the Group's strategies in relation to the environmental, social and governance ("ESG") issues, as well as assessing and defining the Group's risks in the aspects of ESG, so as to ensure the establishment of appropriate and effective ESG risk management measures and an internal control system. Through the internal reviewing procedures, the Board, with the assistance of the ESG Committee regularly arranges independent assessments and analyses the effectiveness and comprehensiveness of the related systems and procedures, so as to enhance the Group's ESG governance. It currently comprises two independent non-executive directors including Mr. Ye Xiang (chairman of the ESG Committee) and Mr. Wang Yuben, as well as Mr. Yuan Zhijun, chairman of the Board and Mr. Li Zheng, non-executive Director. The late Mr. Lee Shing, former Vice chairman of the Board, chief executive officer and an executive Director was also served as a member until his passing away on 23 January 2022. Details of the duty and responsibility of the ESG Committee, as well as its work done during the year ended 31 December 2022 are set out in the "CORPORATE GOVERNANCE REPORT" from pages 54 to 91 of this annual report.

The respective terms of reference of the Remuneration Committee, the Audit Committee and the Nomination Committee as amended from time to time, are set out in the websites of the Company (www.wuling.com.hk) and the Stock Exchange (www.hkexnews.hk).

#### PERMITTED INDEMNITY PROVISION

Pursuant to the Company's bye-laws, the Directors shall be indemnified against all losses and liabilities which they may incur in connection with their duties. The Company has arranged appropriate directors' and officers' liability insurance coverage for the Directors and officers of the Group.

#### ESG委員會

環境、社會及管治委員會(「ESG委員會」)於 二零二零年十二月三十日成立,旨在監督本 集團有關環境、社會及管治(「ESG」)事宜的 戰略制定及申報工作,同時評估及明確本集 團 ESG 方面的風險,以確保制定適當及有效 的ESG風險管理措施及內部監控系統。透過 內部檢討程序,董事會在ESG委員會協助下, 定期安排獨立評估,分析相關係統及程序的 有效性及全面性,以加強本集團的ESG治理。 其目前包括兩名獨立非執行董事,即葉翔先 生(ESG委員會主席)及王雨本先生,以及董 事會主席袁智軍先生和非執行董事李正先生。 前任董事會副主席、行政總裁兼執行董事李 誠先生(已故)於二零二二年一月二十三日身 故前亦為ESG委員會成員。有關ESG委員會 的職責及責任之詳情,以及其截至二零二二 年十二月三十一日止年度工作完成情況載於 本年報第54至91頁「**企業管治報告**」內。

薪酬委員會、審核委員會及提名委員會之職權範圍(經不時修訂)載於本公司網站(www.wuling.com.hk)及聯交所網站(www.hkexnews.hk)。

#### 獲准許彌償條文

根據本公司之公司細則,董事就履行其職務 而引致之任何損失或責任均可獲得彌償。本 公司已為本公司董事及高級職員安排恰當之 董事及高級職員責任保險。

### REPORT OF THE DIRECTORS

#### 董事會報告

#### **STAFFS**

As at 31 December 2022, the Group had approximately 8,700 employees. Total staff costs for the year ended 31 December 2022 were approximately RMB787,359,000 which details were set out in note 6 to the consolidated financial statements of this annual report.

Salaries of employees and directors are determined with reference to their duties and responsibilities in the Group and are maintained at competitive levels and bonus are granted on a discretionary basis. Other employee benefits include provident fund, insurance medical cover, subsidised educational and training programmes as well as the Share Option Scheme.

#### SUFFICIENCY OF PUBLIC FLOAT

As at the date of this report, based on information that is publicly available to the Company and within the knowledge of the Directors, the Company maintained sufficient public float, being not less then 25% of the Company's total issued share capital as required under the Listing Rules.

#### **AUDITOR**

The Board and the Audit Committee considered that it is good corporate governance practice to review the audit arrangement from time to time in order to enhance the independence of the Company's auditor. Deloitte Touche Tohmatsu ("Deloitte") has been holding office as the Company's auditor for over twelve years since 2007. With the recommendation of the audit committee of the Company, the Shareholders have approved the appointment of KPMG ("KPMG") as auditor of the Company in the annual general meeting of the Company held on 30 June 2020 ("2020 AGM"), following the retirement of Deloitte at the conclusion of the 2020 AGM.

#### 員工

於二零二二年十二月三十一日,本集團有約8,700名僱員。截至二零二二年十二月三十一日止年度,員工成本總額約為人民幣787,359,000元,詳情載於本年報綜合財務報表附註6。

僱員及董事之薪金乃參考彼等於本集團的職 責及責任而釐定,並維持具競爭力水平,而花 紅乃按酌情基準授出。其他僱員福利包括公 積金、醫療保險投保、資助教育及培訓課程及 購股權計劃。

#### 充足公眾持股量

於本報告日期,根據本公司可公開取得之資料及董事所知,本公司已按照上市規則之規定維持足夠之公眾持股量,即不少於本公司全部已發行股本之25%。

#### 核數師

董事會及審核委員會認為,為提升本公司核數師的獨立性,不時檢討核數安排乃良好的企業管治常規。德勤。關黃陳方會計師行(「德勤」)自二零零七年起擔任本公司之核數東市 過十二年。經本公司審核委員會建議,股東超 在本公司於二零二零年於東週年大會」)上東週年大會(「二零二零年股東週年大會」)上 批准在德勤於二零二零年股東週年大會結構 時退任後,委任畢馬威會計師事務所(「畢馬 威會計師事務所」)為本公司的核數師。

### REPORT OF THE DIRECTORS 董事會報告

Accordingly, KPMG has been appointed as the auditor of the Company to audit the consolidated financial statements of the Company prepared in accordance with the Hong Kong Financial Reporting Standards for the years ended 31 December 2020, 2021 and 2022 and will retire upon the conclusion of the 2023 AGM.

因此,畢馬威會計師事務所已獲委任為本公司核數師,以審核本公司根據香港財務報告 準則編製之截至二零二零年、二零二一年及 二零二二年十二月三十一日止年度之綜合財 務報表,及其將於二零二三年股東週年大會 結束時退任。

A resolution will be proposed at the 2023 AGM to approve the re-appointment of KPMG as auditor of the Company for the year ending 31 December 2023. 本公司將於二零二三年股東週年大會上提呈 一項決議案,以批准重新委任畢馬威會計師 事務所為本公司截至二零二三年十二月 三十一日止年度之核數師。

On behalf of the Board

代表董事會

Yuan Zhijun Chairman *主席* 袁智軍

29 March 2023

二零二三年三月二十九日



### To The Shareholders Of WULING MOTORS HOLDINGS LIMITED

(incorporated in Bermuda with limited liability)

#### **OPINION**

We have audited the consolidated financial statements of Wuling Motors Holdings Limited ("the Company") and its subsidiaries ("the Group") set out on pages 155 to 302, which comprise the consolidated statement of financial position as at 31 December 2022, the consolidated statement of profit or loss and other comprehensive income, the consolidated statement of changes in equity and the consolidated statement of cash flows for the year then ended and notes to the consolidated financial statements, including a summary of significant accounting policies.

In our opinion, the consolidated financial statements give a true and fair view of the consolidated financial position of the Group as at 31 December 2022 and of its consolidated financial performance and its consolidated cash flows for the year then ended in accordance with Hong Kong Financial Reporting Standards ("HKFRSs") issued by the Hong Kong Institute of Certified Public Accountants ("HKICPA") and have been properly prepared in compliance with the disclosure requirements of the Hong Kong Companies Ordinance.

#### **BASIS FOR OPINION**

We conducted our audit in accordance with Hong Kong Standards on Auditing ("HKSAs") issued by the HKICPA. Our responsibilities under those standards are further described in the Auditor's responsibilities for the audit of the consolidated financial statements section of our report. We are independent of the Group in accordance with the HKICPA's Code of Ethics for Professional Accountants ("the Code") together with any ethical requirements that are relevant to our audit of the consolidated financial statements in Bermuda, and we have fulfilled our other ethical responsibilities in accordance with these requirements and the Code. We believe that the audit evidence we have obtained is sufficient and appropriate to provide a basis for our opinion.

#### 致五菱汽車集團控股有限公司股東

(於百慕達註冊成立的有限公司)

#### 意見

本核數師(以下簡稱「我們」)已審計列載於第 155至302頁的五菱汽車集團控股有限公司(以 下簡稱「貴公司」)及其附屬公司(以下統稱 「貴集團」)的綜合財務報表,此財務報表包括 於二零二二年十二月三十一日的綜合財務狀 況表與截至該日止年度的綜合損益及其他全 面收益表、綜合權益變動表和綜合現金流量 表,以及綜合財務報表附註,包括主要會計政 策概要。

我們認為,該等綜合財務報表已根據香港會計師公會頒布的《香港財務報告準則》真實而中肯地反映了貴集團於二零二二年十二月三十一日的綜合財務狀況及截至該日止年度的綜合財務表現及綜合現金流量,並已遵照香港《公司條例》的披露要求妥為擬備。

#### 意見的基礎

我們已根據香港會計師公會頒布的《香港審計準則》進行審計。我們在該等準則下承擔的責任已在本報告「核數師就審計綜合財務報表承擔的責任」部分中作進一步闡述。根據香港會計師公會頒布的《專業會計師道德守則》(以下簡稱「守則」)以及與我們對百慕達獨別》(以下簡稱「守則」)以及與我們對百慕達獨別》的對為報表的審計相關的道德要求,以及所對為報表的審計相關的道德要求,以及所對為數數,並已履行這些道德要求,以及所對其他專業道德責任。我們相信,我們所獲得的審計憑證能充足及適當地為我們的審計意見提供基礎。

#### **KEY AUDIT MATTERS**

Key audit matters are those matters that, in our professional judgement, were of most significance in our audit of the consolidated financial statements of the current period. These matters were addressed in the context of our audit of the consolidated financial statements as a whole, and in forming our opinion thereon, and we do not provide a separate opinion on these matters.

#### 關鍵審計事項

關鍵審計事項是根據我們的專業判斷,認為對本期綜合財務報表的審計最為重要的事項。這些事項是在我們審計整體綜合財務報表及出具意見時進行處理的。我們不會對這些事項提供單獨的意見。

Impairment assessment of property, plant and equipment 物業、廠房及設備減值評估

Refer to note 12 to the consolidated financial statements on pages 228 to 230 and the accounting policies on pages 187 to 189.

請參見第228至230頁綜合財務報表附註12以及第187至189頁的會計政策。

The Key Audit Matter 關鍵審計事項 How the matter was addressed in our audit 我們審計如何處理關鍵審計事項

As at 31 December 2022, the carrying amount of the property, plant and equipment amounted to RMB2.910 million.

於二零二二年十二月三十一日,物業、廠房及設備的 賬面值為人民幣2,910,000,000元。

In view of the continuing decline of segment revenue and segment profit of certain operating segments of the Group in the past few years, management considered that impairment indicators of the Group's property, plant and equipment existed at the reporting date.

鑑於過去數年貴集團若干經營分部的分部收入及分部溢利持續下降,管理層認為貴集團物業、廠房和設備於報告日存在減值跡象。

The management of the Group performed impairment assessment by comparing the carrying amounts and the recoverable amounts of the property, plant and equipment that has impairment indicators. For the year ended 31 December 2022, the management of the Group determined that an impairment loss of RMB22,000,000 was required in respect of the property, plant and equipment.

貴集團管理層通過比較具有減值跡象的物業、廠房及設備的賬面值與可收回金額進行減值評估。截至二零二二年十二月三十一日止年度,貴集團管理層釐定物業,廠房及設備的減值虧損為人民幣22.000,000元。

Our audit procedures to assess the impairment assessment of property, plant and equipment included the following:

我們用於評估物業、廠房及設備的減值評估的審計程序包括以下內容:

- evaluating management's process and procedures for the identification of indicators of potential impairment of the Group's property, plant and equipment with reference to the requirements of prevailing accounting standards;
- 參照現行會計準則的要求,評估管理層於識別貴 集團物業、廠房和設備的潛在減值跡象方面的流 程及程序;
- assessing management's identification of CGUs and the allocation of assets and liabilities to these CGUs with reference to the requirements of the prevailing accounting standards;
- 參照現行會計準則的要求,評估管理層對現金產 生單位的識別以及資產和負債予該等現金單位的 分配;
- obtaining and inspecting the valuation reports prepared by the external valuer engaged by management;
- 獲取並檢查由管理層聘請的外部估價師編寫的估值報告;

#### **KEY AUDIT MATTERS** (Continued)

#### 關鍵審計事項(續)

#### The Key Audit Matter 關鍵審計事項

How the matter was addressed in our audit 我們審計如何處理關鍵審計事項

and objectivity of the external valuer; 評估外部估值師的勝任力、能力和客觀性;

The estimate of recoverable amounts was based on the value in use of cash-generating units ("CGUs") to which the property, plant and equipment belong. The management of the Group engaged an external valuer to carry out the impairment assessment which adopted discounted cash flow forecasts to estimate the value in use of CGUs.

可收回金額的估計是基於物業,廠房及設備所屬的 現金產生單位的使用價值。貴集團管理層委聘外部 估值師進行減值評估,該評估採用折現現金流量預 測來估計現金產生單位的使用價值。  involving our internal valuation specialists to assist us in evaluating the methodology used by external valuer in the preparation of the discounted cash flow forecast for each CGU with reference to the requirements of the prevailing accounting standards and assessing whether the discount rates applied in the discounted cash flow forecasts were

evaluating the competence, capabilities

聘請我們之內部估值專員協助我們參照現行會計準則的要求,評估外部估值師在為每個現金產生單位編製折現現金流量預測所採用的方法,並評估折現現金流量預測中採用的折現率是否介於同一行業其他可資比較公司採用的範圍內;

within the range adopted by other comparable companies in the same industry;

Key assumptions used in the discounted cash flow forecasts included discount rates, sales growth rates and gross profit margins.

折現現金流量預測中採用的主要假設包括折現率, 銷售增長率和毛利率。

We identified impairment assessment of property, plant and equipment as a key audit matter because the determination of the recoverable amount of each CGU involves significant management judgement which is inherently uncertain and could be subject to management bias.

我們將物業,廠房及設備的減值評估確定為關鍵審計事項,因為釐定每個現金產生單位的可收回金額涉及重大的管理層判斷,而該等判斷存在固有的不確定性,並可能受到管理層偏見的影響。

- challenging the key assumptions adopted in the discounted cash flow forecasts, in particular with respect to the sales growth rates and gross profit margins, by comparing these with historical performance, budget, future business plan of the Group and our understanding of the Group's business and available market data;
- 將折現現金流量預測所採用的主要假設,特別是有關銷售增長率及毛利率的假設,與貴集團的過往表現、預算、未來業務計劃及吾等對貴集團業務的瞭解及可用市場資料進行比較,以提出質疑;
- performing a retrospective review by comparing prior year cash flows forecasts with the actual results in the current year and making enquiries of management as to the reasons for any significant variations identified to assess whether this is any indication of management bias;
- 將過往年度的現金流量預測與本年度的實際業績 進行比較,進行追溯檢討,並向管理層探詢任何 重大差異的原因,以評估此情況是否顯示管理層 有任何偏見;

#### **KEY AUDIT MATTERS** (Continued)

#### 關鍵審計事項(續)

#### The Key Audit Mattel 關鍵審計事項

How the matter was addressed in our audit 我們審計如何處理關鍵審計事項

- evaluating the sensitivity analyses of key assumptions prepared by the external valuer engaged by management and considering the resulting impact on the conclusion reached by management and whether there were any indicators of management bias; and
- 評估管理層委聘的外部估介師對主要假設所作的 敏感度分析,並考慮對管理層得出的結論的影響, 以及是否存在任何管理層偏頗的跡象;及
- assessing the reasonableness of the disclosures in the consolidated financial statements in respect of impairment assessment of property, plant and equipment with reference to the requirements of the prevailing accounting standards.
- 參照現行會計準則的要求,評估綜合財務報表中關於物業、廠房和設備減值評估的披露是否合理。

### Loss allowance for trade receivables 應收賬款虧損撥備

Refer to note 19 to the consolidated financial statements on pages 244 to 245 and the accounting policies on pages 181 to 186.

請參見第244至245頁綜合財務報表附註19以及第181至186頁的會計政策。

#### The Key Audit Matter 關鍵審計事項

At 31 December 2022, the Group had a significant balance of gross trade receivables which amounted to RMB2,342 million, representing approximately 15% of the Group's total assets at that date, against which an allowance of RMB78 million for expected credit losses (ECLs) was recorded.

於二零二二年十二月三十一日,貴集團應收賬款總額餘額較大,為人民幣2,342,000,000元,約佔貴集團該日總資產的15%,據此計提人民幣78,000,000元的預期信貸虧損撥備。

#### How the matter was addressed in our audi 我們審計如何處理關鍵審計事項

Our audit procedures to assess the loss allowance for trade receivables included the following: 我們評估應收賬款虧損撥備的審計程序包括以下各項:

- obtaining an understanding of and assessing the design, implementation and operating effectiveness of key internal controls relating to credit control, debt collection and estimating the credit loss allowance;
- 瞭解及評估與信貸控制、追收賬款及估計信貸虧 損撥備有關的主要內部控制的設計、實施及運作 成效;
- evaluating the Group's policy for estimating the credit loss allowance with reference to the requirements of the prevailing accounting standards;
- 參照現行會計準則的要求,評估貴集團估計信貸 虧損撥備的政策;

#### **KEY AUDIT MATTERS** (Continued)

#### 關鍵審計事項(續)

The Key Audit Mattel 關鍵審計事項 How the matter was addressed in our audit 我們審計如何處理關鍵審計事項

The Group measures the loss allowance at an amount equal to the lifetime ECL of the trade receivables. The Group estimates the ECL by using a provision matrix which is based on the Group's historical default rates, and takes into consideration of current economic conditions and forward-looking information that is reasonable and supportable available without undue costs or effort. In addition, trade receivables from related parties and creditimpaired trade receivables are assessed for ECL individually.

貴集團按相當於應收賬款全期預期信貸虧損的金額 計量虧損撥備。貴集團採用撥備矩陣對預期信貸虧 損進行估計。該撥備矩陣基於貴集團的歷史違約率, 並考慮當前經濟狀況以及無需付出不必要的成本或 努力而可獲得的合理且可支持的前瞻性資料。此外, 個別評估應收關連方賬款和信貸減值應收賬款。

We identified the loss allowance for trade receivables as a key audit matter because determining the level of loss allowance is inherently subjective which requires significant management judgement.

我們將應收賬款之虧損撥備列為關鍵審計事項,原因是釐定虧損撥備水平本身具有主觀性,需要管理層作出重大判斷。

- assessing whether items were correctly categorised in the trade receivables ageing report by comparing individual items therein with sales invoices and other relevant underlying documentation, on a sample basis; and
- 以抽樣方式將應收賬款賬齡報告中的個別項目與 銷售發票及其他相關文件進行比較,以評估該等 項目是否正確分類;及
- assessing the reasonableness of management's estimates of loss allowance for trade receivables, including those from related parties and credit-impaired debtors, by examining the information used by management to derive such estimates, including testing the accuracy of the historical default data and evaluating whether the historical default rates are appropriately adjusted based on current economic conditions and forward-looking information, the financial condition of the related parties and credit-impaired debtors, and relevant information obtained from other audit procedures.
- 評估管理層對應收賬款(包括來自關連方及信用 受損債務人的應收賬款)虧損撥備的估計是否合 理,方法為審查管理層用以得出該等估計的資料, 包括測試歷史違約資料的準確性,並評估歷史違 約率是否根據目前的經濟狀況及前瞻性資料、關 連方及信用受損債務人的財務狀況,以及從其他 審計程序獲得的相關資料作出適當調整。

## INFORMATION OTHER THAN THE CONSOLIDATED FINANCIAL STATEMENTS AND AUDITOR'S REPORT THEREON

The directors are responsible for the other information. The other information comprises all the information included in the annual report, other than the consolidated financial statements and our auditor's report thereon.

Our opinion on the consolidated financial statements does not cover the other information and we do not express any form of assurance conclusion thereon.

In connection with our audit of the consolidated financial statements, our responsibility is to read the other information and, in doing so, consider whether the other information is materially inconsistent with the consolidated financial statements or our knowledge obtained in the audit or otherwise appears to be materially misstated.

If, based on the work we have performed, we conclude that there is a material misstatement of this other information, we are required to report that fact. We have nothing to report in this regard.

### RESPONSIBILITIES OF THE DIRECTORS FOR THE CONSOLIDATED FINANCIAL STATEMENTS

The directors are responsible for the preparation of the consolidated financial statements that give a true and fair view in accordance with HKFRSs issued by the HKICPA and the disclosure requirements of the Hong Kong Companies Ordinance and for such internal control as the directors determine is necessary to enable the preparation of consolidated financial statements that are free from material misstatement, whether due to fraud or error.

In preparing the consolidated financial statements, the directors are responsible for assessing the Group's ability to continue as a going concern, disclosing, as applicable, matters related to going concern and using the going concern basis of accounting unless the directors either intend to liquidate the Group or to cease operations, or have no realistic alternative but to do so.

The directors are assisted by the Audit Committee in discharging their responsibilities for overseeing the Group's financial reporting process.

#### 綜合財務報表以外的其他資料及 我們就此發出的核數師報告

董事需對其他信息負責。其他信息包括刊載 於年報內的全部信息,但不包括綜合財務報 表及我們的核數師報告。

我們對綜合財務報表的意見並不涵蓋其他信息,我們亦不對該等其他信息發表任何形式的鑒證結論。

結合我們對綜合財務報表的審計,我們的責任是閱讀其他信息,在此過程中,考慮其他信息是否與綜合財務報表或我們在審計過程中所了解的情況存在重大抵觸或者似乎存在重大錯誤陳述的情況。

基於我們已執行的工作,如果我們認為其他信息存在重大錯誤陳述,我們需要報告該事實。在這方面,我們沒有任何報告。

#### 董事就綜合財務報表承擔的責任

董事須負責根據香港會計師公會頒布的《香港財務報告準則》及香港《公司條例》的披露要求擬備真實而中肯的綜合財務報表,並對其認為為使綜合財務報表的擬備不存在由於欺詐或錯誤而導致的重大錯誤陳述所需的內部控制負責。

在擬備綜合財務報表時,董事負責評估貴集團持續經營的能力,並在適用情況下披露與持續經營有關的事項,以及使用持續經營為會計基礎,除非董事有意將貴集團清盤或停止經營,或別無其他實際的替代方案。

董事於審核委員會之協助下履行監督貴集團 財務報告程序的職責。

## AUDITOR'S RESPONSIBILITIES FOR THE AUDIT OF THE CONSOLIDATED FINANCIAL STATEMENTS

Our objectives are to obtain reasonable assurance about whether the consolidated financial statements as a whole are free from material misstatement, whether due to fraud or error, and to issue an auditor's report that includes our opinion. This report is made solely to you, as a body, in accordance with Section 90 of the Bermuda Companies Act 1981, and for no other purpose. We do not assume responsibility towards or accept liability to any other person for the contents of this report.

Reasonable assurance is a high level of assurance but is not a guarantee that an audit conducted in accordance with HKSAs will always detect a material misstatement when it exists. Misstatements can arise from fraud or error and are considered material if, individually or in the aggregate, they could reasonably be expected to influence the economic decisions of users taken on the basis of these consolidated financial statements.

As part of an audit in accordance with HKSAs, we exercise professional judgement and maintain professional scepticism throughout the audit. We also:

- Identify and assess the risks of material misstatement of the consolidated financial statements, whether due to fraud or error, design and perform audit procedures responsive to those risks, and obtain audit evidence that is sufficient and appropriate to provide a basis for our opinion. The risk of not detecting a material misstatement resulting from fraud is higher than for one resulting from error, as fraud may involve collusion, forgery, intentional omissions, misrepresentations or the override of internal control.
- Obtain an understanding of internal control relevant to the audit in order to design audit procedures that are appropriate in the circumstances but not for the purpose of expressing an opinion on the effectiveness of the Group's internal control.

#### 核數師就審計綜合財務報表承擔 的責任

我們的目標,是對綜合財務報表整體是否不存在由於欺詐或錯誤而導致的重大錯誤陳述取得合理保證,並出具包括我們意見的核數師報告。我們是按照百慕達1981年《公司法案》第90條的規定,僅向整體股東報告。除此以外,我們的報告不可用作其他用途。我們概不就本報告的內容,對任何其他人士負責或承擔法律責任。

合理保證是高水準的保證,但不能保證按照 《香港審計準則》進行的審計,在某一重大錯 誤陳述存在時總能發現。錯誤陳述可以由欺 詐或錯誤引起,如果合理預期它們單獨或滙 總起來可能影響綜合財務報表使用者依賴綜 合財務報表所作出的經濟決定,則有關的錯 誤陳述可被視作重大。

在根據《香港審計準則》進行審計的過程中, 我們運用了專業判斷,保持了專業懷疑態度。 我們亦:

- 識別和評估由於欺詐或錯誤而導致綜合 財務報表存在重大錯誤陳述的風險,設 計及執行審計程序以應對這些風險,以 及獲取充足和適當的審計憑證,作為我 們意見的基礎。由於欺詐可能涉及串謀、 偽造、蓄意遺漏、虛假陳述,或淩駕於內 部監控之上,因此未能發現因欺詐而導 致的重大錯誤陳述的風險高於未能發現 因錯誤而導致的重大錯誤陳述的風險。
- 了解與審計相關的內部監控,以設計適當的審計程序,但目的並非對貴集團內部監控的有效性發表意見。

## AUDITOR'S RESPONSIBILITIES FOR THE AUDIT OF THE CONSOLIDATED FINANCIAL STATEMENTS (Continued)

#### Evaluate the appropriateness of accounting policies used and the reasonableness of accounting estimates and related disclosures made by the directors.

- Conclude on the appropriateness of the directors' use of the going concern basis of accounting and, based on the audit evidence obtained, whether a material uncertainty exists related to events or conditions that may cast significant doubt on the Group's ability to continue as a going concern. If we conclude that a material uncertainty exists, we are required to draw attention in our auditor's report to the related disclosures in the consolidated financial statements or, if such disclosures are inadequate, to modify our opinion. Our conclusions are based on the audit evidence obtained up to the date of our auditor's report. However, future events or conditions may cause the Group to cease to continue as a going concern.
- Evaluate the overall presentation, structure and content of the consolidated financial statements, including the disclosures, and whether the consolidated financial statements represent the underlying transactions and events in a manner that achieves fair presentation.
- Obtain sufficient appropriate audit evidence regarding the financial information of the entities or business activities within the Group to express an opinion on the consolidated financial statements. We are responsible for the direction, supervision and performance of the group audit. We remain solely responsible for our audit opinion.

We communicate with the Audit Committee regarding, among other matters, the planned scope and timing of the audit and significant audit findings, including any significant deficiencies in internal control that we identify during our audit.

#### 核數師就審計綜合財務報表承擔 的責任(續)

- 評價董事所採用會計政策的恰當性及作出會計估計和相關披露的合理性。
- 對董事採用持續經營會計基礎的恰當性 作出結論。根據所獲取的審計憑證,確 定是否存在與事項或情況有關的重大不 確定性,從而可能導致對貴集團的持續 經營能力產生重大疑慮。如果我們認為 存在重大不確定性,則有必要在核數師 存在重大不確定性,則有必要在核數師 報告中提請使用者注意綜合財務不足,則 我們應當發表非無保留意見。我們的審計 憑證。然而,未來事項或情況可能導致 貴集團不能持續經營。
- 評價綜合財務報表的整體列報方式、結構和內容,包括披露,以及綜合財務報表是否中肯反映交易和事項。
- 就貴集團內實體或業務活動的財務資料 獲取充足、適當的審計憑證,以便對綜 合財務報表發表意見。我們負責貴集團 審計的方向、監督和執行。我們為審計 意見承擔全部責任。

除其他事項外,我們與審核委員會溝通了計劃的審計範圍、時間安排、重大審計發現等,包括我們在審計中識別出內部控制的任何重大缺陷。

### INDEPENDENT AUDITOR'S REPORT

#### 獨立核數師報告

## AUDITOR'S RESPONSIBILITIES FOR THE AUDIT OF THE CONSOLIDATED FINANCIAL STATEMENTS (Continued)

We also provide the Audit Committee with a statement that we have complied with relevant ethical requirements regarding independence and communicate with them all relationships and other matters that may reasonably be thought to bear on our independence and, where applicable, actions taken to eliminate threats or safeguards applied.

From the matters communicated with the Audit Committee, we determine those matters that were of most significance in the audit of the consolidated financial statements of the current period and are therefore the key audit matters. We describe these matters in our auditor's report unless law or regulation precludes public disclosure about the matter or when, in extremely rare circumstances, we determine that a matter should not be communicated in our report because the adverse consequences of doing so would reasonably be expected to outweigh the public interest benefits of such communication.

The engagement partner on the audit resulting in this independent auditor's report is Liu Hin Pan.

#### 核數師就審計綜合財務報表承擔 的責任(續)

我們還向審核委員會提交聲明, 説明我們已符合有關獨立性的相關專業道德要求, 並與他們溝通有可能合理地被認為會影響我們獨立性的所有關係和其他事項, 以及為消除對獨立性的威脅所採取的行動或防範措施。

從與審核委員會溝通的事項中·我們確定哪些事項對本期綜合財務報表的審計最為重要,因而構成關鍵審計事項。我們在核數師報告中描述這些事項·除非法律法規不允許公開披露這些事項·或在極端罕見的情況下,如果合理預期在我們報告中溝通某事項造成的負面後果超過產生的公眾利益·我們決定不應在報告中溝通該事項。

出具本獨立核數師報告的審計項目合夥人是 廖顯斌。

#### KPMG 畢馬威會計師事務所

Certified Public Accountants 執業會計師 8th Floor, Prince's Building 10 Chater Road Central, Hong Kong 香港中環 遮打道10號 太子大廈8樓

29 March 2023 二零二三年三月二十九日

# CONSOLIDATED STATEMENT OF PROFIT OR LOSS AND OTHER COMPREHENSIVE INCOME 綜合損益及其他全面收益表

FOR THE YEAR ENDED 31 DECEMBER 2022 截至二零二二年十二月三十一日止年度

		NOTES 附註	2022 二零二二年 <i>RMB'000</i> 人民幣千元	2021 二零二一年 <i>RMB'000</i> 人民幣千元
Revenue	<b>收入</b> 商品及服務	4	12,563,268	14 2/2 041
Goods and services Rental	租金		32,339	14,362,941 45,566
Total revenue	總收入		12,595,607	14,408,507
Cost of sales and services	銷售及服務成本		(11,687,119)	(13,322,660)
Gross profit	毛利		908,488	1,085,847
Other income	其他收入	5(a)	214,760	215,479
Other gains and losses Impairment (losses) credit under expected credit loss model, net	其他收益及虧損 預期信貸虧損模式下之 減值(虧損)抵免,	5(b)	(10,724)	(26,775)
of reversals of impairment losses	扣除減值虧損撥回	38(b)	(18,931)	22,355
Selling and distribution costs General and administrative	銷售及分銷成本 一般及行政開支		(116,342)	(232,913)
expenses Research and development	研發開支		(488,015)	(577,317)
expenses			(319,465)	(408,360)
Share of results of associates	應佔聯營公司之業績	15	(2,546)	(6,526)
Share of results of joint ventures	應佔合資公司之業績	16	(3,788)	(2,043)
Finance costs	融資成本	6(a)	(116,840)	(115,661)
Profit (loss) before taxation	除税前溢利(虧損)	6	46,597	(45,914)
Income tax (expense) credit	所得税(開支)抵免	7	(6,559)	54
Profit (loss) for the year	年內溢利(虧損)		40,038	(45,860)
Other comprehensive income (expense) for the year (after tax)	年內其他全面收益(開支) (税後)			
Items that will not be reclassified to profit or loss:	將不會重新歸類至損益 之項目:			
Revaluation surplus resulting from	因物業、廠房及設備			
the change from property, plant	以及使用權資產			
and equipment and right-of-use	變更為投資物業產生			
assets to investment properties	的重估盈餘		6,059	-
Fair value loss on equity instrument	按公平值計入其他全面			
at fair value through other	收益(「按公平值計入			
comprehensive income	其他全面收益」)的			
("FVTOCI")	權益工具之公平值		(104)	
	虧損		(106)	

### CONSOLIDATED STATEMENT OF PROFIT OR LOSS AND OTHER **COMPREHENSIVE INCOME (CONTINUED)**

綜合損益及其他全面收益表(續)

FOR THE YEAR ENDED 31 DECEMBER 2022 截至二零二二年十二月三十一日止年度

		NOTES 附註	2022 二零二二年 <i>RMB'000</i> 人民幣千元	2021 二零二一年 <i>RMB'000</i> 人民幣千元
Items that may be reclassified	其後可能重新歸類至			
subsequently to profit or loss:  Exchange differences on translation	<i>損益之項目:</i> 換算中國大陸以外經營			
of operations outside Mainland	業務所產生之匯兑			
China	差額		4,058	(3,436)
Fair value gain (loss) on bills	按公平值計入其他全面			
receivable at FVTOCI	收益的應收票據之 公平值收益(虧損)		2,439	(7,990)
Other comprehensive income	年內其他全面收益(開支)			, , , , , , , , , , , , , , , , , , ,
(expense) for the year			12,450	(11,426)
Total comprehensive income	年內全面收益(開支)			
(expense) for the year	總額			
			52,488	(57,286)
Profit (loss) for the year attributable	以下各方應佔年內溢利			
to:	(虧損):		00 (44	(
Owners of the Company	本公司擁有人		22,611	(24,148)
Non-controlling interests	非控股權益		17,427	(21,712)
Total	總計		40,038	(45,860)
Total comprehensive income	以下各方應佔年內全面			
(expense) for the year	收益(開支)總額:			
attributable to:				
Owners of the Company	本公司擁有人		31,779	(32,451)
Non-controlling interests	非控股權益		20,709	(24,835)
Total	總計		52,488	(57,286)
Profit (loss) per share	每股溢利(虧損)	11		
Basic	基本		RMB0.69 cent	RMB(0.74) cent
			人民幣0.69分	人民幣(0.74)分
Diluted	攤薄		RMB0.69 cent	RMB(0.74) cent
			人民幣0.69分	人民幣(0.74)分

The notes on pages 163 to 302 form part of these financial 第163至302頁之附註構成本財務報表之部分。 statements. Details of dividends payable to equity shareholders of the Company are set out in note 10.

應付本公司權益股東之股息的詳情載於附註 10 °

## CONSOLIDATED STATEMENT OF FINANCIAL POSITION 綜合財務狀況表

AT 31 DECEMBER 2022 於二零二二年十二月三十一日

			2022 二零二二年	2021 二零二一年
		NOTES	— <b>令</b> ——+ RMB'000	—令— <sup>—</sup> + RMB'000
		附註	人民幣千元	人民幣千元
NON-CURRENT ASSETS	非流動資產			
Property, plant and equipment	物業、廠房及設備	12	2,910,411	3,149,655
Right-of-use assets	使用權資產	13	272,539	219,502
Intangible assets	無形資產		60,942	26,055
Investment properties	投資物業	14	441,915	452,093
Interests in associates	於聯營公司之權益	15	854,226	301,172
Interests in joint ventures	於合營公司之權益	16	102,056	174,630
Deposits paid for acquisition of	收購物業、廠房及設備			
property, plant and equipment	已付按金		19,874	14,440
Equity instrument at FVTOCI	按公平值計入其他全面			
	收益的權益工具	17	44,707	2,048
			4,706,670	4,339,595
CURRENT ASSETS	流動資產			
Inventories	存貨	18	1,250,225	1,745,523
Trade and other receivables	應收賬款及其他應收款項	19	2,481,201	2,664,609
Bills receivable at FVTOCI	按公平值計入其他全面			
	收益之應收票據	20	4,508,147	3,789,160
Financial assets at fair value	按公平值計入損益			
through profit or loss ("FVTPL")	(「按公平值計入損益」)			
	之金融資產	28	13,661	-
Prepaid tax	預付税項		2,819	2,969
Pledged bank deposits	已質押銀行存款	22	608,076	643,933
Bank balances and cash	銀行結餘及現金	22	1,974,617	1,835,735
			10,838,746	10,681,929
CURRENT LIABILITIES	流動負債			
Trade and other payables	應付賬款及其他應付款項	23	6,659,530	7,350,218
Contract liabilities	合約負債	24	147,413	195,660
Lease liabilities	租賃負債	25	54,884	6,570
Provision for warranty	保養撥備	26	87,152	95,023
Bank borrowings	銀行借貸	27	1,426,451	1,558,488
Advances drawn on bills	附追索權之已貼現應收			
receivable discounted with	票據所提取墊款			
recourse		27	3,395,997	2,876,265
Financial liabilities at FVTPL	按公平值計入損益之			
	金融負債	28	-	14,200
			11,771,427	12,096,424
NET CURRENT LIABILITIES	淨流動負債 ————————————————————————————————————		(932,681)	(1,414,495)
TOTAL ASSETS LESS CURRENT	總資產減流動負債			
LIABILITIES			3,773,989	2,925,100

### CONSOLIDATED STATEMENT OF FINANCIAL POSITION (CONTINUED) 綜合財務狀況表(續)

AT 31 DECEMBER 2022 於二零二二年十二月三十一日

		NOTES 附註	2022 二零二二年 <i>RMB'000</i> 人民幣千元	2021 二零二一年 <i>RMB'000</i> 人民幣千元
NON-CURRENT LIABILITIES	非流動負債			
Contract liabilities	合約負債	24	8,006	9,472
Lease liabilities	租賃負債	25	33,638	4,218
Amount due to an associate	應付一間聯營公司款項	15	-	50,000
Bank borrowings	銀行借貸	27	822,329	_
Deferred tax liabilities	遞延税項負債	29	30,135	28,240
			894,108	91,930
NET ASSETS	資產淨額		2,879,881	2,833,170
CAPITAL AND RESERVES	 資本及儲備			
Share capital	股本	30	11,782	11,782
Reserves	儲備		1,901,330	1,868,853
Equity attributable to owners of the	本公司擁有人應佔權益			
Company			1,913,112	1,880,635
Non-controlling interests	非控股權益		966,769	952,535
			2,879,881	2,833,170

The consolidated financial statements on pages 155 to 302 載於第155頁至第302頁之綜合財務報表已獲 were approved and authorized for issue by the board of 董事會於二零二三年三月二十九日批准及授 directors on 29 March 2023 and are signed on its behalf 權刊發·並由下列人士代表簽署: by:

Mr. Yuan Zhijun 袁智軍先生 **CHAIRMAN** 主席

Mr. Yang Jianyong 楊劍勇先生 **EXECUTIVE DIRECTOR** 執行董事

The notes on page 163 to 302 form part of these financial 第163至302頁之附註構成本財務報表之部分。 statements.

### CONSOLIDATED STATEMENT OF CHANGES IN EQUITY

### 綜合權益變動表

FOR THE YEAR ENDED 31 DECEMBER 2022 截至二零二二年十二月三十一日止年度

		Attributable to owners of the Company 本公司擁有人應佔													
		Share capital 股本	Share premium 股份溢價	Exchange reserve 匯兑儲備	Contributed surplus 實繳盈餘	Statutory reserve 法定儲備	Capital Reserve 資本儲備	Debt instruments at FVTOCI reserve 按公平值 計入其他 全面收益的 債務工具儲備		Share-based compensation reserve 以股份 為基礎的 薪酬儲備	Property revaluation reserve 物業 重估儲備	Retained profits 保留溢利	Sub-total 小計	Non- controlling interests 非控股權益	Total總計
		RMB'000 人民幣千元 (note 30) (附註30)	RMB'000 人民幣千元	RMB'000 人民幣千元	RMB'000 人民幣千元 (note i) (附註i)	RMB'000 人民幣千元 (note ii) (附註ii)	RMB'000 人民幣千元 (note ii) (附註ii)	RMB'000 人民幣千元	RMB'000 人民幣千元	RM8'000 人民幣千元	RMB'000 人民幣千元	RMB'000 人民幣千元	RMB'000 人民幣千元	RMB'000 人民幣千元	RMB'000 人民幣千元
At 1 January 2021	於二零二一年一月一日	11,043	633,205	806	35,763	391,784	18,505	(15,961)	(19,952)	-	23,748	395,624	1,474,565	1,018,471	2,493,036
Loss for the year Other comprehensive expense for the year	年內虧損 年內其他全面開支	-	-	(3,436)	-	-	-	(4,867)	-	-	-	(24,148)	(24,148)	(21,712)	(45,860 (11,426
Total comprehensive expense for the year	年內全面開支總額			(3,436)		-	-	(4,867)	=	=	-	(24,148)	(32,451)	(24,835)	(57,286
Dividends approved in respect of the previous year (note 10)  Top-up placing and	以前年度批准的股息 (附註10) 先舊後新配售及認購行	-	-	-	-	-	-	-	-	-	-	(8,096)	(8,096)	-	(8,096
subscription exercise (note 30(ii)) Dividend recognized as distribution to non-controlling	動(附註30(们)) 確認為分派予非控股 權益之股息	739	445,295	-	-	-	-	-	-	-	-	-	446,034	-	446,034
interests Loss of control of	失去一間附屬公司之	-	-	-	-	-	-	-	-	-	-	-	-	(8,553)	(8,553
a subsidiary Transfers Equity settled share-based	控制權 轉撥 權益結算以股份為基礎	-	-	-	-	46,939	-	-	-	583	-	(46,939)		(32,548)	(32,548
transactions Subtotal	之交易 小計	739	445,295			46,939	-	-	-	583	-	(55,035)	583 438,521	(41,101)	583 397,420
At 1 January 2022	於二零二二年一月一日	11,782	1,078,500	(2,630)	35,763	438,723	18,505	(20,828)	(19,952)		23,748	316,441	1,880,635	952,535	2,833,170
Profit for the year Other comprehensive income (expense)	年內溢利 年內其他全面收益 (開支)	-	-	-	-	-	-	-	-	-	-	22,611	22,611	17,427	40,038
for the year		-		4,058	-	-	-	1,485	(65)	-	3,690	-	9,168	3,282	12,450
Total comprehensive income (expense) for the year	年內全面收益(開支) 總額	-	-	4,058	-	-	-	1,485	(65)	-	3,690	22,611	31,779	20,709	52,488
Dividends approved in respect of the previous year (note 10) Dividend recognized as distribution to	以前年度批准的股息 (附註10) 確認為分派予非控股 權益之股息	-	-	-	-	-	-	-	-	-	-	(8,451)	(8,451)	-	(8,451
non-controlling interests Equity settled share-based	權益結算以股份為基礎	-	-	-	-	-	-	-	-	-	-	-	-	(6,475)	(6,475
transactions	之交易	-	-	-	-	-	-	-	-	9,149	-	-	9,149	- (/ 475)	9,149
Subtotal  At 31 December 2022	小計 於二零二二年 十二月三十一日	11,782	1,078,500	1,428	35,763	438,723	18,505	(19,343)	(20,017)	9,149	27,438	(8,451)	1,913,112	966,769	2,879,881

#### CONSOLIDATED STATEMENT OF CHANGES IN EQUITY (CONTINUED) 綜合權益變動表(續)

FOR THE YEAR ENDED 31 DECEMBER 2022 截至二零二二年十二月三十一日止年度

notes:

- (i) The Group's (as defined in note 1) contributed surplus represents (a) the difference between the nominal value of the shares of the subsidiaries acquired pursuant to a group reorganization on 30 October 1992, over the nominal value of the Company's (as defined in note 1) shares issued in exchange therefore; (b) the transfer of the credit arising from a capital reduction on 19 June 2006; and (c) the transfer of the share premium and the absorption of accumulated losses on 27 May 2011.
- According to the relevant requirement in the memorandum of association of the subsidiaries established in the People's Republic of China (the "PRC"), a portion of their profits after taxation, as determined by the board of directors of those subsidiaries, is transferred to the PRC general reserve, with certain PRC subsidiaries may stop such transfer when the reserve balance reaches 50% of their registered capital. The transfer to the reserve must be made before the distribution of a dividend to equity owners. The general reserve fund can be used to offset the losses of the previous years, if any.
- The capital reserve represents the deemed capital contribution arising on acquisition of a subsidiary, Liuzhou Wuling Motors Industrial Company Limited ("Wuling Industrial"), from Guangxi Automobile Holdings Limited ("Guangxi Automobile"), which is the ultimate holding company of the Company by virtue of its 100% equity interest in Wuling (Hong Kong) Holdings Limited ("Wuling HK").

附註:

- 本集團(定義見附註1)之實繳盈餘指(a)根據 (i) 一九九二年十月三十日進行之集團重組所收 購附屬公司之股份面值與本公司(定義見附 註1)發行以作交換之股份面值之差額; (b) 於二零零六年六月十九日削減股本產生之進 賬額之轉撥;及(c)於二零一一年五月二十七 日轉撥股份溢價及確認累計虧損。
- 根據中華人民共和國(「中國」)境內成立之 附屬公司組織章程大綱之有關規定,該等公 司需轉撥部分除稅後溢利至中國一般儲備, 轉撥款額由有關附屬公司之董事會釐定,而 若干中國附屬公司可能於儲備結餘達其註冊 資本50%後停止轉撥。該等公司必須向該儲 備作出轉撥後,方可向股權擁有人分派股息。 一般儲備基金可用作抵銷以往年度之虧損(如 有)。
- 資本儲備指向廣西汽車集團有限公司(「廣西 汽車」) 收購附屬公司柳州五菱汽車工業有限 公司(「五菱工業」)所產生之視作資本出資, 廣西汽車因擁有五菱(香港)控股有限公司 (「五菱香港」)的100%的股權,是本公司最終 控股公司。

statements.

The notes on pages 163 to 302 form part of these financial 第163至302頁之附註構成本財務報表之部分。

## CONSOLIDATED STATEMENT OF CASH FLOWS 綜合現金流量表

FOR THE YEAR ENDED 31 DECEMBER 2022 截至二零二二年十二月三十一日止年度

			2022 二零二二年	2021
		NOTES	—◆——+ RMB'000	二零二一年 <i>RMB'000</i>
		附註	人民幣千元	人民幣千元
OPERATING ACTIVITIES	經營活動			
Profit (Loss) before taxation	除税前溢利(虧損)		46,597	(45,914)
Adjustments for:	就下列各項之調整:			, , ,
Write-down (reversal of write-down)	存貨撇減(撇減撥回),	40	4 205	(05.5.40)
of inventories, net Bank interest income	淨額 銀行利息收入	18 5(a)	1,295 (100,413)	(25,548) (66,872)
Depreciation of property, plant and	物業、廠房及設備以及	5(a)	(100,413)	(00,072)
equipment and right-of-use assets	使用權資產折舊	12,13	435,874	380,462
Gain on disposal of a subsidiary	出售一間附屬公司收益	5(b)	-	(10,793)
Foreign exchange loss, net	外匯虧損,淨額	5(b)	16,199	593
Finance costs  Fair value change of financial assets/	融資成本 按公平值計入損益之金融資	6(a)	116,840	115,661
liabilities at FVTPL	產/負債之公平值變動	5(b)	(13,661)	14,200
Fair value change of investment	投資物業之公平值變動	- ()	· /	,
properties		5(b)	1,745	12,543
(Gain) Loss on disposal of property,	處置物業、廠房及設備之	F (I-)	(15.010)	10.740
plant and equipment Equity settled share based payment	(收益)虧損 以權益結算以股份為基礎	5(b)	(15,919)	12,749
expenses	的開支	6(b)	9,149	583
Impairment losses (credit) under	預期信貸虧損模型下之減			
expected credit loss model, net	值虧損(抵免),淨額	38(b)	18,931	(22,355)
Impairment loss on property, plant	物業、廠房及設備之減值 虧損	E(b)	22,000	
and equipment Income from the transfer of patents	轉讓專利所得收入	5(b) 5(a)	(51,572)	
Share of results of associates	應佔聯營公司之業績	15	2,546	6,526
Share of results of joint ventures	應佔合營公司之業績	16	3,788	2,043
Operating cash flows before	營運資金變動前之經營現金			
movements in working capital	流量		493,399	373,878
Decrease (Increase) in inventories Decrease in trade and other	存貨減少(增加) 應收賬款及其他應收款項		494,003	(370,517)
receivables	減少		155,852	1,104,995
Increase in bills receivable at FVTOCI	按公平值計入其他全面收入			.,,
(note)	之應收票據增加(附註)		(9,151,252)	(7,376,385)
Decrease in trade and other payables	應付賬款及其他應付款項		(400 422)	(105.022)
Decrease in contract liabilities	減少 合約負債減少		(689,432) (49,713)	(195,933) (303,647)
Decrease in provision for warranty	保養撥備減少		(7,871)	(938)
Cash used in operations	經營所用現金		(8,755,014)	(6,768,547)
Income tax paid	已付所得税		(5,583)	(6,758)
NET CASH USED IN OPERATING ACTIVITIES	經營業務所用現金淨額		(8,760,597)	(6,775,305)
INVESTING ACTIVITIES	投資活動			
Placement of pledged bank deposits	存放已質押銀行存款		(1,871,611)	(1,746,617)
Purchase of property, plant and equipment	收購物業、廠房及設備 開發開士		(323,154)	(382,754)
Development expenditure Disposal of a subsidiary	開發開支 出售一間附屬公司		(60,791)	(26,055) (9,734)
Disposal of a substituty  Disposal of a joint venture	出售一間合營公司		22,521	(7,734)
Investments in an associate	於聯營公司之投資		(520,734)	_
Withdrawal of pledged bank deposits	提取已質押銀行存款		1,907,468	1,784,429
Proceeds from the transfer of patents	轉讓專利所得款項		51,572	-
Proceeds from disposal of property, plant and equipment	出售物業、廠房及設備所得 款項		106,150	100,375
Proceeds from government grant	政府補助所得款項		27,831	22,486
Dividend received from a joint venture	自一間合營公司收取股息		3,500	3,500
Bank interest income received	已收銀行利息收入		100,413	66,872
NET CASH USED IN INVESTING ACTIVITIES	投資活動所用現金淨額		(556,835)	(187,498)

### CONSOLIDATED STATEMENT OF CASH FLOWS (CONTINUED)

綜合現金流量表(續)

FOR THE YEAR ENDED 31 DECEMBER 2022 截至二零二二年十二月三十一日止年度

		2022 二零二二年 <i>RMB'000</i> 人民幣千元	2021 二零二一年 <i>RMB'000</i> 人民幣千元
FINANCING ACTIVITIES	融資活動		
Advances drawn on bills receivable	應收票據所提取墊款		
(note)	(附註)	8,891,060	7,401,090
Bank borrowings raised	新增銀行借貸	2,006,122	2,408,472
Repayment to Guangxi Automobile	償還廣西汽車集團款項		
Group (included in other	(計入其他應付款項)		
payables)		(11,398)	(8,150)
Repayment of bank borrowings	償還銀行借貸	(1,332,752)	(2,304,554)
Top-up placing and subscription	先舊後新配售及認購行動		
exercise		-	446,034
Interest paid	已付利息	(50,717)	(30,165)
Dividend paid	已付股息	(8,451)	(8,096)
Dividend paid to non-controlling	已付非控股權益股息		
interests		(6,475)	(8,553)
Payment of lease liabilities	租賃負債付款	(31,511)	(43,823)
NET CASH GENERATED FROM	融資活動產生之現金淨額		
FINANCING ACTIVITIES		9,455,878	7,852,255
NET INCREASE IN CASH AND CASH	現金及現金等值項目增加		
EQUIVALENTS	淨額	138,446	889,452
CASH AND CASH EQUIVALENTS AT	於一月一日之現金及現金等值		
1 JANUARY	項目	1,835,735	946,575
EFFECT OF FOREIGN EXCHANGE	外幣匯率變動之影響,淨額		
RATE CHANGES, NET		436	(292)
CASH AND CASH EQUIVALENTS AT	於十二月三十一日之現金及現		
31 DECEMBER, represented by	金等值項目,指:銀行結餘		
bank balances and cash	及現金	1,974,617	1,835,735

note: An increase in bills receivable at FVTOCI of RMB9,151,252,000 (2021: RMB7,376,385,000) and advance drawn on bills receivable of RMB8,891,060,000 (2021: RMB7,401,090,000) were included in operating activities and financing activities, respectively upon discounting these bills receivables.

附註:按公平值計入其他全面收入之應收票據增加人民幣9,151,252,000元(二零二一年:人民幣7,376,385,000元)及應收票據所提取墊款人民幣8,891,060,000元(二零二一年:人民幣7,401,090,000元)乃於貼現該等應收票據後分別計入經營業務及融資活動。

The notes on pages 163 to 302 form part of these financial 第163至302頁之附註構成本財務報表之部分。 statements.

FOR THE YEAR ENDED 31 DECEMBER 2022 截至二零二二年十二月三十一日止年度

#### 1. GENERAL INFORMATION

Wuling Motors Holdings Limited (the "Company") is a public limited company incorporated in Bermuda as an exempted company with limited liability and its shares are listed on the Main Board of The Stock Exchange of Hong Kong Limited (the "Stock Exchange"). Its immediate parent is Wuling HK and its ultimate parent is Guangxi Automobile.

The Company acts as an investment holding company and its subsidiaries (collectively referred to as the "Group") are engaged in the manufacturing and trading of vehicles' power supply systems, automotive components and accessories and commercial vehicles assembly, trading of steels, and provision of water and power supply. The details of its principal subsidiaries are disclosed in note 41.

The consolidated financial statements are presented in Renminbi ("RMB"), which is also the functional currency of the Company.

#### 2. SIGNIFICANT ACCOUNTING POLICIES

#### (a) Statement of compliance

These consolidated financial statements have been prepared in accordance with all applicable Hong Kong Financial Reporting Standards ("HKFRSs"), which collective term includes all applicable individual Hong Kong Financial Reporting Standards, Hong Kong Accounting Standards ("HKASs") and Interpretations issued by the Hong Kong Institute of Certified Public Accountants ("HKICPA"), accounting principles generally accepted in Hong Kong and the disclosure requirements of the Hong Kong Companies Ordinance. These consolidated financial statements also comply with the applicable disclosure provisions of the Rules Governing the Listing of Securities on the Stock Exchange. Significant accounting policies adopted by the Group are set out below.

#### 1. 一般資料

五菱汽車集團控股有限公司(「本公司」) 為於百慕達註冊成立之獲豁免公眾有限 責任公司,其股份在香港聯合交易所有 限公司(「聯交所」)主板上市。其直接母 公司為五菱香港,而其最終母公司為廣 西汽車。

本公司為一間投資控股公司,與其附屬公司統稱(「本集團」)從事製造和買賣汽車動力系統,汽車零部件及配件以及商用整車、鋼材貿易,以及提供用水及動力供應服務。其主要附屬公司之詳情於附註41內披露。

綜合財務報表以人民幣(「人民幣」)呈列,而人民幣亦為本公司之功能貨幣。

#### 2. 主要會計政策

#### (a) 合規聲明

#### 綜合財務報表附註

FOR THE YEAR ENDED 31 DECEMBER 2022 截至二零二二年十二月三十一日止年度

#### 2. SIGNIFICANT ACCOUNTING POLICIES

(Continued)

#### (a) Statement of compliance (Continued)

The HKICPA has issued certain amendments to HKFRSs that are first effective or available for early adoption for the current accounting period of the Group. Note 2(c) provides information on any changes in accounting policies resulting from initial application of these developments to the extent that they are relevant to the Group for the current accounting periods reflected in these financial statements.

### (b) Basis of preparation of the consolidated financial statements

In preparing the consolidated financial statements, the directors of the Company have given careful consideration to the future liquidity and going concern of the Group in light of the Group's current liabilities exceeded its current assets by approximately RMB933 million (2021: approximately RMB1,414 million). The directors of the Company are of the opinion that, after due and careful enquiry taking into account the continuous financial support provided from Guangxi Automobile Holdings Limited ("Guangxi Automobile"), which is a state-controlled company established in the PRC with the Stateowned Assets Supervision and Administration Commission of the People's Government of Guangxi Zhuang Autonomous Region (廣西壯族 自治區人民政府國有資產監督管理委員會) and having a long standing reputation in the automobile industry in the PRC, and the financial resources available to the Group, including internally generated funds, the available banking facilities for issuance of bills payable and bank borrowings and assets available to pledge for obtaining further banking facilities, the Group has, in the absence of unforeseeable circumstances, sufficient financial resources to meet its financial obligations as they fall due for the foreseeable future.

#### 2. 主要會計政策(續)

#### (a) 合規聲明(續)

香港會計師公會已經頒佈若干自本會計年度起生效或可供本集集 提前採納的經修訂之香港財務報告準則。初次應用該等與本集與有關的香港財務報告準則所引致當前會計期間之會計政策變動,已反映於本財務報表內,有關資料載列於附註2(c)。

#### (b) 綜合財務報表編製基準

編製綜合財務報表時,本公司董事 已就本集團流動負債超出其流動 資產約人民幣933,000,000元(二 零二一年: 約人民幣1,414,000,000 元)周詳考慮未來流動資金及本集 團持續經營問題。本公司董事認 為,經作出審慎查詢,計及廣西汽 車集團有限公司(「廣西汽車」), 一間由廣西壯族自治區人民政府 國有資產監督管理委員會於中國 成立之國有控股公司,並於中國之 汽車行業已建立長久之聲譽,持續 提供的財務支持及本集團現有財 務資源,包括內部產生資金、就發 出應付票據及銀行借貸之可動用 銀行融資額度,以及可用於抵押以 進一步獲取銀行融資的資產,本集 團在並無不可預見情況下有足夠 財務資源於可見未來在財務承擔 到期時履行責任。

FOR THE YEAR ENDED 31 DECEMBER 2022 截至二零二二年十二月三十一日止年度

#### 2. SIGNIFICANT ACCOUNTING POLICIES

(Continued)

### (b) Basis of preparation of the consolidated financial statements (Continued)

Accordingly, the directors of the Company believe that it is appropriate to prepare the consolidated financial statements on a going concern basis without including any adjustments that would be required should the Group fail to continue as a going concern.

The consolidated financial statements have been prepared on the historical cost basis except for investment properties and certain financial instruments that are measured at fair values at the end of the reporting period, as explained in the accounting policies set out below.

The preparation of the consolidated financial statements in conformity with HKFRSs requires management to make judgements, estimates and assumptions that affect the application of policies and reported amounts of assets, liabilities, income and expenses. The estimates and associated assumptions are based on historical experience and various other factors that are believed to be reasonable under the circumstances, the results of which form the basis of making the judgements about carrying values of assets and liabilities that are not readily apparent from other sources. Actual results may differ from these estimates.

The estimates and underlying assumptions are reviewed on an ongoing basis. Revisions to accounting estimates are recognised in the period in which the estimate is revised if the revision affects only that period, or in the period of the revision and future periods if the revision affects both current and future periods.

Judgements made by management in the application of HKFRSs that have significant effect on the financial statements and major sources of estimation uncertainty are discussed in note 3.

#### 2. 主要會計政策(續)

#### (b) 綜合財務報表編製基準(續)

因此,本公司董事相信以持續經營 基準編製綜合財務報表屬恰當,毋 須包括任何於本集團在未能滿足 持續經營條件下所需計入之調整。

除於報告期末按公平值計算之投資物業及若干金融工具(於下文所載會計政策闡述)外,綜合財務報表乃根據歷史成本基準編製。

本集團持續就所作估計及相關假設作出審閱。會計估計之修訂如只影響當期,則有關會計估計修訂於當期確認。如該項會計估計之修訂影響當期及往後期間,則有關修訂於當期及往後期間確認。

管理層在應用香港財務報告準則 而作出之判斷,對財務報表及估計 不確定因素的主要來源有重大影 響者,乃於附註3內詳述。

#### 綜合財務報表附註

FOR THE YEAR ENDED 31 DECEMBER 2022 截至二零二二年十二月三十一日止年度

#### 2. SIGNIFICANT ACCOUNTING POLICIES

(Continued)

#### (c) Changes in accounting policies

The HKICPA has issued a number of amendments to HKFRSs that are first effective for the current accounting period of the Group. None of these developments are relevant to the Group. The Group has not applied any new standard or interpretation that is not yet effective for the current accounting period.

#### (d) Subsidiaries and non-controlling interests

Subsidiaries are entities controlled by the Group. The Group controls an entity when it is exposed, or has rights, to variable returns from its involvement with the entity and has the ability to affect those returns through its power over the entity. When assessing whether the Group has power, only substantive rights (held by the Group and other parties) are considered.

An investment in a subsidiary is consolidated into the consolidated financial statements from the date that control commences until the date that control ceases. Intra-group balances, transactions and cash flows and any unrealised profits arising from intra-group transactions are eliminated in full in preparing the consolidated financial statements. Unrealised losses resulting from intra-group transactions are eliminated in the same way as unrealised gains but only to the extent that there is no evidence of impairment.

Non-controlling interests represent the equity in a subsidiary not attributable directly or indirectly to the Company, and in respect of which the Group has not agreed any additional terms with the holders of those interests which would result in the Group as a whole having a contractual obligation in respect of those interests that meets the definition of a financial liability. For each business combination, the Group can elect to measure any non-controlling interests either at fair value or at the non-controlling interests' proportionate share of the subsidiary's net identifiable assets.

#### 2. 主要會計政策(續)

#### (c) 會計政策變動

香港會計師公會已頒佈多項於本 集團之本會計期間首次生效之香 港財務報告準則修訂。該等修訂均 與本集團無關。本集團並無應用任 何於本會計期間尚未生效之新訂 準則或詮釋。

#### (d) 附屬公司及非控股權益

附屬公司指本集團所控制實體。倘本集團承受或有權藉參與實體業務而享有可變回報,並有能力運用 其對該實體的權力影響該等回報, 則本集團對該實體擁有控制權。在 評估本集團是否有權時,僅會考慮 本集團及其他各方所持實際權利。

非控股權益指並非由本公司直接或間接於附屬公司應佔的權益, 或間接於附屬公司應佔的權益, 達成任何額外條款,從而令本 達成任何額外條款,從而令 在總體上對該等權益產生 在總體上對該等權益產生 在總體上對該等權益於性責任。 業務合併而言,本集團可選擇屬 平值或按非控股權益於 可識別淨資產之分佔比例計量 何非控股權益。

FOR THE YEAR ENDED 31 DECEMBER 2022 截至二零二二年十二月三十一日止年度

#### 2. SIGNIFICANT ACCOUNTING POLICIES

(Continued)

### (d) Subsidiaries and non-controlling interests (Continued)

Non-controlling interests are presented in the consolidated statement of financial position within equity, separately from equity attributable to the owners of the Company. Non-controlling interests in the results of the Group are presented on the face of the consolidated statement of profit or loss and other comprehensive income as an allocation of the total profit or loss and total comprehensive income for the year between non-controlling interests and the owners of the Company. Loans from holders of non-controlling interests and other contractual obligations towards these holders are presented as financial liabilities in the consolidated statement of financial position in accordance with notes 2(u) or (v) depending on the nature of the liability.

Changes in the Group's interests in a subsidiary that do not result in a loss of control are accounted for as equity transactions, whereby adjustments are made to the amounts of controlling and non-controlling interests within consolidated equity to reflect the change in relative interests, but no adjustments are made to goodwill and no gain or loss is recognised.

When the Group loses control of a subsidiary, it is accounted for as a disposal of the entire interest in that subsidiary, with a resulting gain or loss being recognised in profit or loss. Any interest retained in that former subsidiary at the date when control is lost is recognised at fair value and this amount is regarded as the fair value on initial recognition of a financial asset (see note 2(f)) or, when appropriate, the cost on initial recognition of an investment in an associate or joint venture (see note 2(e)).

#### 2. 主要會計政策(續)

#### (d) 附屬公司及非控股權益(續)

倘本集團於附屬公司之權益變動 不會導致喪失控制權,則作為權益 交易入賬,據此,於綜合權益內之 控股及非控股權益金額會作出調 整,以反映相關權益轉變,但不會 對商譽作出調整且不會確認盈虧。

當本集團喪失對附屬公司之控制權·將按出售於該附屬公司之所有權益入賬,而所產生之盈虧於損益中確認。任何在喪失控制權之公司權益按公司權益按公司權益被認,而此金額被視為初步確認金融資產之公平值(見附註2(f))或(如適當)初步確認於聯營公司或合營公司(見附註2(e))投資的成本。

#### 綜合財務報表附註

FOR THE YEAR ENDED 31 DECEMBER 2022 截至二零二二年十二月三十一日止年度

#### 2. SIGNIFICANT ACCOUNTING POLICIES

(Continued)

#### (e) Associates and joint ventures

An associate is an entity in which the Group or Company has significant influence, but not control or joint control, over its management, including participation in the financial and operating policy decisions.

A joint venture is an arrangement whereby the Group or Company and other parties contractually agree to share control of the arrangement, and have rights to the net assets of the arrangement.

An investment in an associate or a joint venture is accounted for in the consolidated financial statements under the equity method. Under the equity method, the investment is initially recorded at cost, adjusted for any excess of the Group's share of the acquisition-date fair values of the investee's identifiable net assets over the cost of the investment (if any). The cost of the investment includes purchase price, other costs directly attributable to the acquisition of the investment, and any direct investment into the associate or joint venture that forms part of the Group's equity investment. Thereafter, the investment is adjusted for the post acquisition change in the Group's share of the investee's net assets and any impairment loss relating to the investment (see note 2(I)(ii)). At each reporting date, the Group assesses whether there is any objective evidence that the investment is impaired. Any acquisition-date excess over cost, the Group's share of the postacquisition, post-tax results of the investees and any impairment losses for the year are recognised in the consolidated statement of profit or loss, whereas the Group's share of the post-acquisition post-tax items of the investees' other comprehensive income is recognised in the consolidated statement of profit or loss and other comprehensive income.

#### 2. 主要會計政策(續)

#### (e) 聯營公司及合營公司

聯營公司指本集團或本公司對其 有重大影響·但並無控制或共同控 制其管理層的實體·包括參與其財 務和經營決策。

合營公司為本集團或本公司及其 他人士按合約同意分配控制權及 淨資產擁有權之安排。

於一間聯營公司或一間合營公司 之投資乃按權益法入賬及列入綜 合財務報表。根據權益法,投資乃 初步以成本入賬,並就本集團應佔 投資對象之可識別資產淨值於收 購日之公平值超過投資成本之部 分(如有)作出調整。投資成本包 括購買價、收購該投資的直接應佔 其他成本,及構成本集團權益投資 一部分的於該聯營公司或合營公 司的任何直接投資。其後,就本集 團佔投資對象資產淨值在收購後 的變動及與該項投資有關的任何 減值虧損對該項投資作出調整(見 附註2(I)(ii))。於各報告日期,本集 團評估是否存在投資發生減值的 任何客觀證據。任何於收購日超出 成本的資產、本集團應佔投資對象 在收購後及已除税的業績及年度 內的任何減值虧損均在綜合收益 表內確認,而本集團應佔投資對象 其他全面收益在收購後及已除税 項目則在綜合損益及其他全面收 益表內確認。

FOR THE YEAR ENDED 31 DECEMBER 2022 截至二零二二年十二月三十一日止年度

#### 2. SIGNIFICANT ACCOUNTING POLICIES

(Continued)

#### **(e)** Associates and joint ventures (Continued)

When the Group's share of losses exceeds its interest in the associate or the joint venture, the Group's interest is reduced to nil and recognition of further losses is discontinued except to the extent that the Group has incurred legal or constructive obligations or made payments on behalf of the investee. For this purpose, the Group's interest is the carrying amount of the investment under the equity method, together with any other long-term interests that in substance form part of the Group's net investment in the associate or the joint venture, after applying the ECL model to such other long-term interests where applicable (see note 2(I)(i)).

Unrealised profits and losses resulting from transactions between the Group and its associates and joint venture are eliminated to the extent of the Group's interest in the investee, except where unrealised losses provide evidence of an impairment of the asset transferred, in which case they are recognised immediately in profit or loss.

If an investment in an associate becomes an investment in a joint venture or vice versa, the retained interest is not remeasured. Instead, the investment continues to be accounted for under the equity method.

In all other cases, when the Group ceases to have significant influence over an associate or joint control over a joint venture, it is accounted for as a disposal of the entire interest in that investee, with a resulting gain or loss being recognised in profit or loss. Any interest retained in that former investee at the date when significant influence or joint control is lost is recognised at fair value and this amount is regarded as the fair value on initial recognition of a financial asset (see note 2(f)).

#### 2. 主要會計政策(續)

#### (e) 聯營公司及合營公司(續)

本集團與其聯營公司及合營公司 之間交易所產生的未變現溢利及 虧損乃按本集團所佔投資對象的 權益比率抵銷,但若未變現虧損證 明已轉讓的資產出現減值,則該等 虧損乃即時於損益確認。

若對聯營公司的投資轉變為對合 營公司的投資,剩餘權益不再重新 計量,反之亦然。取而代之,該項 投資會繼續按權益法入賬。

於所有其他情況下,當本集團對一間聯營公司不再有重大影響力或不再有對合營公司共同控制權時,其被入賬列作出售被投資方損於配體。任何在喪失重大影響力或。任何在喪失重大影響力投資對象權益按公平值確認,而此金額被視為初步確認金融資產之公平值(見附註2(f))。

#### 綜合財務報表附註

FOR THE YEAR ENDED 31 DECEMBER 2022 截至二零二二年十二月三十一日止年度

#### 2. SIGNIFICANT ACCOUNTING POLICIES

(Continued)

#### (e) Associates and joint ventures (Continued)

In the Company's consolidated statement of financial position, investments in associates and joint venture are stated at cost less impairment losses (see note 2(I)).

### (f) Other investments in debt and equity securities

The Group's policies for investments in debt and equity securities, other than investments in subsidiaries, associates and joint ventures, are set out below.

Investments in debt and equity securities are recognised/derecognised on the date the Group commits to purchase/sell the investment. The investments are initially stated at fair value plus directly attributable transaction costs, except for those investments measured at fair value through profit or loss (FVTPL) for which transaction costs are recognised directly in profit or loss. For an explanation of how the Group determines fair value of financial instruments, see note 38(c). These investments are subsequently accounted for as follows, depending on their classification.

#### (i) Investments other than equity investments

Non-equity investments held by the Group are classified into one of the following measurement categories:

— amortised cost, if the investment is held for the collection of contractual cash flows which represent solely payments of principal and interest. Interest income from the investment is calculated using the effective interest method (see note 2(x)(b)(iii)).

#### 2. 主要會計政策(續)

#### (e) 聯營公司及合營公司(續)

於本公司的綜合財務狀況表中,於聯營公司及合營公司的投資按成本減減值虧損(見附註2(I))列賬。

#### (f) 於債務及股本證券之其他投資

本集團對於債務及股本證券之投資(不包括於附屬公司、聯營公司及合營公司之投資)的政策載於下文。

#### (i) 股本投資以外的投資

本集團持有的非股本投資分 類為以下計量類別之一:

一 攤銷成本,倘持有投資的目的為收取合約現金流量,即純粹為獲取本金及利息付款。投資所得利息收入乃使用實際利率法計算(見附註2(x)(b)(iii))。

FOR THE YEAR ENDED 31 DECEMBER 2022 截至二零二二年十二月三十一日止年度

#### 2. SIGNIFICANT ACCOUNTING POLICIES

(Continued)

- (f) Other investments in debt and equity securities (Continued)
  - (i) Investments other than equity investments (Continued)
    - fair value through other comprehensive income (FVTOCI) - recycling, if the contractual cash flows of the investment comprise solely payments of principal and interest and the investment is held within a business model whose objective is achieved by both the collection of contractual cash flows and sale. Changes in fair value are recognised in other comprehensive income, except for the recognition in profit or loss of expected credit losses, interest income (calculated using the effective interest method) and foreign exchange gains and losses. When the investment is derecognised, the amount accumulated in other comprehensive income is recycled from equity to profit or loss.
    - fair value through profit or loss (FVTPL)
      if the investment does not meet the
      criteria for being measured at
      amortised cost or FVTOCI (recycling).
      Changes in the fair value of the
      investment (including interest) are
      recognised in profit or loss.

#### 2. 主要會計政策(續)

- (f) 於債務及股本證券之其他投資 (續)
  - (i) 股本投資以外的投資(續)
    - 按公平值計入其他全 面收入(「按公平值計 入其他全面收入|)一 可劃轉,倘投資的合約 現金流量僅包括本金 及利息付款,並且按目 標為收回合約現金流 量及銷售之業務模式 持有投資。公平值之變 動於其他全面收入內 確認,惟預期信貸虧 損、利息收入(按實際 利率法計算)及匯兑收 益及虧損則於損益確 認。於終止確認該投資 時,於其他全面收入內 累計之金額由權益轉 入損益。
    - 一 按公平值計入損益,倘 投資不符合按攤銷成 本或按公平值計入其 他全面收入(可劃轉) 計量之準則。投資之公 平值變動(包括利息) 於損益確認。

#### 綜合財務報表附註

FOR THE YEAR ENDED 31 DECEMBER 2022 截至二零二二年十二月三十一日止年度

#### 2. SIGNIFICANT ACCOUNTING POLICIES

(Continued)

### (f) Other investments in debt and equity securities (Continued)

#### (ii) Equity investments

An investment in equity securities is classified as FVTPL unless the equity investment is not held for trading purposes and on initial recognition of the investment the Group makes an irrevocable election to designate the investment at FVTOCI (non-recycling) such that subsequent changes in fair value are recognised in other comprehensive income.

Such elections are made on an instrumentby-instrument basis, but may only be made if the investment meets the definition of equity from the issuer's perspective. Where such an election is made, the amount accumulated in other comprehensive income remains in the fair value reserve (non-recycling) until the investment is disposed of. At the time of disposal, the amount accumulated in the fair value reserve (non-recycling) is transferred to retained earnings. It is not recycled through profit or loss. Dividends from an investment in equity securities, irrespective of whether classified as at FVTPL or FVTOCI, are recognised in profit or loss as other income in accordance with the policy set out in note 2(x)(b)(ii).

#### (a) Derivative financial instruments

Derivative financial instruments are recognised at fair value. At the end of each reporting period the fair value is remeasured. The gain or loss on remeasurement to fair value is recognised immediately in profit or loss, except where the derivatives qualify for cash flow hedge accounting or hedges of net investment in a foreign operation, in which case recognition of any resultant gain or loss depends on the nature of the item being hedged.

#### 2. 主要會計政策(續)

#### (f) 於債務及股本證券之其他投資 (續)

#### (ii) 股本投資

於股本證券之投資被分類為 按公平值計入損益,除非股 有且於初步確認該投資過時, 本集團選擇指定投資通過(不 可劃轉)計量,由此,隨後不 可劃轉)計量,由此,隨後公 平值之變動於其他全面收入 內確認。

該等選擇以工具為基礎作出, 但僅會在發行人認為投資滿 足股本之定義的情况下作出。 倘作出此選擇,在該投資被 出售前,其他全面收入中累 計的金額仍保留在公平值儲 備(不可劃轉)中。在出售 時,於公平值儲備(不可劃 轉)中累計的金額會轉入保 留溢利,且不會轉入損益。來 自於股本證券之投資的股息, 不論是否分類為按公平值計 入損益或按公平值計入其他 全面收入,均根據附註2(x) (b)(ii) 所載政策在損益中確 認為其他收益。

#### (q) 衍生金融工具

衍生金融工具按公平值確認。公平值於各報告期末重新計量。衍生金融工具重新評估其公平值產生的收益或虧損,除滿足現金流量對沖會計或對沖於海外業務投資淨額的要求以外,即時計入損益,在虧間況下,任何隨之產生的收益或虧損根據對沖項目的性質予以確認。

FOR THE YEAR ENDED 31 DECEMBER 2022 截至二零二二年十二月三十一日止年度

#### 2. SIGNIFICANT ACCOUNTING POLICIES

(Continued)

#### (h) Property, plant and equipment

Property, plant and equipment are stated at cost less accumulated depreciation and impairment losses (see note 2(I)).

The cost of self-constructed items of property, plant and equipment includes the cost of materials, direct labour, the initial estimate, where relevant, of the costs of dismantling and removing the items and restoring the site on which they are located, and an appropriate proportion of production overheads and borrowing costs (see note 2(n)).

Gains or losses arising from the retirement or disposal of an item of property, plant and equipment are determined as the difference between the net disposal proceeds and the carrying amount of the item and are recognised in profit or loss on the date of retirement or disposal.

When the use of a property changes from owner-occupied to investment property, the property is remeasured to fair value and reclassified accordingly. Any gain arising on this remeasurement is recognised in profit or loss to the extent that it reverses a previous impairment loss on the specific property, with any remaining gain recognised in OCI and presented in the revaluation reserve. Any loss is recognised in profit or loss. However, to the extent that an amount is included in the revaluation surplus for that property, the loss is recognised in OCI and reduces the revaluation surplus within equity. On the subsequent sale or retirement of the asset, the relevant revaluation reserve will be transferred directly to retained profits.

#### 2. 主要會計政策(續)

#### (h) 物業、廠房及設備

物業、廠房及設備乃按成本減累計 折舊及減值虧損列賬(見附註 2(I))。

自建物業、廠房及設備項目的成本包括物料成本、直接人工成本、拆卸及移除有關項目並將該等項目所在地修復的初步預計成本(如有關),及適當比例的生產費用及借貸成本(見附註2(n))。

報廢或出售物業、廠房及設備項目 產生的收益或虧損指出售所得款 項淨額及該項目賬面值兩者的差 額,並於報廢或出售日期於損益確 認。

#### 綜合財務報表附註

FOR THE YEAR ENDED 31 DECEMBER 2022 截至二零二二年十二月三十一日止年度

#### 2. SIGNIFICANT ACCOUNTING POLICIES

(Continued)

#### (h) Property, plant and equipment (Continued)

Depreciation is recognized so as to write off the cost of items of property, plant and equipment, other than construction in progress, less their residual values over their estimated useful lives, using the straight-line method as follows:

Buildings Over the shorter of 30

years or the remaining

lease terms

Leasehold Over the shorter of the improvements lease terms and the

useful life of 5 years

Plant and machinery 7% – 10% Furniture, fixtures 15% – 33%

and equipment

Computers 10% – 33% Transmission system 16% – 25%

and equipment (including motor vehicles)

Where parts of an item of property, plant and equipment have different useful lives, the cost of the item is allocated on a reasonable basis between the parts and each part is depreciated separately. Both the useful life of an asset and its residual value, if any, are reviewed annually.

#### (i) Investment properties

Investment properties are land and/or buildings which are owned or held under a leasehold interest (see note 2(k)) to earn rental income and/or for capital appreciation. These include land held for a currently undetermined future use and property that is being constructed or developed for future use as investment property.

#### 2. 主要會計政策(續)

#### (h) 物業、廠房及設備(續)

物業、廠房及設備(不包括在建工程)項目乃於其估計可使用年期內按如下方式以直線法扣減其剩餘價值折舊,以撇銷其成本:

樓宇 三十年或剩餘租期

之較短者

租賃物業 租期及五年可使用

裝修 年期之較短者

廠房及機器 7% - 10% 傢俬、裝置及 15% - 33%

設備

電腦 10% - 33% 傳動系統及 16% - 25%

設備(包括 汽車)

倘物業、廠房及設備項目各個部分的可使用年期不同,則項目的成本 須在各部分之間合理分配,單獨計 提折舊。資產的可使用年期及剩餘 價值(如有)每年檢討。

#### (i) 投資物業

投資物業為租賃權益下擁有或持有的土地及/或樓宇(見附註2(k)),以賺取租金收入及/或用於資本增值目的。此等物業包括現時所持有而未釐定未來用途的土地及現正興建或發展以於未來用作投資物業的物業。

FOR THE YEAR ENDED 31 DECEMBER 2022 截至二零二二年十二月三十一日止年度

#### 2. SIGNIFICANT ACCOUNTING POLICIES

(Continued)

#### (i) Investment properties (Continued)

Investment properties are stated at fair value, unless they are still in the course of construction or development at the end of the reporting period and their fair value cannot be reliably measured at that time. Any gain or loss arising from a change in fair value or from the retirement or disposal of an investment property is recognised in profit or loss. Rental income from investment properties is accounted for as described in note 2(x)(b)(i).

#### (j) Intangible assets

Expenditure on research activities is recognised as an expense in the period in which it is incurred. Expenditure on development activities is capitalised if the product or process is technically and commercially feasible and the Group has sufficient resources and the intention to complete development. The expenditure capitalised includes the costs of materials, direct labour, and an appropriate proportion of overheads and borrowing costs, where applicable (see note 2(n)). Capitalised development costs are stated at cost less accumulated amortisation and impairment losses (see note 2(I)). Other development expenditure is recognised as an expense in the period in which it is incurred.

Other intangible assets that are acquired by the Group are stated at cost less accumulated amortisation (where the estimated useful life is finite) and impairment losses (see note 2(I)).

Expenditure on internally generated goodwill and brands is recognised as an expense in the period in which it is incurred.

#### 2. 主要會計政策(續)

#### (i) 投資物業(續)

除非該等投資物業在結算日仍在 建築或者發展中·且當時未能可靠 地計量其公平值·投資物業以公平 值列賬。投資物業公平值的變動、 或報廢或出售投資物業所產生的 任何收益或虧損均在損益中確認。 投資物業的租金收入按附註2(x)(b) (i)所述者入賬。

#### (j) 無形資產

研究活動的開支於產生期間確認為開支。倘產品或生產過程技術上及商業上可行,而本集團有足夠領原及有意完成開發,則開發活動的開支予以資本化。資本化開支包括物料成本、直接人工,以及適當之(別)的日常開支及借貸成本(如適當)(見附註2(n))。資本化開發損(附註2(n))。資本化開發損(附註2(n))列賬。其他開發開支則於產生有關開支的期間確認為開支。

本集團購入的其他無形資產按成本減累計攤銷(倘估計可使用年期為有限期)及減值虧損(見附註2(I))列賬。

有關內部產生的商譽及品牌的開支乃於其產生期間內確認為開支。

#### 綜合財務報表附註

FOR THE YEAR ENDED 31 DECEMBER 2022 截至二零二二年十二月三十一日止年度

#### 2. SIGNIFICANT ACCOUNTING POLICIES

(Continued)

#### (j) Intangible assets (Continued)

Amortisation of intangible assets with finite useful lives is charged to profit or loss on a straight-line basis over the assets' estimated useful lives. Capitalised development costs are amortised from the date they are available for use.

Both the period and method of amortisation are reviewed annually.

#### (k) Leases

At inception of a contract, the Group assesses whether the contract is, or contains, a lease. A contract is, or contains, a lease if the contract conveys the right to control the use of an identified asset for a period of time in exchange for consideration. Control is conveyed where the customer has both the right to direct the use of the identified asset and to obtain substantially all of the economic benefits from that use.

#### (i) As a lessee

At the lease commencement date, the Group recognises a right-of-use asset and a lease liability, except for leases of low-value assets. When the Group enters into a lease in respect of a low-value asset, the Group decides whether to capitalise the lease on a lease-by-lease basis. The lease payments associated with those leases which are not capitalised are recognised as an expense on a systematic basis over the lease term.

#### 2. 主要會計政策(續)

#### (j) 無形資產(續)

可使用年期有限的無形資產的攤銷於有關資產的估計可使用年期內按直線法於損益扣除。資本化開發成本自可供使用日期起進行攤銷。

攤銷的年期及方法均每年進行檢討。

#### (k) 租賃

於合約開始時,本集團評估合約是否為或包含租賃。倘合約為換取代價而授予於一段期間內可識別資產之使用控制權,則該合約屬於或包含租賃。當客戶有權指示可識別資產的用途以及從該用途中獲得絕大部分經濟利益時,即表示擁有控制權。

#### (i) 作為承租方

除低價值資產租賃外,本集團於租賃開始日期確認使用權資產及租賃負債。倘本集團就低價值資產訂立租賃,則本集團決定是否按個別報查,與在實基準將租賃資本化。與租該實本化租賃相關的租額實付款於租期按系統基準確認為開支。

FOR THE YEAR ENDED 31 DECEMBER 2022 截至二零二二年十二月三十一日止年度

#### 2. SIGNIFICANT ACCOUNTING POLICIES

(Continued)

#### (k) Leases (Continued)

#### (i) As a lessee (Continued)

Where the lease is capitalised, the lease liability is initially recognised at the present value of the lease payments payable over the lease term, discounted using the interest rate implicit in the lease or, if that rate cannot be readily determined, using a relevant incremental borrowing rate. After initial recognition, the lease liability is measured at amortised cost and interest expense is calculated using the effective interest method. Variable lease payments that do not depend on an index or rate are not included in the measurement of the lease liability and hence are charged to profit or loss in the accounting period in which they are incurred.

The right-of-use asset recognised when a lease is capitalised is initially measured at cost, which comprises the initial amount of the lease liability plus any lease payments made at or before the commencement date, and any initial direct costs incurred. Where applicable, the cost of the right-ofuse assets also includes an estimate of costs to dismantle and remove the underlying asset or to restore the underlying asset or the site on which it is located, discounted to their present value, less any lease incentives received. The right-of-use asset is subsequently stated at cost less accumulated depreciation and impairment losses (see notes 2(h) and 2(l) (ii)), except for right-of-use assets that meet the definition of investment property are carried at fair value in accordance with note 2(i).

#### 2. 主要會計政策(續)

#### (k) 租賃(續)

#### (i) 作為承租方(續)

租賃資本化時已確認的使用 權資產按成本初步計量,其 中包括租賃負債的初始金額 另加於開始日期或之前作出 的任何租賃付款,以及所產 生的任何初始直接成本。於 適用的情況下,使用權資產 的成本亦包括拆遷相關資產 及將相關資產或資產所在地 點回復原狀的成本估計,貼 現至其現值,並減去任何已 收租賃優惠。使用權資產隨 後按成本減累計折舊及減值 虧損列賬(見附註2(h)及2(l) (ii)),惟符合投資物業定義 的使用權資產根據附註2(i) 按公平值列賬。

#### 綜合財務報表附註

FOR THE YEAR ENDED 31 DECEMBER 2022 截至二零二二年十二月三十一日止年度

#### 2. SIGNIFICANT ACCOUNTING POLICIES

(Continued)

#### (k) Leases (Continued)

#### (i) As a lessee (Continued)

The initial fair value of refundable rental deposits is accounted for separately from the right-of- use assets in accordance with the accounting policy applicable to investments in debt securities carried at amortised cost (see notes 2(f)(i), 2(x)(b)(iii) and 2(l)(i)). Any difference between the initial fair value and the nominal value of the deposits is accounted for as additional lease payments made and is included in the cost of right-of-use assets.

The lease liability is remeasured when there is a change in future lease payments arising from a change in an index or rate, or there is a change in the Group's estimate of the amount expected to be payable under a residual value guarantee, or there is a change arising from the reassessment of whether the Group will be reasonably certain to exercise a purchase, extension or termination option. When the lease liability is remeasured in this way, a corresponding adjustment is made to the carrying amount of the right-of-use asset, or is recorded in profit or loss if the carrying amount of the right-of-use asset has been reduced to zero.

#### 2. 主要會計政策(續)

#### (k) 租賃(續)

#### (i) 作為承租方(續)

根據適用於按攤銷成本列賬的債務證券投資的會計政策,可退回租金按金的初始公平值與使用權資產分開列賬(見附註2(f)(i)、2(x)(b)(iii)及2(l)(i))。按金的初始公平值與面值的任何差額入賬列作額外租賃付款並計入使用權資產成本。

FOR THE YEAR ENDED 31 DECEMBER 2022 截至二零二二年十二月三十一日止年度

### 2. SIGNIFICANT ACCOUNTING POLICIES

(Continued)

#### (k) Leases (Continued)

#### (i) As a lessee (Continued)

The lease liability is also remeasured when there is a change in the scope of a lease or the consideration for a lease that is not originally provided for in the lease contract ("lease modification") that is not accounted for as a separate lease. In this case the lease liability is remeasured based on the revised lease payments and lease term using a revised discount rate at the effective date of the modification. The only exceptions are rent concessions that occurred as a direct consequence of the COVID-19 pandemic and met the conditions set out in paragraph 46B of HKFRS 16 Leases. In such cases, the Group has taken advantage of the practical expedient not to assess whether the rent concessions are lease modifications, and recognised the change in consideration as negative variable lease payments in profit or loss in the period in which the event or condition that triggers the rent concessions occurred.

In the consolidated statement of financial position, the current portion of long-term lease liabilities is determined as the present value of contractual payments that are due to be settled within twelve months after the reporting period.

## 2. 主要會計政策(續)

#### (k) 租賃(續)

#### (i) 作為承租方(續)

倘租賃範圍或租賃合約(並 非作單獨租賃入賬)中原來 並無規定的租賃代價出現變 動(「租賃修改」),租賃負債 亦予以重新計量。於此情況 下,租賃負債根據經修訂租 賃付款及租賃期,使用經修 訂貼現率在修改生效日期重 新計量。唯一例外情況為因 新型冠狀病毒疫情直接產生 且符合香港財務報告準則第 16號租賃第46B段所載條件 的租金寬減。於該等情況下, 本集團利用實際權宜方法不 評估該等租金寬減是否屬於 租賃修改, 並於導致產生該 等租金寬減的事件或情況發 生期間於損益內將代價變動 確認為負可變租賃付款。

於綜合財務狀況表中,長期 租賃負債的即期部分乃按於 報告期後十二個月內到期結 付的合約付款現值釐定。

## 綜合財務報表附註

FOR THE YEAR ENDED 31 DECEMBER 2022 截至二零二二年十二月三十一日止年度

### 2. SIGNIFICANT ACCOUNTING POLICIES

(Continued)

#### (k) Leases (Continued)

### (ii) As a lessor

When the Group acts as a lessor, it determines at lease inception whether each lease is a finance lease or an operating lease. A lease is classified as a finance lease if it transfers substantially all the risks and rewards incidental to the ownership of an underlying assets to the lessee. If this is not the case, the lease is classified as an operating lease.

When a contract contains lease and non-lease components, the Group allocates the consideration in the contract to each component on a relative stand-alone selling price basis. The rental income from operating leases is recognised in accordance with note 2(x)(b)(i).

When the Group is an intermediate lessor, the sub-leases are classified as a finance lease or as an operating lease with reference to the right-of-use asset arising from the head lease. If the head lease is a short-term lease to which the Group applies the exemption described in note 2(k)(i), then the Group classifies the sub-lease as an operating lease.

## 2. 主要會計政策(續)

#### (k) 租賃(續)

#### (ii) 作為出租方

當本集團為出租方時,其可於租賃開始時釐定各項租賃 為融資租賃或經營租賃。倘 租賃將相關資產所有權相關 的絕大部分風險與回報轉移 至承租方,則分類為融資租 賃,否則·租賃分類為經營租 賃。

倘合約包含租賃及非租賃組成部分,則本集團以相對單獨售價為基準將合約代價分攤至各組成部分。經營租賃的租金收入根據附註2(x)(b)(i)確認。

當本集團為中間出租方時, 分租可參照主租賃產生的使 用權資產分類為融資租賃和賃 經營租賃。倘主租賃為短期 租賃且本集團對主租賃應,則 附註2(k)(i)所述豁免處理,則 本集團將該分租分類為經營 租賃。

FOR THE YEAR ENDED 31 DECEMBER 2022 截至二零二二年十二月三十一日止年度

## 2. SIGNIFICANT ACCOUNTING POLICIES

(Continued)

#### (I) Credit losses and impairment of assets

(i) Credit losses from financial instruments

The Group recognises a loss allowance for expected credit losses (ECLs) on the following items:

- financial assets measured at amortised cost (including cash and cash equivalents, trade receivables and other receivables),
- debt securities measured at FVTOCI (recycling).

Other financial assets measured at fair value, including equity securities designated at FVTOCI (non-recycling) and derivative financial assets, are not subject to the ECL assessment.

#### Measurement of ECLs

ECLs are a probability-weighted estimate of credit losses. Credit losses are measured as the present value of all expected cash shortfalls (i.e. the difference between the cash flows due to the Group in accordance with the contract and the cash flows that the Group expects to receive).

The expected cash shortfalls are discounted using the following discount rates where the effect of discounting is material:

- fixed-rate financial assets, trade and other receivables: effective interest rate determined at initial recognition or an approximation thereof;
- variable-rate financial assets: current effective interest rate.

## 2. 主要會計政策(續)

#### (I) 信貸虧損及資產減值

(i) 金融工具的信貸虧損

本集團就下列各項的預期信貸虧損(「預期信貸虧損」)確認虧損撥備:

- 一 按攤銷成本計量的金融資產(包括現金及現金等價物、應收賬款及其他應收款項),
- 按公平值計入其他全面收入計量的債務證券(可劃轉)。

其他按公平值計量的金融資產,包括指定按公平值計入 其他全面收入的股本證券(不可劃轉)及衍生金融資產,毋 須進行預期信貸虧損評估。

#### 預期信貸虧損計量

預期信貸虧損為信貸虧損的 概率加權估計。信貸虧損按 所有預期現金差額(即根據 合約應付本集團現金流量與 本集團預期收取現金流量之 間的差額)的現值計量。

倘貼現影響重大,則預期現 金差額按下列貼現率貼現:

- 一 固定利率金融資產、應 收賬款及其他應收款 項:於初步確認時確定 的實際利率或其近似 利率;
- 一 浮動利率金融資產:當 前的實際利率。

## 綜合財務報表附註

FOR THE YEAR ENDED 31 DECEMBER 2022 截至二零二二年十二月三十一日止年度

## 2. SIGNIFICANT ACCOUNTING POLICIES

(Continued)

## (I) Credit losses and impairment of assets (Continued)

(i) Credit losses from financial instruments (Continued)

*Measurement of ECLs* (Continued)

The maximum period considered when estimating ECLs is the maximum contractual period over which the Group is exposed to credit risk.

In measuring ECLs, the Group takes into account reasonable and supportable information that is available without undue cost or effort. This includes information about past events, current conditions and forecasts of future economic conditions.

ECLs are measured on either of the following bases:

- 12-month ECLs: these are losses that are expected to result from possible default events within the 12 months after the reporting date; and
- lifetime ECLs: these are losses that are expected to result from all possible default events over the expected lives of the items to which the ECL model applies.

Loss allowances for trade receivables are always measured at an amount equal to lifetime ECLs. ECLs on these financial assets are estimated using a provision matrix based on the Group's historical credit loss experience, adjusted for factors that are specific to the debtors and an assessment of both the current and forecast general economic conditions at the reporting date.

## 2. 主要會計政策(續)

#### (I) 信貸虧損及資產減值(續)

(i) 金融工具的信貸虧損(續)

預期信貸虧損計量(續)

估計預期信貸虧損時,所考 慮的最長期間為本集團面臨 信貸風險的最長合約期間。

在計量預期信貸虧損時,本 集團考慮合理及有理據而毋 須付出不必要的成本或努力 獲得的資料。該等資料包括 有關過往事件、現時狀況及 未來經濟狀況預測的資料。

預期信貸虧損將採用以下基 準計量:

- 一 十二個月預期信貸虧 損:預期因報告日期後 12個月內所發生的潛 在違約事件而導致的 虧損:及
- 一 全期預期信貸虧損:為 預期信貸虧損模式適 用的項目的預計年期 內預期因所有可能違 約事件產生的虧損。

應收賬款的虧損撥備一般乃按等同於全期預期信貸虧損的金額計量。於報告日期,該等金融資產的預期信貸虧損乃根據本集團的歷史信貸虧虧損經驗使用撥備矩陣進行再撥備矩轉進行,根據債務人的特定因濟狀況的評估進行調整。

FOR THE YEAR ENDED 31 DECEMBER 2022 截至二零二二年十二月三十一日止年度

## 2. SIGNIFICANT ACCOUNTING POLICIES

(Continued)

## (I) Credit losses and impairment of assets (Continued)

(i) Credit losses from financial instruments (Continued)

*Measurement of ECLs* (Continued)

For all other financial instruments (including loan commitments issued), the Group recognises a loss allowance equal to 12-month ECLs unless there has been a significant increase in credit risk of the financial instrument since initial recognition, in which case the loss allowance is measured at an amount equal to lifetime ECLs.

Significant increases in credit risk

In assessing whether the credit risk of a financial instrument has increased significantly since initial recognition, the Group compares the risk of default occurring on the financial instrument assessed at the reporting date with that assessed at the date of initial recognition. In making this reassessment, the Group considers that a default event occurs when (i) the borrower is unlikely to pay its credit obligations to the Group in full, without recourse by the Group to actions such as realising security (if any is held); or (ii) the financial asset is 90 days past due. The Group considers both quantitative and qualitative information that is reasonable and supportable, including historical experience and forward-looking information that is available without undue cost or effort.

## 2. 主要會計政策(續)

#### (I) 信貸虧損及資產減值(續)

(i) 金融工具的信貸虧損(續)

預期信貸虧損計量(續)

就所有其他金融工具(包括已發行貸款承擔)而言,本籍)而言,本籍的而言,本籍的而言,本籍的后貸虧損的虧損撥備,除非自初步確認以來金融於其自一級顯著上升,於具於音損撥備乃按相類於全期預期信貸虧損的金額計量。

信貸風險大幅增加

於評估金融工具的信貸風險 是否自初步確認以來大幅增 加時,本集團比較於報告日 期及於初步確認當日所評估 金融工具發生違約的風險。 作出重新評估時,本集團認 為,倘(i)借款人不大可能在 本集團無追索權採取變現抵 押(如持有)等行動的情況下 向本集團悉數支付其信貸債 務;或(ii)金融資產已逾期90 天,則構成違約事件。本集團 會同時考慮合理及可靠之定 量及定性資料,包括無須付 出過多成本或努力後即可獲 得之歷史經驗及前瞻性資料。

## 綜合財務報表附註

FOR THE YEAR ENDED 31 DECEMBER 2022 截至二零二二年十二月三十一日止年度

## 2. SIGNIFICANT ACCOUNTING POLICIES

(Continued)

## (I) Credit losses and impairment of assets (Continued)

(i) Credit losses from financial instruments (Continued)

Significant increases in credit risk (Continued)

In particular, the following information is taken into account when assessing whether credit risk has increased significantly since initial recognition:

- failure to make payments of principal or interest on their contractually due dates:
- an actual or expected significant deterioration in a financial instrument's external or internal credit rating (if available);
- an actual or expected significant deterioration in the operating results of the debtor; and
- existing or forecast changes in the technological, market, economic or legal environment that have a significant adverse effect on the debtor's ability to meet its obligation to the Group.

Depending on the nature of the financial instruments, the assessment of a significant increase in credit risk is performed on either an individual basis or a collective basis. When the assessment is performed on a collective basis, the financial instruments are grouped based on shared credit risk characteristics, such as past due status and credit risk ratings.

## 2. 主要會計政策(續)

#### (1) 信貸虧損及資產減值(續)

(i) 金融工具的信貸虧損(續)

信貸風險大幅增加(續)

尤其是,評估信貸風險自初 步確認時有否大幅增加時會 考慮下列資料:

- 一 債務人未能按合約到 期日支付本金和利息 的情況;
- 一 金融工具外界或內部 信貸評級的實際或預 期重大惡化(如有);
- 一 債務人經營業績的實際或預期重大惡化;及
- 一 科技、市場、經濟或法 律環境的目前或預期 變動對債務人履行其 對本集團責任的能力 有重大不利影響。

視乎金融工具的性質,信貸 風險大幅上升的評估乃按個 別基準或共同基準進行,金當 評估按共同基準進行,金融 工具根據共同信貸風險特性 分組,例如逾期狀態及信貸 風險評級。

FOR THE YEAR ENDED 31 DECEMBER 2022 截至二零二二年十二月三十一日止年度

## 2. SIGNIFICANT ACCOUNTING POLICIES

(Continued)

## (I) Credit losses and impairment of assets (Continued)

(i) Credit losses from financial instruments (Continued)

Significant increases in credit risk (Continued)

ECLs are remeasured at each reporting date to reflect changes in the financial instrument's credit risk since initial recognition. Any change in the ECL amount is recognised as an impairment gain or loss in profit or loss. The Group recognises an impairment gain or loss for all financial instruments with a corresponding adjustment to their carrying amount through a loss allowance account, except for investments in debt securities that are measured at FVTOCI (recycling). for which the loss allowance is recognised in other comprehensive income and accumulated in the fair value reserve (recycling).

Basis of calculation of interest income

Interest income recognised in accordance with note 2(x)(b)(iii) is calculated based on the gross carrying amount of the financial asset unless the financial asset is creditimpaired, in which case interest income is calculated based on the amortised cost (i.e. the gross carrying amount less loss allowance) of the financial asset.

At each reporting date, the Group assesses whether a financial asset is creditimpaired. A financial asset is creditimpaired when one or more events that have a detrimental impact on the estimated future cash flows of the financial asset have occurred.

## 2. 主要會計政策(續)

#### (I) 信貸虧損及資產減值(續)

(i) 金融工具的信貸虧損(續)

信貸風險大幅增加(續)

利息收入之計算基準

根據附註2(x)(b)(iii) 確認的 利息收入按金融資產的總賬 面值計算,除非金融資產錄 得信貸減值則除外,而在該 情況下,利息收入乃按金融 資產的攤銷成本(即總賬面 值減虧損撥備)計算。

於各報告日期,本集團評估金融資產是否出現信貸減值。當發生一項或多項事件而對金融資產的估計未來現金流量產生不利影響時,該金融資產即為出現信貸減值。

## 綜合財務報表附註

FOR THE YEAR ENDED 31 DECEMBER 2022 截至二零二二年十二月三十一日止年度

### 2. SIGNIFICANT ACCOUNTING POLICIES

(Continued)

## (I) Credit losses and impairment of assets (Continued)

(i) Credit losses from financial instruments (Continued)

Evidence that a financial asset is creditimpaired includes the following observable events:

- significant financial difficulties of the debtor;
- a breach of contract, such as a default or past due event;
- it becoming probable that the borrower will enter into bankruptcy or other financial reorganisation;
- significant changes in the technological, market, economic or legal environment that have an adverse effect on the debtor; or
- the disappearance of an active market for a security because of financial difficulties of the issuer.

Write-off policy

The gross carrying amount of a financial asset is written off (either partially or in full) to the extent that there is no realistic prospect of recovery.

Subsequent recoveries of an asset that was previously written off are recognised as a reversal of impairment in profit or loss in the period in which the recovery occurs.

## 2. 主要會計政策(續)

#### (1) 信貸虧損及資產減值(續)

(i) 金融工具的信貸虧損(續)

金融資產出現信貸減值的證 據包括以下可觀察事件:

- 一 債務人陷入重大財務 困難;
- 一 違反合約,例如違約或 逾期事件;
- 一 借款人甚有可能破產 或進行其他財務重組;
- 科技、市場、經濟或法律環境有重大改變而對債務人有不利影響;或
- 一 由於發行人陷入財務困難致使證券的活躍市場消失。

#### 撇銷政策

倘無實際可收回機會,則會 (部分或悉數)撇銷金融資產 的總賬面值。

其後收回先前撇銷的資產於 進行收回期間在損益確認為 減值撥回。

FOR THE YEAR ENDED 31 DECEMBER 2022 截至二零二二年十二月三十一日止年度

## 2. SIGNIFICANT ACCOUNTING POLICIES

(Continued)

## (I) Credit losses and impairment of assets (Continued)

(ii) Impairment of other non-current assets

Internal and external sources of information are reviewed at the end of each reporting period to identify indications that the following assets may be impaired or an impairment loss previously recognised no longer exists or may have decreased:

- property, plant and equipment;
- right-of-use assets;
- intangible assets, and;
- investments in subsidiaries, associates and joint ventures in the Company's statement of financial position.

If any such indication exists, the asset's recoverable amount is estimated.

## 2. 主要會計政策(續)

#### (1) 信貸虧損及資產減值(續)

(ii) 其他非流動資產減值

於各報告期末均會審閱內部 及外部資料來源,以識別下 列資產是否出現減值跡象, 或先前確認的減值虧損是否 不再存在或可能已經減少:

- 一 物業、廠房及設備;
- 一 使用權資產;
- 一 無形資產,及;
- 本公司財務狀況表中 之於附屬公司、聯營公 司及合營公司的投資。

如出現任何有關跡象,則會估計資產的可收回金額。

## 綜合財務報表附註

FOR THE YEAR ENDED 31 DECEMBER 2022 截至二零二二年十二月三十一日止年度

## 2. SIGNIFICANT ACCOUNTING POLICIES

(Continued)

## (I) Credit losses and impairment of assets (Continued)

- (ii) Impairment of other non-current assets (Continued)
  - Calculation of recoverable amount

The recoverable amount of an asset is the greater of its fair value less costs of disposal and value in use. In assessing value in use, the estimated future cash flows are discounted to their present value using a pre-tax discount rate that reflects current market assessments of the time value of money and the risks specific to the asset. Where an asset does not generate cash inflows largely independent of those from other assets, the recoverable amount is determined for the smallest group of assets that generates cash inflows independently (i.e. a cash-generating unit). A portion of the carrying amount of a corporate asset (for example, head office building) is allocated to an individual cashgenerating unit if the allocation can be done on a reasonable and consistent basis, or to the smallest group of cash-generating units if otherwise.

## 2. 主要會計政策(續)

#### (I) 信貸虧損及資產減值(續)

- (ii) 其他非流動資產減值(續)
  - 一 計算可收回金額

資產的可收回金額乃 其公平值減銷售成本 與使用價值兩者的較 高者。於評估使用價值 時,估計未來現金流量 乃以税前貼現率貼現 至現值。有關貼現率反 映市場現時所評估之 貨幣時間價值及資產 特定風險。倘資產並無 產生大致獨立於其他 資產的現金流入,則以 能獨立產生現金流入 的最小資產組別(即現 金產生單位)釐定可收 回金額。倘公司資產 (例如總部辦公樓)可 基於合理一致的分配 基準予以分配,則其部 分賬面值會分配至個 別現金產生單位,否則 分配至最小現金產生 單位組別。

FOR THE YEAR ENDED 31 DECEMBER 2022 截至二零二二年十二月三十一日止年度

## 2. SIGNIFICANT ACCOUNTING POLICIES

(Continued)

## (I) Credit losses and impairment of assets (Continued)

- (ii) Impairment of other non-current assets (Continued)
  - Recognition of impairment losses

An impairment loss is recognised in profit or loss if the carrying amount of an asset, or the cash-generating unit to which it belongs, exceeds its recoverable amount.

Reversals of impairment losses

An impairment loss is reversed if there has been a favourable change in the estimates used to determine the recoverable amount.

A reversal of an impairment loss is limited to the asset's carrying amount that would have been determined had no impairment loss been recognised in prior years. Reversals of impairment losses are credited to profit or loss in the year in which the reversals are recognised.

## 2. 主要會計政策(續)

#### (I) 信貸虧損及資產減值(續)

- (ii) 其他非流動資產減值(續)
  - 一 確認減值虧損

當資產或所屬現金產生單位的賬面值高於其可收回數額,則於損益中確認減值虧損。

一 撥回減值虧損

倘用於釐定可收回金額的估計出現有利變動,則會撥回減值虧損。

所撥回的減值虧損僅 限於在過往年度並未 確認減值虧損情況 原應釐定的資產賬面 值。所撥回的減值虧損 在確認撥回的年度計 入損益。

## 綜合財務報表附註

FOR THE YEAR ENDED 31 DECEMBER 2022 截至二零二二年十二月三十一日止年度

### 2. SIGNIFICANT ACCOUNTING POLICIES

(Continued)

#### (m) Foreign currencies

Foreign currency transactions during the year are translated at the foreign exchange rates ruling at the transaction dates. Monetary assets and liabilities denominated in foreign currencies are translated at the foreign exchange rates ruling at the end of the reporting period. Exchange gains and losses are recognised in profit or loss.

Non-monetary assets and liabilities that are measured in terms of historical cost in a foreign currency are translated using the foreign exchange rates ruling at the transaction dates. The transaction date is the date on which the Company initially recognises such non-monetary assets or liabilities. Non-monetary assets and liabilities denominated in foreign currencies that are stated at fair value are translated using the foreign exchange rates ruling at the dates the fair value was measured.

The results of foreign operations are translated into Renminbi at the exchange rates approximating the foreign exchange rates ruling at the dates of the transactions. Consolidated statement of financial position items are translated into Renminbi at the closing foreign exchange rates at the end of the reporting period. The resulting exchange differences are recognised in other comprehensive income and accumulated separately in equity in the exchange reserve.

On disposal of a foreign operation, the cumulative amount of the exchange differences relating to that foreign operation is reclassified from equity to profit or loss when the profit or loss on disposal is recognised.

## 2. 主要會計政策(續)

#### (m) 外幣

年內的外幣交易已按交易日的匯 率換算。以外幣列值的貨幣資產及 負債乃按報告期末的外幣匯率換 算。匯兑收益及虧損於損益確認。

根據歷史成本計量並以外幣為單位的非貨幣資產及負債,乃採用於交易日的外幣匯率進行換算。交易日的外幣匯率進行換算。貨為本公司初步確認有關非貨幣資產或負債的日期。按公平值列賬並以外幣計值的非貨幣資產及負債,乃採用於計量公平值的日期的外幣匯率進行換算。

國外業務業績按交易日外幣匯率的近似匯率換算為人民幣。綜合財務狀況表項目按於報告期末的收市匯率換算為人民幣。所產生的匯兑差額於其他全面收益內確認,並於權益的匯兑儲備內單獨累計。

當出售國外業務時,與該國外業務 有關的匯兑差額的累計金額於確 出售溢利或虧損時將由權益重新 分類至損益。

FOR THE YEAR ENDED 31 DECEMBER 2022 截至二零二二年十二月三十一日止年度

## 2. SIGNIFICANT ACCOUNTING POLICIES

(Continued)

#### (n) Borrowing costs

Borrowing costs that are directly attributable to the acquisition, construction or production of an asset which necessarily takes a substantial period of time to get ready for its intended use or sale are capitalised as part of the cost of that asset. Other borrowing costs are expensed in the period in which they are incurred.

The capitalisation of borrowing costs as part of the cost of a qualifying asset commences when expenditure for the asset is being incurred, borrowing costs are being incurred and activities that are necessary to prepare the asset for its intended use or sale are in progress. Capitalisation of borrowing costs is suspended or ceases when substantially all the activities necessary to prepare the qualifying asset for its intended use or sale are interrupted or complete.

#### (o) Employee benefits

(i) Short term employee benefits and contributions to defined contribution retirement plans

Salaries, annual bonuses, paid annual leave, contributions to defined contribution retirement plans and the cost of non-monetary benefits are accrued in the year in which the associated services are rendered by employees. Where payment or settlement is deferred and the effect would be material, these amounts are stated at their present values.

## 2. 主要會計政策(續)

#### (n) 借貸成本

購買、興建或製造資產(須經一段 長時間方可作擬定用途或銷售)之 直接應佔借貸成本作為該資產成 本之一部分予以資本化。其他借貸 成本於產生期間列支。

當產生資產開支、產生借貸成本及 正在進行使資產達到其擬定用途 或銷售所需的活動時,借貸成本資 本化為合資格資產成本的一部分 開始。當使合資格資產達到其擬定 用途或銷售所需的絕大部分活動 中斷或完成時,借貸成本資本化予 以暫停或停止。

#### (o) 僱員福利

(i) 短期僱員福利及界定供款退 休計劃供款

> 薪金、年度花紅、帶薪年假、 界定供款退休計劃供款及非 貨幣福利成本於僱員提供相 關服務的年度內累計。倘付 款或結算延遲且影響重大, 該等金額以其現值列示。

## 綜合財務報表附註

FOR THE YEAR ENDED 31 DECEMBER 2022 截至二零二二年十二月三十一日止年度

### 2. SIGNIFICANT ACCOUNTING POLICIES

(Continued)

#### (o) Employee benefits (Continued)

#### (ii) Share-based payments

The fair value of share options granted to employees is recognised as an employee cost with a corresponding increase in a capital reserve within equity. The fair value is measured at grant date using the binomial lattice model, taking into account the terms and conditions upon which the options were granted. Where the employees have to meet vesting conditions before becoming unconditionally entitled to the options, the total estimated fair value of the options is spread over the vesting period, taking into account the probability that the options will vest.

During the vesting period, the number of share options that is expected to vest is reviewed. Any resulting adjustment to the cumulative fair value recognised in prior years is charged/credited to the profit or loss for the year of the review, unless the original employee expenses qualify for recognition as an asset, with a corresponding adjustment to the capital reserve. On vesting date, the amount recognised as an expense is adjusted to reflect the actual number of options that vest (with a corresponding adjustment to the capital reserve) except where forfeiture is only due to not achieving vesting conditions that relate to the market price of the Company's shares. The equity amount is recognised in the capital reserve until either the option is exercised (when it is included in the amount recognised in share capital for the shares issued) or the option expires (when it is released directly to retained profits).

## 2. 主要會計政策(續)

#### (o) 僱員福利(續)

#### (ii) 以股份為基礎之付款

於歸屬期內,會檢討預期將 歸屬的購股權數目。對過往 年度確認的累計公平值的任 何由此產生的調整於回顧年 度內自損益扣除/計入損益, 除非原始僱員開支合資格確 認為資產,並相應調整資本 儲備。於歸屬日期,確認為開 支的金額進行調整以反映所 歸屬購股權的實際數目(並 相應調整資本儲備),除非沒 收僅由於未達到與公司股份 市價相關的歸屬條件。權益 金額於資本儲備確認,直至 購股權獲行使(當其計入已 發行股份在股本中確認的金 額時)或購股權屆滿(當其直 接轉撥至保留溢利時)。

FOR THE YEAR ENDED 31 DECEMBER 2022 截至二零二二年十二月三十一日止年度

### 2. SIGNIFICANT ACCOUNTING POLICIES

(Continued)

#### (o) Employee benefits (Continued)

#### (iii) Termination benefits

Termination benefits are recognised at the earlier of when the Group can no longer withdraw the offer of those benefits and when it recognises restructuring costs involving the payment of termination benefits.

#### (p) Taxation

Income tax for the year comprises current tax and movements in deferred tax assets and liabilities. Current tax and movements in deferred tax assets and liabilities are recognised in profit or loss except to the extent that they relate to items recognised in other comprehensive income or directly in equity, in which case the relevant amounts of tax are recognised in other comprehensive income or directly in equity, respectively.

Current tax is the expected tax payable on the taxable income for the year, using tax rates enacted or substantively enacted at the end of the reporting period, and any adjustment to tax payable in respect of previous years.

Deferred tax assets and liabilities arise from deductible and taxable temporary differences respectively, being the differences between the carrying amounts of assets and liabilities for financial reporting purposes and their tax bases. Deferred tax assets also arise from unused tax losses and unused tax credits.

## 2. 主要會計政策(續)

#### (o) 僱員福利(續)

#### (iii) 離職補償

離職補償乃於本集團實體不 再能夠撤回所提供之離職補 償時及當其確認涉及離職補 償付款的重組費用時兩者之 較早者確認。

### (p) 税項

年內所得稅包括即期稅項以及遞延稅項資產及負債的變動。即期稅項以及遞延稅項資產及負債的變動於損益確認,惟倘彼等與於其也全面收入或直接於權益確認之項目有關則除外,在此情況下,相關稅項金額分別於其他全面收入或直接於權益確認。

即期税項為年內應課税收入的預期應繳税項,採用報告期末已頒佈或實質上已頒佈的税率,以及就過往年度的應繳税項進行任何調整。

遞延税項資產及負債分別來自可 扣減及應課税暫時差額,即就財務 申報而言的資產及負債的賬面值 與其税基之間的差額。遞延税項資 產亦來自未動用税務虧損及未動 用税收抵免。

## 綜合財務報表附註

FOR THE YEAR ENDED 31 DECEMBER 2022 截至二零二二年十二月三十一日止年度

### 2. SIGNIFICANT ACCOUNTING POLICIES

(Continued)

#### (p) Taxation (Continued)

Apart from certain limited exceptions, all deferred tax liabilities, and all deferred tax assets to the extent that it is probable that future taxable profits will be available against which the asset can be utilised, are recognised. Future taxable profits that may support the recognition of deferred tax assets arising from deductible temporary differences include those that will arise from the reversal of existing taxable temporary differences, provided those differences relate to the same taxation authority and the same taxable entity, and are expected to reverse either in the same period as the expected reversal of the deductible temporary difference or in periods into which a tax loss arising from the deferred tax asset can be carried back or forward. The same criteria are adopted when determining whether existing taxable temporary differences support the recognition of deferred tax assets arising from unused tax losses and credits, that is, those differences are taken into account if they relate to the same taxation authority and the same taxable entity, and are expected to reverse in a period, or periods, in which the tax loss or credit can be utilised.

The limited exceptions to recognition of deferred tax assets and liabilities are those temporary differences arising from goodwill not deductible for tax purposes, the initial recognition of assets or liabilities that affect neither accounting nor taxable profit (provided they are not part of a business combination), and temporary differences relating to investments in subsidiaries to the extent that, in the case of taxable differences, the Group controls the timing of the reversal and it is probable that the differences will not reverse in the foreseeable future, or in the case of deductible differences, unless it is probable that they will reverse in the future.

## 2. 主要會計政策(續)

#### (p) 税項(續)

除若干有限例外情況外,所有遞延 税項負債及所有遞延税項資產於 有可能未來應課税溢利將用於抵 銷可動用資產時確認。可支持確認 由可扣税暫時性差額所產生遞延 税項資產的未來應課税溢利,包括 因撥回現有應課税暫時性差額將 產生的數額,惟該等差額必須與同 一税務機關及同一應課税實體有 關,並在預期可扣税暫時性差額預 計撥回的同一期間或遞延税項資 產所產生税項虧損可向後期或向 前期結轉的期間內撥回。在決定目 前存在的應課税暫時性差額是否 足以支持確認由未可抵扣虧損和 未利用税款抵減所產生的遞延所 得税資產時,亦會採用同一準則, 即差額是否與同一稅務機關及同 一應課税實體有關,並是否預期在 能使用可抵扣虧損和未利用税項 抵減撥回的同一期間內撥回。

FOR THE YEAR ENDED 31 DECEMBER 2022 截至二零二二年十二月三十一日止年度

### 2. SIGNIFICANT ACCOUNTING POLICIES

(Continued)

#### (p) Taxation (Continued)

Where investment properties are carried at their fair value in accordance with the accounting policy set out in note 2(i), the amount of deferred tax recognised is measured using the tax rates that would apply on sale of those assets at their carrying value at the reporting date unless the property is depreciable and is held within a business model whose objective is to consume substantially all of the economic benefits embodied in the property over time, rather than through sale. In all other cases, the amount of deferred tax recognised is measured based on the expected manner of realisation or settlement of the carrying amount of the assets and liabilities, using tax rates enacted or substantively enacted at the end of the reporting period. Deferred tax assets and liabilities are not discounted.

The carrying amount of a deferred tax asset is reviewed at the end of each reporting period and is reduced to the extent that it is no longer probable that sufficient taxable profits will be available to allow the related tax benefit to be utilised. Any such reduction is reversed to the extent that it becomes probable that sufficient taxable profits will be available.

Additional income taxes that arise from the distribution of dividends are recognised when the liability to pay the related dividends is recognised.

## 2. 主要會計政策(續)

### (p) 税項(續)

遞延税項資產之賬面值乃於各報告期末檢討,並予以相應扣減,直至不再可能有足夠應課税溢利用以抵扣動用相關税項利益為止。倘其將可能獲得足夠的應課税溢利,則任何有關扣減額予以撥回。

分派股息產生的額外所得税,於確認派付有關股息的負債時確認入 賬。

## 綜合財務報表附註

FOR THE YEAR ENDED 31 DECEMBER 2022 截至二零二二年十二月三十一日止年度

### 2. SIGNIFICANT ACCOUNTING POLICIES

(Continued)

#### (p) Taxation (Continued)

Current tax balances and deferred tax balances, and movements therein, are presented separately from each other and are not offset. Current tax assets are offset against current tax liabilities, and deferred tax assets against deferred tax liabilities, if the Company or the Group has the legally enforceable right to set off current tax assets against current tax liabilities and the following additional conditions are met:

- in the case of current tax assets and liabilities, the Company or the Group intends either to settle on a net basis, or to realise the asset and settle the liability simultaneously; or
- in the case of deferred tax assets and liabilities, if they relate to income taxes levied by the same taxation authority on either:
- the same taxable entity; or
- different taxable entities, which, in each future period in which significant amounts of deferred tax liabilities or assets are expected to be settled or recovered, intend to realise the current tax assets and settle the current tax liabilities on a net basis or realise and settle simultaneously.

## 2. 主要會計政策(續)

#### (p) 税項(續)

即期税項結餘及遞延税項結餘以及其變動分開呈列,並不予抵銷。即期税項資產與即期税項負負負別。 及實資資資產與遞延稅項項負負人。 及會在本公司或本集團有合法銷別。 執行權利以即期稅項資產抵銷即期稅項負債,並在符合下列附帶條件的情況下,方可互相抵銷:

- 一 就即期税項資產及負債而言, 本公司或本集團擬按淨額基 準結算或同時變現資產及清 償負債;或
- 就遞延稅項資產及負債而言, 倘與相同稅務機構就以下其 中一項徵收的所得稅有關:
- 一 相同應課税實體;或
- 一 不同的應課稅實體,而該等 實體計劃在日後每個預計有 大額遞延稅項負債需要清償 或大額遞延稅項資產可以 回的期間內,按淨額基準變 現本期稅項資產和清償該 稅項負債,或同時變現該資 產及清償該負債。

FOR THE YEAR ENDED 31 DECEMBER 2022 截至二零二二年十二月三十一日止年度

### 2. SIGNIFICANT ACCOUNTING POLICIES

(Continued)

#### (q) Inventories

Inventories are assets which are held for sale in the ordinary course of business, in the process of production for such sale or in the form of materials or supplies to be consumed in the production process or in the rendering of services.

Inventories are stated at the lower of cost and net realizable value. Cost is calculated using the weighted-average method and comprises all costs of purchase, costs of conversion and other costs incurred in bringing the inventories to their present location and condition. Net realizable value represents the estimated selling price for inventories less all estimated costs of completion and costs necessary to make the sale.

When inventories are sold, the carrying amount of those inventories is recognised as an expense in the period in which the related revenue is recognised. The amount of any write-down of inventories to net realisable value and all losses of inventories are recognised as an expense in the period the write-down or loss occurs. The amount of any reversal of any write-down of inventories is recognised as a reduction in the amount of inventories recognised as an expense in the period in which the reversal occurs.

#### (r) Contract liabilities

A contract liability is recognised when the customer pays non-refundable consideration before the Group recognises the related revenue (see note 2(x)(a)). A contract liability would also be recognised if the Group has an unconditional right to receive non-refundable consideration before the Group recognises the related revenue. In such cases, a corresponding receivable would also be recognised (see note 2(s)).

## 2. 主要會計政策(續)

#### (q) 存貨

存貨指日常業務過程中持作出售、 處在為有關出售的生產過程中,或 以生產過程或提供服務中耗用的 材料或用品形式持有的資產。

存貨按成本與可變現淨值兩者之 較低者入賬。成本採用加權平均法 計算,並包括所有採購成本、加工 成本及將存貨達至其目前地點及 變成現狀產生的其他成本。可變現 淨值為存貨估計售價減所有估計 完工成本及進行銷售所需之成本。

如售出存貨,則該等存貨的賬面值 在相關收入確認的期內確認為費 用。任何將存貨撇減至可變現淨值 的金額及存貨的所有虧損,於撇減 或出現虧損的期間確認為開支。 何存貨撇減之任何撥回於撥回 生期間內作為一項開支確認之存 貨之金額內作為一項扣減予以確 認。

#### (r) 合約負債

當客戶於本集團確認相關收益前支付不可退還代價·則會確認合約負債(見附註2(x)(a))。在本集團具有無條件權利可於本集團確認相關收益前收取不可退還代價時,亦將確認合約負債。於該等情況下,亦會確認相應應收款項(見附註2(s))。

## 綜合財務報表附註

FOR THE YEAR ENDED 31 DECEMBER 2022 截至二零二二年十二月三十一日止年度

### 2. SIGNIFICANT ACCOUNTING POLICIES

(Continued)

#### (s) Trade and other receivables

A receivable is recognised when the Group has an unconditional right to receive consideration. A right to receive consideration is unconditional if only the passage of time is required before payment of that consideration is due.

Trade receivables that do not contain a significant financing component are initially measured at their transaction price. Trade receivables that contain a significant financing component and other receivables are initially measured at fair value plus transaction costs. All receivables are subsequently stated at amortised cost, using the effective interest method and including an allowance for credit losses (see note 2(I)(i)).

#### (t) Cash and cash equivalents

Cash and cash equivalents comprise cash at bank and on hand, demand deposits with banks and other financial institutions, and shortterm, highly liquid investments that are readily convertible into known amounts of cash and which are subject to an insignificant risk of changes in value, having been within three months of maturity at acquisition. Bank overdrafts that are repayable on demand and form an integral part of the Group's cash management are also included as a component of cash and cash equivalents for the purpose of the consolidated cash flow statement. Cash and cash equivalents are assessed for expected credit losses (ECL) in accordance with the policy set out in note 2(I) (i).

## 2. 主要會計政策(續)

#### (s) 應收賬款及其他應收款項

在本集團具有無條件權利收取代 價時確認應收款項。在該代價到期 支付前,收取代價的權利僅需經過 一段時間方為無條件。

不包含重大融資組成部分的應收 賬款初步按其交易價格計量。包含 重大融資組成部分的應收賬款及 其他應收款項初步按公平值加交 易成本計量。所有應收款項隨後使 用實際利率法按攤銷成本列賬,並 計入信貸虧損撥備(見附註2(I) (i))。

#### (t) 現金及現金等值項目

FOR THE YEAR ENDED 31 DECEMBER 2022 截至二零二二年十二月三十一日止年度

### 2. SIGNIFICANT ACCOUNTING POLICIES

(Continued)

#### (u) Trade and other payables

Trade and other payables are initially recognised at fair value. Subsequent to initial recognition, trade and other payables are stated at amortised cost unless the effect of discounting would be immaterial, in which case they are stated at invoice amounts.

#### (v) Interest-bearing borrowings

Interest-bearing borrowings are measured initially at fair value less transaction costs. Subsequent to initial recognition, interest-bearing borrowings are stated at amortised cost using the effective interest method. Interest expense is recognised in accordance with the Group's accounting policy for borrowing costs (see note 2(n)).

#### (w) Provisions

Provisions are recognised when the Group has a legal or constructive obligation arising as a result of a past event, it is probable that an outflow of economic benefits will be required to settle the obligation and a reliable estimate can be made. Where the time value of money is material, provisions are stated at the present value of the expenditure expected to settle the obligation.

Where it is not probable that an outflow of economic benefits will be required, or the amount cannot be estimated reliably, the obligation is disclosed as a contingent liability, unless the probability of outflow of economic benefits is remote. Possible obligations, whose existence will only be confirmed by the occurrence or non-occurrence of one or more future events are also disclosed as contingent liabilities unless the probability of outflow of economic benefits is remote.

## 2. 主要會計政策(續)

#### (u) 應付賬款及其他應付款項

應付賬款及其他應付款項初步按公平值確認。於初步確認後,應付賬款及其他應付款項按攤銷成本列賬,除非貼現的影響並不重大,在該情況下則按發票金額列賬。

#### (v) 計息借貸

計息借貸初始按公平值減交易成本計量。於初步確認後,計息借貸採用實際利率法按攤銷成本列賬。利息開支根據本集團有關借貸成本的會計政策確認(見附註2(n))。

#### (w) 撥備

本集團承擔由於過往事件產生的 法律或推定責任,因而可能會導致 須流出經濟利益以清償責任,並可 以作出可靠估計時確認撥備。如貨 幣的時間價值重大,則按照預計履 行義務所需支出的現值計提撥備。

在未能肯定是否會導致經濟利益 流出,或有關款額未能可靠地估量 之情況下,有關責任則作為或有負 債予以披露,除非導致經濟利益流 出之可能性極低,則作別論。除非 經濟利益流出的可能性很小,否則 僅通過發生或不發生一項或多 未來事件確認其存在的可能義務 亦披露為或有負債。

## 綜合財務報表附註

FOR THE YEAR ENDED 31 DECEMBER 2022 截至二零二二年十二月三十一日止年度

### 2. SIGNIFICANT ACCOUNTING POLICIES

(Continued)

#### (w) Provisions (Continued)

Where some or all of the expenditure required to settle a provision is expected to be reimbursed by another party, a separate asset is recognised for any expected reimbursement that would be virtually certain. The amount recognised for the reimbursement is limited to the carrying amount of the provision.

#### (x) Revenue and other income

Income is classified by the Group as revenue when it arises from the sale of goods, the provision of services or the use by others of the Group's assets under leases in the ordinary course of the Group's business.

In determining whether the Group acts as a principal or as an agent, it considers whether it obtains control of the products before they are transferred to the customers. Control refers to the Group's ability to direct the use of and obtain substantially all of the remaining benefits from the products.

Further details of the Group's revenue and other income recognition policies are as follows:

#### (a) Revenue from contracts with customers

Revenue is recognised when control over a product or service is transferred to the customer at the amount of promised consideration to which the Group is expected to be entitled, excluding those amounts collected on behalf of third parties such as value added tax or other sales taxes.

## 2. 主要會計政策(續)

#### (w) 撥備(續)

倘結算撥備所需的部分或全部支 出預期將由另一方償還·則就幾乎 確定的任何預期償還確認一項單 獨的資產。就補償確認的金額以撥 備的賬面值為限。

#### (x) 收入及其他收入

本集團在日常業務過程中銷售商品、提供服務或他人使用本集團的租賃資產所產生的收入,分類為收入。

於釐定本集團作為委託人亦或是 代理人時,其須考慮於產品轉讓予 客戶前是否獲得對產品的控制權。 控制權指本集團有能力直接使用 產品,並從產品中獲得絕大部分剩 餘利益。

本集團收入及其他收入確認政策 的進一步詳情如下:

#### (a) 客戶合約收入

當對產品或服務的控制權轉 移予客戶時,按本集團預期 將有權獲得的承諾代價金額 (不包括代表第三方收取的 該等金額,如增值稅或其他 銷售稅)確認收入。

FOR THE YEAR ENDED 31 DECEMBER 2022 截至二零二二年十二月三十一日止年度

## 2. SIGNIFICANT ACCOUNTING POLICIES (Continued)

## (x) Revenue and other income (Continued)

- (a) Revenue from contracts with customers (Continued)
  - (i) Revenue from sales of goods and trading of steels

Revenue from the sales of engines and engine related parts, automotive components and accessories and specialized vehicles, and trading of steels are recognized based upon goods/steels delivered, which is the point in time when the customer has the ability to direct the use of the goods/steels and obtain the control of the goods/steels.

(ii) Revenue from provision of services

Revenue from provision of water and power supply services is recognized over the period in which the services are rendered. The Group bills an amount for each month of services provided and recognizes as revenue in the amount to which the Group has a right to invoice and corresponds directly with the value of performance completed.

- (b) Revenue from other sources and other income
  - (i) Rental income from operating leases

Rental income receivable under operating leases is recognised in profit or loss in equal instalments over the periods covered by the lease term, except where an alternative basis is more representative of the pattern of benefits to be derived from the use of the leased asset.

## 2. 主要會計政策(續)

#### (x) 收入及其他收入(續)

- (a) 客戶合約收入(續)
  - (i) 銷售商品及買賣鋼材 之收入

(ii) 提供服務之收入

提供用水及動力供應服務之收入於提供服務之收入於集團內就所提供服務用,並按本集團內費用,並按本集團對實別,並接來重直接實際之完成履約價值的金額確認收入。

- (b) 其他來源的收益及其他收入
  - (i) 來自經營租賃之租金 收入

經營租賃項下的應收 租金收入於租期所涵 蓋的期間以等額分期 方式於損益確認,除非 另一種基準更能代表 使用租賃資產所產生 的利益模式。

## 綜合財務報表附註

FOR THE YEAR ENDED 31 DECEMBER 2022 截至二零二二年十二月三十一日止年度

## 2. SIGNIFICANT ACCOUNTING POLICIES

(Continued)

- (x) Revenue and other income (Continued)
  - (b) Revenue from other sources and other income (Continued)
    - (ii) Dividends

Dividend income from unlisted investments is recognised when the shareholder's right to receive payment is established.

(iii) Interest income

Interest income is recognised as it accrues under the effective interest method using the rate that exactly discounts estimated future cash receipts through the expected life of the financial asset to the gross carrying amount of the financial asset. For financial assets measured at amortised cost or FVTOCI (recycling) that are not creditimpaired, the effective interest rate is applied to the gross carrying amount of the asset. For credit-impaired financial assets, the effective interest rate is applied to the amortised cost (i.e. gross carrying amount net of loss allowance) of the asset (see note 2(I) (i)).

## 2. 主要會計政策(續)

- (x) 收入及其他收入(續)
  - (b) 其他來源的收益及其他收入 (續)
    - (ii) 股息

非上市投資的股息收入在股東的收款權利 確立時確認。

(iii) 利息收入

利息收入於其根據實 際利率法採用在金融 資產之預期全期內將 估計未來所收現金準 確折現至金融資產賬 面總值之利率累計時 確認。就按攤銷成本或 按公平值計入其他全 面收入(可劃轉)計量 且未信貸減值的金融 資產而言,實際利率適 用於資產的賬面總值。 就信貸減值的金融資 產而言,實際利率適用 於資產的攤銷成本(即 扣除虧損撥備的賬面 總 值 ) ( 見 附 註 2(I) (i) ) 。

FOR THE YEAR ENDED 31 DECEMBER 2022 截至二零二二年十二月三十一日止年度

## 2. SIGNIFICANT ACCOUNTING POLICIES (Continued)

(b) Revenue from other sources and other income (Continued)

(x) Revenue and other income (Continued)

(iv) Government grants

Government grants are recognised in the statement of financial position initially when there is reasonable assurance that they will be received and that the Group will comply with the conditions attaching to them. Grants that compensate the Group for expenses incurred are recognised as income in profit or loss on a systematic basis in the same periods in which the expenses are incurred. Grants that compensate the Group for the cost of an asset are recognized as a deduction from the carrying amount of the relevant asset in the consolidated statement of financial position and transferred to profit or loss on a systematic and rational basis over the useful lives of the related assets.

#### (y) Related parties

- (a) A person, or a close member of that person's family, is related to the Group if that person:
  - (i) has control or joint control over the Group;
  - (ii) has significant influence over the Group; or
  - (iii) is a member of the key management personnel of the Group or the Group's parent.

## 2. 主要會計政策(續)

#### (x) 收入及其他收入(續)

- (b) 其他來源的收益及其他收入 (續)
  - (iv) 政府補助

### (y) 關連方

- (a) 倘屬以下人士,則該名人士 或該名人士的直系親屬與本 集團有關連:
  - (i) 能控制或共同控制本 集團;
  - (ii) 對本集團有重大影響; 武
  - (iii) 為本集團或本集團母 公司之主要管理人員 之成員。

## 綜合財務報表附註

FOR THE YEAR ENDED 31 DECEMBER 2022 截至二零二二年十二月三十一日止年度

### 2. SIGNIFICANT ACCOUNTING POLICIES

(Continued)

#### (y) Related parties (Continued)

- (b) An entity is related to the Group if any of the following conditions applies:
  - (i) The entity and the Group are members of the same group (which means that each parent, subsidiary and fellow subsidiary is related to the others).
  - (ii) One entity is an associate or joint venture of the other entity (or an associate or joint venture of a member of a group of which the other entity is a member).
  - (iii) Both entities are joint ventures of the same third party.
  - (iv) One entity is a joint venture of a third entity and the other entity is an associate of the third entity.
  - (v) The entity is a post-employment benefit plan for the benefit of employees of either the Group or an entity related to the Group.
  - (vi) The entity is controlled or jointly controlled by a person identified in (a).
  - (vii) A person identified in (a)(i) has significant influence over the entity or is a member of the key management personnel of the entity (or of a parent of the entity).
  - (viii) The entity, or any member of a group of which it is a part, provides key management personnel services to the Group or to the Group's parent.

## 2. 主要會計政策(續)

#### (y) 關連方(續)

- (b) 倘適用下列任何情況,則該 實體被視為與本集團有關連:
  - (i) 該實體與本集團為同 一集團成員(意即各母 公司、附屬公司及同系 附屬公司互相關連)。
  - (ii) 一個實體為另一實體 的聯繫人或合營公司 (或為某一集團的成員 的聯繫人或合營公司, 而該另一實體為此集 團的成員)。
  - (iii) 兩個實體皆為相同第 三方的合營公司。
  - (iv) 一個實體為第三實體的 合營公司及另一實體為 第三實體的聯繫人。
  - (v) 實體為本集團或與本 集團有關聯之實體就 僱員利益設立的離職 福利計劃。
  - (vi) 該實體受(a)部所識別的人士控制或共同控制。
  - (vii) 於附註(a)(i)所識別人 士對實體有重大影響 力或屬該實體(或該實 體的母公司)主要管理 層成員。
  - (viii) 該實體或屬該實體其 中一部分的集團旗下 任何成員公司為向本 集團或本集團母公司 提供主要管理層成員 服務。

FOR THE YEAR ENDED 31 DECEMBER 2022 截至二零二二年十二月三十一日止年度

### 2. SIGNIFICANT ACCOUNTING POLICIES

(Continued)

#### (y) Related parties (Continued)

Close members of the family of a person are those family members who may be expected to influence, or be influenced by, that person in their dealings with the entity.

#### (z) Segment reporting

Operating segments, and the amounts of each segment item reported in the financial statements, are identified from the financial information provided regularly to the Group's most senior executive management for the purposes of allocating resources to, and assessing the performance of, the Group's various lines of business and geographical locations.

Individually material operating segments are not aggregated for financial reporting purposes unless the segments have similar economic characteristics and are similar in respect of the nature of products and services, the nature of production processes, the type or class of customers, the methods used to distribute the products or provide the services, and the nature of the regulatory environment. Operating segments which are not individually material may be aggregated if they share a majority of these criteria.

## 2. 主要會計政策(續)

#### (y) 關連方(續)

一名人士的直系親屬為可預期於 該名人士與實體進行的交易中發 揮影響力或受其影響的該等親屬。

## (z) 分部報告

經營分類及財務報表內報告之各 分類項目金額,乃根據定期向本集 團最高行政管理人員提供之財務 資料識別,有關財務資料乃用作分 配資源至本集團不同業務分部及 地區,以及評估有關業務分部及地 區之表現。

除非財務分部具有相似的經濟特徵,並且在產品和服務的性質,生產過程的性質,客戶的類型或類別,分配產品或提供服務的方法,以及監管環境的性質等方面相似,否則各個重要的經營分部不會出於財務報告目的而予以匯總。非個別重大的經營分部倘符合上述大部分標準,則可進行匯總。

## 綜合財務報表附註

FOR THE YEAR ENDED 31 DECEMBER 2022 截至二零二二年十二月三十一日止年度

# 3. CRITICAL ACCOUNTING JUDGMENTS AND KEY SOURCES OF ESTIMATION UNCERTAINTY

#### Key sources of estimation uncertainty

The following are the key assumptions concerning the future, and other key sources of estimation uncertainty at the end of the reporting period, that have a significant risk of causing a material adjustment to the carrying amounts of assets and liabilities within the next financial year.

Estimated impairment of property, plant and equipment that has indication of impairment loss

Determining whether property, plant and equipment that has indication of impairment loss is impaired requires an estimation of the value in use of the cashgenerating units ("CGUs") to which the property, plant and equipment that has indication of impairment loss has been allocated. The value in use calculation requires the Group to estimate the present value of the future cash flows expected to arise from the CGUs containing the property, plant and equipment using suitable discount rates. Key assumptions in estimating the value in use of the CGUs included discount rates, sales growth rates and gross profit margins and their related cash inflow and outflow patterns of the respective CGUs. Where the expected future cash flows arising from the relevant CGUs differ from the original estimation, an impairment loss may arise. The management of the Group also engage an independent valuer to carry out valuation of the value in use of the CGUs. Details of the recoverable amount calculation are disclosed in note 12.

As at 31 December 2022, the carrying amount of property, plant and equipment is RMB2,910,411,000 (2021: RMB3,149,655,000), after taking into the account the impairment of RMB264,705,000 (2021: RMB242,705,000).

## 3. 重要會計判斷及估計不確定 因素之主要來源

#### 估計不確定因素的主要來源

以下為於報告期末有重大風險導致就下 個財政年度資產與負債賬面值作出重大 調整而有關日後之主要假設及估計不確 定因素之其他主要來源。

存在減值虧損跡象之物業、廠房及設備 之估計減值

於釐定存在減值虧損跡象之物業、廠房 及設備有否出現減值時,本集團需估計 存在減值虧損跡象之物業、廠房及設備 獲分配之現金產生單位(「現金產生單 位」)之使用價值。於計算使用價值時, 本集團需估計現金產生單位所包含之物 業、廠房及設備預期產生之未來現金流 量現值(使用適當貼現率)。估計現金產 生單位的使用價值所用的關鍵假設包括 各現金產生單位的貼現率、銷售增長率 及毛利率,以及其相關現金流入及流出 模式。倘預期產生自相關現金產生單位 的未來現金流量有別於原始估計,則可 能會產生減值虧損。本集團管理層亦已 委聘獨立估值師就現金產生單位的使用 價值進行估值。可收回金額計算之詳情 於附註12披露。

於二零二二年十二月三十一日,經計及減值人民幣2,910,411,000元(二零二一年:人民幣3,149,655,000元)後,物業、廠房及設備之賬面值為人民幣264,705,000元(二零二一年:人民幣242,705,000元)。

FOR THE YEAR ENDED 31 DECEMBER 2022 截至二零二二年十二月三十一日止年度

# 3. CRITICAL ACCOUNTING JUDGMENTS AND KEY SOURCES OF ESTIMATION UNCERTAINTY (Continued)

Key sources of estimation uncertainty (Continued)

Provision of ECL for trade receivables

The Group uses provision matrix to calculate ECL for the trade receivables. The provision rates are based on internal credit ratings as groupings of various debtors that have similar loss patterns. The provision matrix is based on the Group's historical default rates taking into consideration of forward-looking information that is reasonable and supportable available without undue cost or effort. At every reporting date, the historical observed default rates are reassessed and changes in the forward-looking information are considered. In addition, trade receivables from related parties and credit-impaired trade receivables are assessed for ECL individually.

The provision of ECL is sensitive to changes in estimates. The information about the ECL and the Group's trade receivables are disclosed in notes 19 and 38(b).

As at 31 December 2022, the gross carrying amount of trade receivables is RMB2,342,367,000 (2021: RMB2,332,498,000) and allowance for credit losses of RMB78,486,000 (2021: RMB58,075,000).

## 3. 重要會計判斷及估計不確定 因素之主要來源(續)

估計不確定因素的主要來源(續)

應收賬款預期信貸虧損撥備

預期信貸虧損的撥備對估計的變化比較 敏感。有關預期信貸虧損以及本集團 應收賬款的資料分別載於附註19及 38(b)。

於二零二二年十二月三十一日,應收賬 款之賬面總值為人民幣2,342,367,000元 (二零二一年:人民幣2,332,498,000元) 及信貸虧損撥備為人民幣78,486,000元 (二零二一年:人民幣58,075,000元)。

## 綜合財務報表附註

FOR THE YEAR ENDED 31 DECEMBER 2022 截至二零二二年十二月三十一日止年度

## 4. REVENUE AND SEGMENT INFORMATION

## 4. 收入及分部資料

#### (a) Revenue

The principal activities of the Group are the manufacturing and sale of engines, engines related parts, other power supply products, automotive components and accessories, steels and specialized vehicles (including new energy vehicles), as well as provision of water and power supply to customers.

Disaggregation of revenue

### (a) 收入

本集團的主要經營活動是為客戶 製造和銷售發動機、發動機相關部件、其他動力系統產品、汽車零部件及配件、鋼材及專用汽車(包括新能源汽車)以及提供用水及動力供應。

收入劃分

		Notes 附註	2022 二零二二年 <i>RMB'000</i> 人民幣千元	2021 二零二一年 <i>RMB'000</i> 人民幣千元
Types of goods and services Sales of engines and related	<b>商品及服務類型</b> 銷售發動機及相關部			
parts and other power supply products	件及其他動力系統 產品	(a)	2,896,038	2,759,012
Sales of automotive components and	銷售汽車零部件及 附件	(4)	2,070,000	2,737,012
accessories Sales of specialized vehicles	銷售專用汽車(包括	(b)	5,122,212	5,802,732
(including new energy	新能源汽車)			
vehicles)		(c)	3,619,542	4,489,599
Trading of steels  Provision of water and power	鋼材貿易 提供用水及動力供應	(b)	819,545	1,205,415
supply		(b)	105,931	106,183
Revenue from contracts with customers within scope of	客戶合約收入(香港 財務報告準則			
HKFRS 15	第15號範圍內)		12,563,268	14,362,941
Revenue from gross rental	租金收入總額之收入			
income			32,339	45,566
			12,595,607	14,408,507
Timing of revenue recognition	收入確認時間			
A point in time	於某一時間點		12,457,337	14,256,758
Over time	隨時間		138,270	151,749
Total	總計		12,595,607	14,408,507
Geographical markets	地區市場			
Mainland China	中國大陸		12,428,920	14,305,028
Others	其他		166,687	103,479
Total	總計		12,595,607	14,408,507

FOR THE YEAR ENDED 31 DECEMBER 2022 截至二零二二年十二月三十一日止年度

## 4. REVENUE AND SEGMENT INFORMATION

(Continued)

#### (a) Revenue (Continued)

Disaggregation of revenue (Continued)

#### Notes:

- (a) These revenue has been classified as revenue under the vehicles' power supply systems segment in the segment information.
- (b) These revenue has been classified as revenue under automotive components and other industrial services segment in the segment information.
- (c) These revenue has been classified as revenue under the commercial vehicles assembly segment in the segment information.

#### (b) Segment Information

Information reported to the executive directors of the Company, being the chief operating decision maker, for the purposes of resource allocation and assessment of segment performance focuses on types of goods or services delivered or provided. This is also the basis upon which the Group is organized. No operating segments identified by the chief operating decision maker have been aggregated in arriving at the reportable segments of the Group.

## 4. 收入及分部資料(續)

#### (a) 收入(續)

收入劃分(續)

#### 附註:

- (a) 該等收入已於分部資料內分類 為汽車動力系統分部下之收入。
- (b) 該等收入已於分部資料內分類 為汽車零部件及其他工業服務 分部下之收入。
- (c) 該等收入已於分部資料內分類 為商用整車分部下之收入。

#### (b) 分部資料

向本公司執行董事(即主要經營決策者)呈報以供分配資源及評估分部表現之資料集中於所交付或所提供之商品或服務類型。此亦為本集團業務組織之基準。概無主要經營決策者所辨識之經營分部於達致本集團之可報告分部時被合併列賬。

## 綜合財務報表附註

FOR THE YEAR ENDED 31 DECEMBER 2022 截至二零二二年十二月三十一日止年度

## 4. REVENUE AND SEGMENT INFORMATION

## 4. 收入及分部資料(續)

(Continued)

#### **(b) Segment information** (Continued)

#### (b) 分部資料(續)

The Group's reportable and operating segments under HKFRS 8 "Operating Segments" are as follows:

根據香港財務報告準則第8號「經營分部」,本集團之可報告及經營分部劃分如下:

- Vehicles' power supply systems
- Manufacture and sale of engines and engine related parts and other power supply products

• 汽車動力系統

- 製造及銷售發動機及相關部件及其他動力系統產品
- Automotive components and other industrial services
- Manufacture and sale of automotive components and accessories, trading of steels, and provision of water and power supply services
- 汽車零部件及其他工業服務
- 製造及銷售汽車零部件及配件、鋼材貿易以及提供用水及動力供應服務
- Commercial vehicles assembly
- Manufacture and sale of specialized vehicles (including new energy vehicles)

• 商用整車

一 製造及銷售專用汽車(包括新能源汽車)

Others

Property investment and others

其他

一 物業投資及其他

Segment revenues and results

#### 分部收入及業績

The measure used for reporting segment profit or loss is "adjusted EBIT" i.e. "adjusted earnings before interest and taxes", where "interest" is regarded as finance income/costs. To arrive at adjusted EBIT, the Group's earnings are further adjusted for items not specifically attributed to individual segments, such as net exchange gains and losses, share of profits less losses of associates and joint ventures, fair value changes of financial instruments at FVTPL and other head office or corporate administration costs.

報告分部損益所用的計量方法為 「經調整EBIT」,即「經調整除息稅 前盈利」,其中「息」指 融資 人/成本。為計算經調整EBIT, 集團的盈利經並非特定歸於個 份 分部營公司及合營公司溢利減虧損 安平值計入損益之金融 公平值變動,以及其他總部或公司 行政成本。

FOR THE YEAR ENDED 31 DECEMBER 2022 截至二零二二年十二月三十一日止年度

## 4. REVENUE AND SEGMENT INFORMATION 4. 收入及分部資料 (續) (Continued)

### **(b) Segment information** (Continued)

Segment revenues and results (Continued)

The following is an analysis of the Group's revenue and results from reportable and operating segments:

For the year ended 31 December 2022

### (b) 分部資料(續)

分部收入及業績(續)

本集團來自可報告及經營分部之 收入及業績分析如下:

截至二零二二年十二月三十一日 止年度

		Vehicles' power supply systems 汽車 動力系統 RMB'000 人民幣千元	Automotive components and other industrial services 汽車零部件及 其他工業服務 RMB'000 人民幣千元	Commercial vehicles assembly 商用整車 <i>RMB'000</i> 人民幣千元	Others 其他 <i>RMB'000</i> 人民幣千元	Elimination 抵銷 <i>RMB'000</i> 人民幣千元	Consolidated 綜合 RMB'000 人民幣千元
Revenue from external customers Inter-segment revenue	來自外部客戶之收入分部間收入	2,896,038 9,207	6,047,688 164,257	3,619,542 2,953	32,339	- (176,417)	12,595,607
Total Segment profit (adjusted EBIT)	總計 分部溢利(經調整EBIT)	2,905,245 30,155	6,211,945 52,742	3,622,495 21,950	32,339 23,375	(176,417)	12,595,607 128,222
Bank interest income Change in fair value of financial assets/liabilities at FVTPL Net exchange loss Central administrative costs	銀行利息收入按公平值計入損益之金融資產/負債之公平值變動匯兑虧損淨額中央行政成本						13,661 (16,199) (56,326)
Share of results of associates Share of results of joint ventures Finance costs  Profit before taxation	應佔聯營公司之業績 應佔合營公司之業績 融資成本 除稅前溢利						(2,546) (3,788) (116,840) 46,597

## 綜合財務報表附註

FOR THE YEAR ENDED 31 DECEMBER 2022 截至二零二二年十二月三十一日止年度

## 4. REVENUE AND SEGMENT INFORMATION

## 4. 收入及分部資料(續)

(Continued)

**(b) Segment information** (Continued)

(b) 分部資料(續)

Segment revenues and results (Continued)

分部收入及業績(續)

For the year ended 31 December 2021

截至二零二一年十二月三十一日 止年度

			Automotive				
		Vehicles'	components				
		power		Commercial			
		supply	industrial	vehicles			
			services	assembly	Others	Elimination	Consolidated
		汽車	汽車零部件及				
		動力系統	其他工業服務	商用整車	其他	抵銷	
		RMB'000	RMB'000	RMB'000	RMB'000	RMB'000	RMB'000
		人民幣千元	人民幣千元	人民幣千元	人民幣千元	人民幣千元	人民幣千元
Revenue from external	來自外部客戶之收入						
customers	,,,,,,,,,,,,,,,,,,,,,,,,,,,,,,,,,,,,,,,	2,759,012	7,114,330	4,489,599	45,566	_	14,408,507
Inter-segment revenue	分部間收入	5,861	44,181	379	-	(50,421)	-
Total	總計	2,764,873	7,158,511	4,489,978	45,566	(50,421)	14,408,507
Segment (loss) profit (adjusted	分部(虧損)溢利(經調整						
EBIT)	EBIT)	(73,696)	88,559	18,156	38,673		71,692
Bank interest income	銀行利息收入						66,872
Change in fair value of financial	按公平值計入損益之金融						
assets/liabilities at FVTPL	資產/負債之公平值變動						(14,200)
Net exchange loss	匯兑虧損淨額						(593)
Decrease in fair value of	投資物業之公平值減少						
investment properties							(12,543)
Central administrative costs	中央行政成本						(32,912)
Share of results of associates	應佔聯營公司之業績						(6,526)
Share of results of joint ventures	應佔合營公司之業績						(2,043)
Finance costs	融資成本						(115,661)
Loss before taxation	除税前虧損						(45,914)

The accounting policies of the operating segments are the same as the Group's accounting policies described in note 2.

經營分部之會計政策與本集團附 註2所述的會計政策相同。

FOR THE YEAR ENDED 31 DECEMBER 2022 截至二零二二年十二月三十一日止年度

## 4. REVENUE AND SEGMENT INFORMATION 4. 收入及分部資料 (續) (Continued)

**(b) Segment information** (Continued)

(b) 分部資料(續)

Other segment information

其他分部資料

For the year ended 31 December 2022

截至二零二二年十二月三十一日 止年度

		Vehicles' power supply systems 汽車 動力系統 RMB'000 人民幣千元	Automotive components and other industrial services 汽車零部件及 其他工業服務 RMB'000 人民幣千元	Commercial vehicles assembly 商用整車 <i>RMB'000</i> 人民幣千元	Others 其他 <i>RMB'000</i> 人民幣千元	Consolidated 綜合 <i>RMB'000</i> 人民幣千元
Amounts included in the measure of reportable segment profit or loss:	計入可報告分部損益計量的金額:					
Depreciation of property, plant and equipment	物業、廠房及設備折舊	99,441	211,973	70,095	_	381,509
Impairment loss on property, plant and equipment	物業、廠房及設備之 減值虧損	_	_	22,000	_	22,000
Depreciation of right-of-use assets	使用權資產折舊	22,240	23,021	9,104	_	54,365
Loss (gain) on disposal of property, plant and	出售物業、廠房及設備之 虧損(收益)					
equipment	+ (r, / bld \ \ \ \ \ \ \ \ \ \ \ \ \ \ \ \ \ \ \	2,831	(7,273)	(11,477)	-	(15,919)
(Reversal of write-down) write-down of inventories, net	存貨(撇減撥回)撇減 淨額	(6,093)	9,911	(2,523)	-	1,295
Impairment losses on trade receivables	應收賬款減值虧損	7,215	4,459	23,616	_	35,290
Reversal of impairment loss on trade receivables	應收賬款減值虧損撥回	(12,816)	(2,041)	(22)	_	(14,879)
Research and development expenses	研發開支	48,591	208,256	62,618	_	319,465

## 綜合財務報表附註

FOR THE YEAR ENDED 31 DECEMBER 2022 截至二零二二年十二月三十一日止年度

## 4. REVENUE AND SEGMENT INFORMATION 4. 收入及分部資料 (續) (Continued)

(b) Segment information (Continued)

Other segment information (Continued)

For the year ended 31 December 2021

(b) 分部資料(續)

其他分部資料(續)

截至二零二一年十二月三十一日 止年度

			Automotive			
		Vehicles'	components			
		power	and other	Commercial		
		supply	industrial	vehicles		
			services	assembly	Others	Consolidated
		汽車	汽車零部件及			
		動力系統	其他工業服務	商用整車	其他	綜合
		RMB'000	RMB'000	RMB'000	RMB'000	RMB'000
		人民幣千元	人民幣千元	人民幣千元	人民幣千元	人民幣千元
Amounts included in the measure of reportable segment profit or loss:	計入可報告分部損益計量的金額:					
Depreciation of property, plant	物業、廠房及設備折舊					
and equipment		67,720	218,078	44,905	126	330,829
Depreciation of right-of-use assets	使用權資產折舊	18,039	23,861	7,733	-	49,633
(Gain) loss on disposal of	出售物業、廠房及設備之					
property, plant and equipment	(收益)虧損	(2,756)	10,762	4,743	-	12,749
Net allowance (reversal) of write	存貨撇減撥備淨額(撥回)					
down for inventories		(29,878)	1,086	3,244	-	(25,548)
Impairment losses on trade	應收賬款減值虧損					
receivables		3,545	909	474	-	4,928
Reversal of impairment loss on	應收賬款減值虧損撥回					
trade receivables		(1,757)	(16,694)	(10,055)	-	(28,506)
Research and development	研發開支					
expenses		73,220	253,271	81,869	-	408,360

FOR THE YEAR ENDED 31 DECEMBER 2022 截至二零二二年十二月三十一日止年度

### 4. REVENUE AND SEGMENT INFORMATION

### 4. 收入及分部資料(續)

(Continued)

### **(b) Segment information** (Continued)

### (b) 分部資料(續)

Non-current assets

非流動資產

Information about the Group's non-current assets is presented based on the geographical location of the assets.

本集團非流動資產之資料乃根據 資產所在地呈列。

		2022 二零二二年 <i>RMB'000</i> 人民幣千元	2021 二零二一年 <i>RMB'000</i> 人民幣千元
Mainland China	中國大陸	4,646,280	4,311,464
Hong Kong	香港	5,003	9,508
Indonesia	印度尼西亞	8,837	14,578
India	印度	1,843	1,997
		4,661,963	4,337,547

Note: Non-current assets excluded financial instruments.

附註: 非流動資產不包括金融工具。

Information about a major customer

有關一名主要客戶之資料

Revenue derived from sales to a single customer, which contributed over 10% of the Group's total revenue, in respect of the following operating segments, is as follows:

以下經營分部內向一名單一客戶 進行銷售所得收入(佔本集團總收 入超過10%)如下:

		2022 二零二二年 <i>RMB'000</i> 人民幣千元	2021 二零二一年 <i>RMB'000</i> 人民幣千元
Engines and related parts Automotive components and	發動機及相關部件 汽車零部件及其他工業	1,798,265	1,300,134
other industrial services	服務	4,236,817	5,008,885
		6,035,082	6,309,019

### 綜合財務報表附註

FOR THE YEAR ENDED 31 DECEMBER 2022 截至二零二二年十二月三十一日止年度

### 5. OTHER INCOME/OTHER GAINS AND LOSSES

### 5. 其他收入/其他收益及虧損

(a) Details of other income are as follows:

(a) 其他收入之詳情如下:

		2022 二零二二年 <i>RMB'000</i> 人民幣千元	2021 二零二一年 <i>RMB'000</i> 人民幣千元
Bank interest income	銀行利息收入	100,413	66,872
Government grants (note i)	政府補助(附註i)	15,709	59,328
Sales of scrap materials, parts and others	銷售廢料、廢部件及其他	14,152	16,000
Machinery and other property rental income (note ii)	機械及其他物業租金收入 (附註ii)	3,501	20,638
Service income on repairs and maintenance	維修及保養之服務收入	15,061	6,112
Income on use of technology	利用技術知識之收入	15,001	0,112
knowhow		1,466	1,466
Income from the transfer of	轉讓專利之收入	54 570	
patents		51,572	_
Others	其他	12,886	45,063
		214,760	215,479

#### Notes:

- (i) Government grants mainly represent various industry-specific subsidies granted by the government authorities to reward the Group's effort for technological innovation with no future related costs to be incurred. There are no unfulfilled conditions relating to such government subsidies recognized.
- (ii) Machinery and other property rental income are fixed lease payments.

#### 附註:

- (i) 政府補助主要指政府機關授予 之多個行業特定補助,以獎勵本 集團為技術創新的努力,且並無 將予產生之未來相關成本。並無 與該等已確認政府補助相關之 未達成條件。
- (ii) 機械及其他物業租金收入為固 定租賃付款。

FOR THE YEAR ENDED 31 DECEMBER 2022 截至二零二二年十二月三十一日止年度

### 5. OTHER INCOME/OTHER GAINS AND LOSSES (Continued)

### 5. 其他收入/其他收益及虧損

- (b) Details of other gains and losses are as follows:
- (b) 其他收益及虧損之詳情如下:

		2022 二零二二年 <i>RMB'000</i> 人民幣千元	2021 二零二一年 <i>RMB'000</i> 人民幣千元
Impairment loss on property, plant and equipment Net exchange loss	物業、廠房及設備之減值 虧損 匯兑虧損淨額	(22,000) (16,199)	- (593)
Fair value change of financial assets/liabilities at FVTPL	按公平值計入損益之金融 資產/負債之公平值 變動	13,661	(14,200)
Gain (loss) on disposal of property, plant and	出售物業、廠房及設備之 收益(虧損)	15,919	(12,749)
equipment  Decrease in fair value of  investment properties	投資物業之公平值減少	(1,745)	(12,743)
Gain on disposal of a subsidiary Others	出售一間附屬公司收益 其他	(360)	10,793 2,517
Others	大III	(10,724)	(26,775)

### 綜合財務報表附註

FOR THE YEAR ENDED 31 DECEMBER 2022 截至二零二二年十二月三十一日止年度

### 6. PROFIT (LOSS) BEFORE TAXATION

### 6. 除税前溢利(虧損)

Profit (loss) before taxation is arrived at after charging:

除税前溢利(虧損)乃經扣除以下各項 後得出:

### (a) Finance costs

### (a) 融資成本

		2022 二零二二年 <i>RMB'000</i> 人民幣千元	2021 二零二一年 <i>RMB'000</i> 人民幣千元
Interests on:  — Bank borrowings  — Advances drawn on bills	下列各項之利息: 一 銀行借貸 一 應收票據所提取墊款	50,717	30,165
receivable		63,376	84,502
— Lease liabilities	一租賃負債	2,747	994
		116,840	115,661

### (b) Staff costs

### (b) 員工成本

		2022 二零二二年 <i>RMB'000</i> 人民幣千元	2021 二零二一年 <i>RMB'000</i> 人民幣千元
Salaries, wages and other	薪金、工資及其他福利		
benefits		700,615	1,006,913
Contributions to defined	界定供款退休計劃供款		
contribution retirement plans		77,595	89,127
Equity-settled share-based	以權益結算以股份為基礎		
payment expenses	的付款開支	9,149	583
		787,359	1,096,623

FOR THE YEAR ENDED 31 DECEMBER 2022 截至二零二二年十二月三十一日止年度

### 6. PROFIT (LOSS) BEFORE TAXATION

### 6. 除税前溢利(虧損)(續)

(Continued)

#### (c) Other items

### (c) 其他項目

		2022 二零二二年 <i>RMB'000</i> 人民幣千元	2021 二零二一年 <i>RMB'000</i> 人民幣千元
Depreciation charges:  — Property, plant and equipment for own use  — Right-of-use assets	折舊開支: 一 自用物業、廠房及設備 一 使用權資產	381,509 54,365	330,829 49,633
Impairment losses on property, plant and machinery Write-down (Reversal of write-	物業、廠房及設備減值 虧損 存貨撇減(撇減撥回)淨額	22,000	-
down) of inventories, net Auditor's remuneration — audit services	核數師薪酬 一審計服務	1,295 1,979	(25,548)
Cost of inventories#	存貨成本#	11,577,961	13,171,658

note: During the year ended 31 December 2022, interest of RMB6,434,000 (2021: RMB15,100,000) were paid to Guangxi Automobile in respect of bills discounted to Guangxi Automobile. Details of provision of the bill discounting facilities are set out in note 36(v).

Cost of inventories includes RMB670,189,000 (2021: RMB855,923,000) relating to staff costs and depreciation expenses, which amount is also included in the respective total amounts disclosed separately above. 附註: 截至二零二二年十二月三十一日止年度,因向廣西汽車貼現票據而向廣西汽車支付利息人民幣6,434,000元(二零二一年:人民幣15,100,000元)。融資貼現票據及其他借貸撥備詳情分別載於附註36(v)。

# 存貨成本包括有關員工成本及 折舊開支的人民幣670,189,000 元(二零二一年:人民幣 855,923,000元)·該金額計入 上文單獨披露的相關總金額 內。

### 綜合財務報表附註

FOR THE YEAR ENDED 31 DECEMBER 2022 截至二零二二年十二月三十一日止年度

### 7. INCOME TAX EXPENSE (CREDIT)

### 7. 所得税開支(抵免)

		2022 二零二二年 <i>RMB'000</i> 人民幣千元	2021 二零二一年 <i>RMB'000</i> 人民幣千元
Tax expense (credit) represents: Current tax PRC Corporate Income Tax ("CIT") and income taxes of other tax jurisdictions	税項開支(抵免)指: 即期税項 中國企業所得税(「企業 所得税」)及其他税務 司法權區的所得税	4,187	4,209
Withholding tax on dividend distribution Under (over) provision in prior years	股息分派預扣稅	436	4,209
	(超額撥備)	1,110	(1,550)
		5,733	2,659
Deferred tax <i>(note 29)</i> Origination and reversal of	遞延税項(附註29) 暫時差異的產生和撥回		
temporary differences		826	(2,713)
		6,559	(54)

FOR THE YEAR ENDED 31 DECEMBER 2022 截至二零二二年十二月三十一日止年度

### 7. INCOME TAX EXPENSE (CREDIT) (Continued)

#### The PRC

### In accordance with the relevant PRC corporate income tax laws, implementation regulations and quidance notes, certain subsidiaries in Mainland China are entitled to tax concessions whereby the profits of the subsidiaries are taxed at a preferential income tax rate. Wuling Industrial, Liuzhou Wuling Liuji Motors Company Limited ("Liuji Motors") and Wuling Liuji Foundry Company Limited ("Liuji Foundry") are approved as enterprises that satisfied as a High-New Technology Enterprises and entitled the preferential tax rate of 15% in 2021, 2022 and 2023. Liuzhou Zhuotong Motors Industrial Co., Ltd. ("Liuzhou Zhuotong") and Chongqing Zhuotong Motors Industrial Co., Ltd. ("Chongging Zhuotong") were applicable to the tax concession of the Western Development in PRC and entitled the preferential tax rate of 15% in 2022. Taxation of the Group's other subsidiaries in Mainland China are calculated using the applicable income tax rates of 25%.

The CIT Law also requires withholding tax of 5% upon distribution of profits by the PRC subsidiaries since 1 January 2008 to its overseas (including Hong Kong) shareholders.

During the year, deferred tax of RMB1,524,000 has been provided (2021: RMB832,000 reversed) in respect of the undistributed earnings of the Group's PRC subsidiaries and charged to profit or loss accordingly.

### **Hong Kong**

Hong Kong Profits Tax is calculated at 16.5% of the estimated assessable profit for both years.

No provision for taxation in Hong Kong or in Indonesia has been made as the subsidiaries in these jurisdictions or the Company do not have any assessable profit for both years.

### 7. 所得税開支(抵免)(續)

#### 中國

企業所得税法亦規定,自二零零八年一月一日起,中國附屬公司向其海外(包括香港)股東分派溢利須按5%繳納預扣税。

於本年度已就本集團中國附屬公司之未 分派盈利之遞延税項人民幣1,524,000元 計提撥備(二零二一年:撥回人民幣 832,000元),並於損益內相應扣除。

### 香港

香港利得税乃根據兩個年度估計應課税 溢利按税率16.5%計算。

於兩個年度,由於該等司法權區的附屬公司或本公司概無任何應課稅溢利,故並無於香港或印尼作出稅項撥備。

### 綜合財務報表附註

FOR THE YEAR ENDED 31 DECEMBER 2022 截至二零二二年十二月三十一日止年度

### 7. INCOME TAX EXPENSE (CREDIT) (Continued)

Taxation for subsidiary in other tax jurisdictions amounting to RMB3,251,000 (2021: Nil) was charged at the appropriate current rates under the relevant taxation rulings.

The income tax credit for the year can be reconciled to the loss before taxation per the consolidated statement of profit or loss and other comprehensive income as follows:

### 7. 所得税開支(抵免)(續)

於其他稅務司法權區的附屬公司的稅項 為人民幣3,251,000元(二零二一年: 無),乃根據相關稅務條例按適當現行 稅率徵收。

年內所得税抵免可與綜合損益及其他全 面收益表之除税前虧損對賬如下:

		2022 二零二二年 <i>RMB'000</i> 人民幣千元	2021 二零二一年 <i>RMB'000</i> 人 <i>民幣千</i> 元
Profit (loss) before taxation	除税前溢利(虧損)	46,597	(45,914)
Notional tax on profit (loss) before taxation calculated at the rates applicable in the jurisdictions	按適用於有關司法權區之 税率計算之除税前溢利 (虧損)之名義税項		
concerned		11,649	(10,823)
Tax effect of share of results of associates	應佔聯營公司之業績之 税務影響	577	1,632
Tax effect of share of results of joint ventures	應佔合營公司之業績之 税務影響	947	511
Tax effect of expenses not deductible for tax purposes		6,489	5,426
Tax effect of deductible temporary differences not recognized	未確認可扣減暫時差額之 税務影響	10,508	17,151
Tax effect of income not taxable for tax purposes	毋須課税收入之税務影響	(875)	(4,984)
Tax effect of utilization of tax losses previously not recognized	動用以往未確認税項虧損 之稅務影響	(30,647)	(24,917)
Tax effect of tax losses not recognized	未確認税項虧損之税務 影響	6,402	18,340
Tax effect of undistributed profits of the PRC subsidiaries	中國附屬公司未分派溢利 之税務影響	1,524	(833)
Tax effect of subsidiaries using different tax rates	附屬公司使用不同税率之 税務影響	(1,125)	(7)
Under (over) provision in prior years	過往年度撥備不足(超額 撥備)	1,110	(1,550)
Income tax expense (credit) for the year	年內所得税開支(抵免)	6,559	(54)

Details of movements in deferred tax liabilities are set out in note 29.

遞延税項負債之變動詳情載於附註29。

FOR THE YEAR ENDED 31 DECEMBER 2022 截至二零二二年十二月三十一日止年度

### 8. DIRECTORS' AND CHIEF EXECUTIVE'S EMOLUMENTS

### 8. 董事及高級行政人員之酬金

The emoluments paid or payable to each of the directors and the chief executive are as follows:

已付或應付各董事及高級行政人員的酬金如下:

### (a) EXECUTIVE DIRECTORS AND NON-EXECUTIVE DIRECTORS

### (a) 執行董事及非執行董事

2022 二零二二年

			Executive 執行	: Directors 董事		Non- Executive Director 非執行董事	Total 總計
		Yuan Zhijun 袁智軍 <i>RMB'000</i> 人民幣千元 (note 3) (附註3)	Lee Shing 李誠 <i>RMB'000</i> 人民幣千元 (note 1) (附註1)	Yang Jianyong 楊劍勇 <i>RMB'000</i> 人民幣千元 (note 3) (附註3)	Wei Mingfeng 韋明鳳 <i>RMB'000</i> 人民幣千元 (note 2) (附註2)	Li Zheng 李正 RMB'000 人民幣千元 (note 4) (附註4)	RMB'000 人民幣千元
Fees	袍金	_	112	_	_	45	157
Salaries and other benefits Contributions to retirement	薪金及其他福利 退休福利計劃供款	-	439	-	616	-	1,055
benefit schemes		-	6	-	55	-	61
Equity settled share-based payment transaction	以權益結算以股份為基 礎的付款交易	-	-	-	-	-	-
Total	總計	-	557	-	671	45	1,273

2021 二零二一年

		Executive Directors 執行董事				Total 總計
		Yuan Zhijun 袁智軍 <i>RMB'000</i> 人民幣千元 (note 3) (附註3)	Lee Shing 李誠 RMB'000 人民幣千元 (note 1) (附註1)	Yang Jianyong 楊劍勇 <i>RMB'000</i> 人 <i>民幣千元</i> (note 3) (附註3)	Wei Mingfeng 韋明鳳 <i>RMB'000</i> 人民幣千元 (note 2) (附註2)	RMB'000 人民幣千元
Fees Salaries and other benefits Contributions to retirement	袍金 薪金及其他福利 退休福利計劃供款	-	1,274 288	-	- 535	1,274 823
benefit schemes Equity settled share-based	以權益結算以股份	-	53	-	91	144
payment transaction	為基礎的付款交易	_	-	-	2	2
Total	總計	-	1,615	-	628	2,243

The executive and non-executive directors' emoluments shown above were for their services in connection with the management of the affairs of the Company and the Group.

上表所示執行董事及非執行董事 之酬金乃與彼等就管理本公司及 本集團事務之服務有關。

### 綜合財務報表附註

FOR THE YEAR ENDED 31 DECEMBER 2022 截至二零二二年十二月三十一日止年度

### 8. DIRECTORS' AND CHIEF EXECUTIVE'S EMOLUMENTS (Continued)

### 8. 董事及高級行政人員之酬金

(b) INDEPENDENT NON-EXECUTIVE DIRECTORS

(b) 獨立非執行董事

2022

二零二二年

		Ye Xiang 葉翔 <i>RMB'000</i> 人民幣千元	Wang Yuben 王雨本 <i>RMB'000</i> <i>人民幣千元</i>	Mi Jianguo 米建國 <i>RMB'000</i> 人民幣千元	Total 總計 <i>RMB'000</i> 人民幣千元
Fees	袍金	178	126	126	430
Salaries and other benefits	薪金及其他福利	-	-	-	-
Contributions to retirement	退休福利計劃供款				
benefit schemes		_	_	_	_
Total	總計	178	126	126	430

2021 二零二一年

		Ye Xiang 葉翔 <i>RMB'000</i> 人 <i>民幣千元</i>	Wang Yuben 王雨本 <i>RMB'000</i> 人民幣千元	Mi Jianguo 米建國 <i>RMB'000</i> 人民幣千元	Total 總計 <i>RMB'000</i> 人民幣千元
Fees Salaries and other benefits Contributions to retirement benefit schemes	袍金 薪金及其他福利 退休福利計劃供款	169 - -	119 - -	119 - -	407 -
Total	總計	169	119	119	407

The independent non-executive directors' emoluments shown above were for the services as directors of the Company.

- note 1: On 23 January 2022, Mr. Lee Shing, the former chief executive officer and executive director passed away.
- note 2: Mr. Wang Zhengtong resigned on 29 January 2021 and Mr Wei Mingfeng was appointed as an executive director of the Company with effect from 24 March 2021.
- note 3: The emoluments of the directors or former directors who were directors and/or senior management of Guangxi Automobile were paid and borne by Guangxi Automobile.
- note 4: Mr. Li Zheng was appointed as an nonexecutive Director, a member of each of the audit committee, nomination committee, remuneration committee and environmental, social and governance committee of the Company on 24 August 2022.

上表所示獨立非執行董事之酬金 乃與彼等擔任本公司董事而提供 之服務有關。

- 附註1: 於二零二二年一月二十三日· 前行政總裁及執行董事李誠 先生身故。
- 附註2: 王正通先生自二零二一年一月二十九日起辭任,而韋明鳳先生自二零二一年三月二十四日起獲委任為本公司的執行董事。
- 附註3: 身兼廣西汽車董事及/或高級管理層的董事或前董事的酬金乃由廣西汽車支付及承擔。
- 附註4: 李正先生於二零二二年八月 二十四日獲委任為本公司非 執行董事、審核委員會、提名 委員會、薪酬委員會及環境、 社會及管治委員會成員。

FOR THE YEAR ENDED 31 DECEMBER 2022 截至二零二二年十二月三十一日止年度

### 9. EMPLOYEES' EMOLUMENTS

### (a) Five highest paid individuals

Of the five individuals with the highest emoluments in the Group, none (2021: one) was the director and also the chief executive officer of the Company whose emolument is included in the disclosure in note 8 above. The emoluments of the remaining five (2021: four) individuals who were senior management of the Group, are as follows:

### 9. 僱員酬金

### (a) 五名最高薪人士

本集團五名最高薪人士中並無(二零二一年:一名)本公司董事及行政總裁,其酬金已載於上文附註8之披露資料內。餘下五名(二零二一年:四名)人士(均為本集團高級管理層)之酬金如下:

		2022 二零二二年 <i>RMB'000</i> 人民幣千元	2021 二零二一年 <i>RMB'000</i> 人民幣千元
Salaries and other benefits	薪金及其他福利	4,627	3,460
Bonus	花紅	-	131
Contributions to retirement	退休福利計劃供款		
benefit schemes		55	326
Equity settled share-based	以權益結算以股份為基礎		
payment transaction	的付款交易	229	2
Total emoluments	酬金總額	4,911	3,919

The emoluments of the above highest paid employees who are not the directors of the Company were within the following bands:

前述並非本公司董事的最高薪酬 僱員薪酬介乎:

### 綜合財務報表附註

FOR THE YEAR ENDED 31 DECEMBER 2022 截至二零二二年十二月三十一日止年度

### 9. EMPLOYEES' EMOLUMENTS (Continued)

### 9. 僱員酬金(續)

### (a) Five highest paid individuals (Continued)

### (a) 五名最高薪人士(續)

		2022 二零二二年 Number of employees 僱員人數	2021 二零二一年 Number of employees 僱員人數
Nil to Hong Kong dollar ("HKD") 1,000,000	零至1,000,000港元 (「港元」)	4	3
HKD1,000,001 to HKD1,500,000	1,000,001港元至 1,500,000港元	1	_
HKD1,500,001 to HKD2,000,000	1,500,001港元至 2,000,000港元	_	1
		5	4

No emoluments were paid by the Group to the directors of the Company or the above individuals as an inducement to join or upon joining the Group or as compensation for loss of office. None of the directors waived any emoluments during the years ended 31 December 2022 and 2021.

本集團並無向本公司董事或上述 人士支付任何酬金,作為加入本集 團或加入本集團後之聘金或作為 離職賠償。截至二零二二年及二零 二一年十二月三十一日止年度,概 無董事放棄任何酬金。

#### 10. DIVIDEND

#### 10. 股息

		2022 二零二二年 <i>RMB'000</i> 人民幣千元	2021 二零二一年 <i>RMB'000</i> 人 <i>民幣千元</i>
Dividends recognized as distribution during the year:	確認為年內分派之股息:		
2021 Final dividend of HKD0.3 cents (2021: 2020 final dividend of	二零二一年末期股息每股 0.3港仙(二零二一年:		
HKD0.3cents) per share	二零二零年末期股息		
	0.3港仙)	8,451	8,096

Subsequent to the end of the reporting period, a final dividend of HKD0.3 cent per share amounting to approximately HKD9,894,000 (or equivalent to RMB8,451,000) in respect of the year ended 31 December 2022 has been proposed by the directors and is subject to approval by the shareholders in the forthcoming annual general meeting.

於報告期末後,董事建議就截至二零二二年十二月三十一日止年度宣派末期股息每股0.3港仙,合共約9,894,000港元(或相當於人民幣8,451,000元),惟須待股東於應屆股東週年大會批准後方可作實。

FOR THE YEAR ENDED 31 DECEMBER 2022 截至二零二二年十二月三十一日止年度

### 11. PROFIT (LOSS) PER SHARE

### (a) Basic profit (loss) per share

The calculation of basic profit (loss) per share is based on the profit (loss) attributable to ordinary equity shareholders of the Company of RMB22,611,000 (2021: RMB24,148,000) and the weighted average of 3,298,161,000 ordinary shares (2021: 3,278,610,000 shares) in issue during the year, calculated as follows:

### 11. 每股溢利(虧損)

### (a) 每股基本溢利(虧損)

每股基本溢利(虧損)乃按本公司權益股東應佔溢利人民幣22,611,000元(二零二一年:本公司權益股東應佔虧損人民幣24,148,000元)及於年內已發行普通股加權平均數3,298,161,000股(二零二一年:3,278,610,000股)計算如下:

		2022 二零二二年 '000 千股	2021 二零二一年 '000 千股
Weighted average number of	普通股加權平均數		
ordinary shares			
Issued ordinary shares at  1 January	於一月一日發行的普通股	3,298,161	3,075,161
Effect of top-up placing and subscription exercise	先舊後新配售及認購行動 之影響(附註30(ii))		
(note 30(ii))	, , , , , , , , , , , , , , , , , , , ,	_	203,449
Weighted average number	於十二月三十一日普通股		
of ordinary shares at	加權平均數		
31 December		3,298,161	3,278,610

### (b) Diluted profit (loss) per share

There were no dilutive potential ordinary shares during each of the year ended 31 December 2022 and 2021, and therefore, diluted profit (loss) per share is the same as the basic profit (loss) per share.

#### (b) 每股攤薄溢利(虧損)

截至二零二二年及二零二一年十二月三十一日止年度概無任何潛在攤薄普通股,故每股攤薄溢利(虧損)等於每股基本溢利(虧損)。

### 綜合財務報表附註

FOR THE YEAR ENDED 31 DECEMBER 2022 截至二零二二年十二月三十一日止年度

### 12. PROPERTY, PLANT AND EQUIPMENT

### 12. 物業、廠房及設備

		Buildings 樓宇 RMB'000 人民幣千元	Leasehold improvements 租賃物業裝修 RMB'000 人民幣千元	Plant and machinery 廠房及機器 RMB'000 人民幣千元	Furniture, fixtures and equipment 傢俬、裝置 及設備 RMB'000 人民幣千元	Computers 電腦 <i>RMB'000</i> 人民幣千元	Transmission system and equipment 傳動系統 及設備 RMB'000 人民幣千元	Construction in progress 在建工程 RMB'000 人民幣千元	Total <b>合計</b> <i>RMB'000</i> 人民幣千元
AT COST	按成本值								
At 1 January 2021	於二零二一年一月一日	1,206,380	1,227	2,194,784	1,159,480	181,965	220,533	486,753	5,451,122
Exchange adjustments	匯兑調整	-	(15)	-	(18)	(9)	-	-	(42)
Additions	添置	3,744	-	(15,878)	62,751	20,099	523	358,887	430,126
Disposals	出售	(7,064)	-	(136,046)	(40,692)	(7,118)	(2,764)	(30,215)	(223,899)
Transfer	轉撥	140,184	-	246,981	171,793	8,627	12,795	(580,380)	-
Transfer to investment properties	轉撥至投資物業	(133,205)	-	-	-	-	-	-	(133,205)
Transfer from investment	從投資物業轉撥								
properties		29,616	-	-	-	-	_	-	29,616
At 31 December 2021	於二零二一年	1.000 /55	4.040	2 200 244	1 050 044	000 574	004 007	005.045	F FF0 740
	年十二月三十一日	1,239,655	1,212	2,289,841	1,353,314	203,564	231,087	235,045	5,553,718
Exchange adjustments	匯兑調整	(40)	(8)	(12)	(13)	(4)	(20)	-	(97)
Additions	添置	5,406	445	26,063	17,412	9,779	28,298	202,486	289,889
Disposals	出售	(289)	-	(42,240)	(119,692)	(27,314)	(5,579)	-	(195,114)
Transfer	轉撥	11,099	-	79,113	90,749	4,025	15,192	(200,178)	-
Transfer to investment properties Transfer from investment	轉撥至投資物業 從投資物業轉撥	(14,004)	-	-	-	-	-	-	(14,004)
properties	<b>延</b> 汉貝彻木特放	20,935	_	_	_	_	_	_	20,935
At 31 December 2022	於二零二二年								
71.01 200011201 2022	+二月三十一日	1,262,762	1,649	2,352,765	1,341,770	190,050	268,978	237,353	5,655,327
ACCUMULATED DEPRECIATION	累計折舊和減值								
AND IMPAIRMENT									
At 1 January 2021	於二零二一年一月一日	379,080	777	994,651	547,488	122,539	118,939	-	2,163,474
Exchange adjustments	匯兑調整	-	(9)	-	(1)	(8)	-	-	(18)
Depreciation for the year	年內折舊	43,134	338	134,724	106,460	31,901	14,272	-	330,829
Eliminated on disposals	出售時抵銷	(1,600)	-	(36,488)	(26,139)	(6,809)	(2,481)	-	(73,517)
Elimination on transfer to	轉撥至投資物業時抵銷								
investment properties		(16,705)	-	-	-	-		-	(16,705)
At 31 December 2021	於二零二一年 十二月三十一日	402.000	1 10/	1 002 007	427.000	147 (22	120 720		2 404 042
5.1		403,909	1,106	1,092,887	627,808	147,623	130,730		2,404,063
Exchange adjustments	匯兑調整	35	6	11	6	2	13	-	73
Depreciation for the year	年內折舊	37,219	266	198,327	100,994	5,963	38,740	-	381,509
Eliminated on disposals	出售時抵銷	(255)	-	(12,229)	(37,573)	(7,106)	(2,943)	-	(60,106)
Impairment loss recognized in profit or loss	於損益確認的減值虧損	10,260	_	10,938	490	152	160	_	22,000
Elimination on transfer to	轉撥至投資物業時抵銷								
investment properties		(2,623)	-	-	-	-	-	-	(2,623)
At 31 December 2022	於二零二二年								
	十二月三十一日	448,545	1,378	1,289,934	691,725	146,634	166,700	-	2,744,916
CARRYING VALUE	賬面值								
At 31 December 2022	於二零二二年 十二月三十一日	814,217	271	1,062,831	650,045	43,416	102,278	237,353	2,910,411
At 21 December 2021		014,217	2/1	1,002,001	030,043	75,710	102,210	201,000	4,710,411
At 31 December 2021	於二零二一年 十二月三十一日								

FOR THE YEAR ENDED 31 DECEMBER 2022 截至二零二二年十二月三十一日止年度

### 12. PROPERTY, PLANT AND EQUIPMENT

(Continued)

During the year ended 31 December 2022, the Group received government subsidy of RMB27,831,000 (2021: RMB22,486,000) as a result of its expansion of production capacity. The subsidy was deducted from the costs of relevant items of property, plant and equipment.

The Group leases out machinery and other property (mainly warehouses which are classified as buildings) under operating leases with rentals payable monthly. The leases run for a period of less than 3 years. None of the leases includes variable lease payments.

The carrying amount of property, plant and equipment have been allocated to following units of groups of CGUs:

### 12. 物業、廠房及設備(續)

截至二零二二年十二月三十一日止年度,本集團因擴大產能而收取政府補貼人民幣27,831,000元(二零二一年:人民幣22,486,000元)。有關補貼自相關物業、廠房及設備項目成本中扣除。

本集團根據經營租賃出租機器及其他物業(主要為分類為樓宇的倉庫),並應按 月繳納租金。租賃經營的期限為三年以內。概無租賃包含可變租賃付款。

物業、廠房及設備之賬面金額已分配至下列現金產生單位組合:

		2022 二零二二年 <i>RMB'000</i> 人民幣千元	2021 二零二一年 <i>RMB'000</i> 人民幣千元
Vehicles' power supply systems ("Unit A") Automotive components and other industrial services ("Unit B"):	汽車動力系統 (「單位A」) 汽車零部件及其他工業 服務(「單位B」):	614,562	613,519
— in the PRC operations	一於中國營運	2,163,967	2,299,166
— in Indonesia operations  Commercial vehicles assembly	<ul><li>─ 於印尼營運</li><li>商用整車(「單位 C」)</li></ul>	47,816	53,826
("Unit C")	向用董平((平位())	348,771	425,849
Less: impairment	減:減值	(264,705)	(242,705)
		2,910,411	3,149,655

In view of the losses incurred by the Group over the past few years, the management of the Group has identified certain property, plant and equipment has an indication of impairment loss. For the purposes of impairment assessment, the management of the Group estimated the recoverable amounts for property, plant and equipment that has indication of impairment loss with carrying amounts of RMB614,562,000, RMB2,163,967,000, RMB47,816,000, and RMB348,771,000 that have been allocated to Unit A, Unit B in the PRC operations, Unit B in Indonesia operations and Unit C, respectively (2021: RMB613,519,000, RMB2,299,166,000, RMB53,826,000, and RMB425,849,000 for Unit A, Unit B in the PRC operations, Unit B in Indonesia operations and Unit C, respectively). The basis of the recoverable amounts of these property, plant and equipment and their principal underlying assumptions are summarized below.

鑑於本集團過去數年蒙受虧損,本集團 管理層已識別出若干物業、廠房及設備 存在減值虧損跡象。就減值評估而言, 本集團管理層已估計存在減值虧損跡象 之物業、廠房及設備之可收回金額,其 中分配至單位A、單位B(於中國營運)、 單位B(於印尼營運)及單位C之賬面值 分別為人民幣614,562,000元、人民幣 2,163,967,000元、人民幣47,816,000元 及人民幣348,771,000元(二零二一年: 單位A、單位B(於中國營運)、單位B(於 印尼營運)及單位C分別為人民幣 613,519,000元、人民幣2,299,166,000 元、人民幣53,826,000元及人民幣 425.849.000元)。該等物業、廠房及設 備可收回金額之基準及其主要相關假設 概述如下。

### 綜合財務報表附註

FOR THE YEAR ENDED 31 DECEMBER 2022 截至二零二二年十二月三十一日止年度

### 12. PROPERTY, PLANT AND EQUIPMENT

(Continued)

The estimation of recoverable amounts was based on the value in use of CGUs to which the property, plant and equipment belong. The value in use calculations use cash flow projections based on financial budgets approved by the management covering an eight to ten years period, and discount rates of 12.34%, 13.02%, 16.03% and 13.87% for Unit A, Unit B in the PRC operations, Unit B in Indonesia operations and Unit C, respectively (2021: 12.42%, 13.52%, 16.00% and 13.73% for Unit A, Unit B in the PRC operations, Unit B in Indonesia operations and Unit C, respectively), determined using Capital Asset Pricing Model. The value in use calculations were carried out by an independent valuer. The cash flows for the next five years are extrapolated using sales growth rate of 3%, 3% to 14%, -10% to 11% and 3% for Unit A, Unit B in the PRC operations, Unit B in Indonesia operations and Unit C, respectively (2021: 3% to 5%, 3% to 8%, 5% to 10% and 3% to 11% for Unit A, Unit B in the PRC operations, Unit B in Indonesia operations and Unit C, respectively) per annum, while cash flows beyond the five-year period are all using a 3% or 5% (2021: 3% or 5%) sales growth rate. These sales growth rates are based on the Group's budget, future business plan and the forecasts of the relevant industries and do not exceed the average long-term sales growth rate for the relevant industries. Other key assumptions for the value in use calculations included gross profit margins estimated based on the units' historical performance and management's expectation of the market development.

Base on the result of the assessment, the management of the Group determined that the recoverable amount of Unit C is lower than its carrying amount. Based on the value in use calculation, impairment of RMB22,000,000 has been recognised against the carrying amount of property, plant and equipment on Unit C (2021: Nil). For Unit A and Unit B, the management believes that any reasonably possible change in any of these assumption would not cause the recoverable amount of Unit A and Unit B to fall below its respective carrying amount.

### 12. 物業、廠房及設備(續)

可收回金額的估計是基於物業,廠房及 設備所屬的現金產生單位的使用價值。 該計算方法使用按管理層所批准涵蓋八 至十年期間之財政預算計算之預計現金 流量及使用資本資產定價模型釐定之單 位A、單位B(於中國營運)、單位B(於 印尼營運)及單位C分別為12.34%、 13.02%、16.03%和13.87%(二零二-年:單位A、單位B(於中國營運)、單位 B(於印尼營運)及單位C分別為 12.42%、13.52%、16.00%和13.73%)之 貼現率計算。使用價值計算乃由獨立估 值師執行。單位A、單位B(於中國營 運)、單位B(於印尼營運)及單位C之 後五年之現金流量分別以每年3%、3% 至14%、-10%至11%和3%(二零二一年: 單位A、單位B(於中國營運)、單位B(於 印尼營運)及單位C分別以3%至5%、3% 至8%、5%至10%和3%至11%)之銷售增 長率推斷,而五年期間後之現金流量則 均使用3%或5%(二零二一年:3%或5%) 銷售增長率推斷。該等銷售增長率以本 集團的預算、未來業務計劃和相關行業 增長預測為基準,並不超過相關行業之 平均長期銷售增長率。使用價值計算方 法之其他主要假設包括毛利率,有關估 計乃按單位過往表現及管理層對市場發 展之預測作出。

基於評估結果,本集團管理層認為C單位之可收回金額低於其賬面值。根據使用價值計算,單位C之物業、廠房及設備之賬面值確認減值人民幣22,000,000元(二零二一年:零)。就單位A和B而言,管理層認為,任何該等假設之任何合理可能變動將不會導致單位A和單位B之可收回金額低於其賬面值。

FOR THE YEAR ENDED 31 DECEMBER 2022 截至二零二二年十二月三十一日止年度

### 13. RIGHT-OF-USE ASSETS

### 13. 使用權資產

		Leasehold lands 租賃土地 RMB'000 人民幣千元	Buildings 樓宇 RMB'000 人民幣千元	Equipment 設備 RMB'000 人民幣千元	Total 總計 RMB'000 人民幣千元
Net book value:		)(E(II)   )U	7(2(1) 1 76	/(E(II)   /U	/( ) / / / / / / / / / / / / / / / / / /
As at 31 December 2020	於二零二零年				
and 1 January 2021	十二月三十一日及				
ana : 0anaa.y 202.	二零二一年一月一日	246,449	41,880	_	288,329
Additions	添置	_	10,367	_	10,367
Transfer from investment	轉撥自投資物業				
properties		16,289	-	-	16,289
Depreciation change for	年內折舊變化				
the year		(7,927)	(41,706)	-	(49,633)
Disposals	出售	(5,431)	-	-	(5,431)
Transfer to investment	轉撥至投資物業	(40,440)			(10.110)
properties		(40,419)	_	_	(40,419)
As at 31 December 2021	於二零二一年				
and 1 January 2022	十二月三十一日及	000.074	40 544		040 500
A 1 1111	二零二二年一月一日	208,961	10,541	40.500	219,502
Additions	添置	_	92,978	13,520	106,498
Transfer from investment properties	轉撥自投資物業	4,664	_	_	4,664
Depreciation change for	年內折舊變化	4,004			4,004
the year		(8,774)	(38,831)	(6,760)	(54,365)
Transfer to investment	轉撥至投資物業	(=1:-1)	()	(-10)	(/)
properties		(3,760)	_	_	(3,760)
As at 31 December 2022	於二零二二年				
	十二月三十一日	201,091	64,688	6,760	272,539

		2022 二零二二年 <i>RMB'000</i> 人民幣千元	2021 二零二一年 <i>RMB'000</i> 人民幣千元
Expense relating to low-value assets (note)	有關低價值資產的開支 <i>(附註)</i>	107	_
Total cash outflow for leases	租賃現金流出總額	(31,618)	(43,823)

Note: The Group applies the recognition exemption of right-of-use assets for lease of low-value assets. Lease payments on leases of low value assets are recognized as expense on a straight-line basis over the lease term.

附註: 本集團對低價值資產租賃應用使用 權資產確認豁免。低價值資產租賃的 租賃付款按直線基準於租期內確認 為開支。

### 綜合財務報表附註

FOR THE YEAR ENDED 31 DECEMBER 2022 截至二零二二年十二月三十一日止年度

### 13. RIGHT-OF-USE ASSETS (Continued)

Leasehold lands and buildings are depreciated on a straight-line basis over the term of the leases.

For both years, the Group leases leasehold lands and buildings for its operations. Lease contracts are entered into for fixed term of 12 months to 5 years for buildings, and 45 to 50 years for leasehold lands. Lease terms are negotiated on an individual basis and contain a wide range of different terms and conditions. In determining the lease term and assessing the length of the non-cancellable period, the Group applies the definition of a contract and determines the period for which the contract is enforceable.

### 13. 使用權資產(續)

租賃土地及樓宇以直線法於租期內進行折舊。

於兩個年度,本集團租賃土地和樓宇用 於營運。樓宇租賃合約以12個月至5年的 固定租期訂立,而租賃土地的租賃合約 則為45至50年。租賃條款乃在個別基礎 上磋商,包括各種不同條款及條件。於 釐定租賃期及評估不可撤銷期的年期時, 本集團應用合約的定義並釐定合約可強 制執行之期間。

### 14. INVESTMENT PROPERTIES

### 14. 投資物業

		RMB'000 人民幣千元
FAIR VALUE	公平值	
At 1 January 2021	於二零二一年一月一日	353,899
Transfer from property, plant and equipment and	轉撥自物業、廠房及設備以及	
right-of-use assets, net	使用權資產(淨額)	111,014
Exchange adjustments	匯兑調整	(277)
Decrease in fair value recognized in profit or loss	於損益確認之公平值減少	(12,543)
At 31 December 2021 and 1 January 2022	於二零二一年十二月三十一日	
	及二零二二年一月一日	452,093
Transfer to property, plant and equipment and	轉撥至物業、廠房及設備以及	
right-of-use assets, net	使用權資產(淨額)	(10,458)
Disposal of investment properties	出售投資物業	(5,560)
Increase in fair value recognized in other	在其他全面收益中確認之	
comprehensive income	公平值增加	7,128
Decrease in fair value recognized in profit or loss	於損益確認之公平值減少	(1,745)
Exchange adjustments	匯兑調整	457
At 31 December 2022	於二零二二年十二月三十一日	441,915

		2022 二零二二年 <i>RMB'000</i> 人民幣千元	2021 二零二一年 <i>RMB'000</i> 人民幣千元
Investment properties located in: Mainland China Hong Kong	位於以下地方的投資物業:中國大陸 香港	437,300 4,615	442,200 9,893

FOR THE YEAR ENDED 31 DECEMBER 2022 截至二零二二年十二月三十一日止年度

### 14. INVESTMENT PROPERTIES (Continued)

notes:

(i) All of the Group's investment property interests held to earn rentals or for capital appreciation purposes are measured using the fair value model and are classified and accounted for as investment properties. The Group's investment properties are situated in Hong Kong and the Mainland China, and held under medium-term lease

The Group leases out industrial and residential properties under operating leases with rentals payable monthly. The leases typically run for an initial period of 2 to 5 years.

The Group is not exposed to foreign currency risk as a result of the lease arrangements, as all leases are denominated in the respective functional currencies of the Group entities. The lease contracts do not contain residual value guarantee and/or lessee's option to purchase the property at the end of lease term.

(ii) The fair value of the Group's investment properties as at 31 December 2022 and 31 December 2021 has been arrived at on the basis of a valuation carried out on the respective dates by Jones Lang LaSalle, an independent qualified professional valuer not connected to the Group.

For the investment properties in Hong Kong, the valuation was arrived at by reference to market evidence of transaction prices for similar properties in the similar locations and conditions. There has been no change from the valuation technique used for the investment properties situated in Hong Kong in prior year. For the investment properties in the Mainland China, the valuation was made with reference to depreciated replacement cost approach.

In estimating the fair value of the properties, the highest and best use of the properties is their current use.

One of the key inputs used in valuing the investment properties in Hong Kong was the price per square feet. For the investment properties situated in Hong Kong, they ranged from RMB3,896 to RMB6,895 (2021: RMB3,026 to RMB6,420). A slight increase in the price per square feet used would results in significant increase in fair value adjustment of the respective investment properties and vice versa.

### 14. 投資物業(續)

#### 附註:

(i) 本集團持有以賺取租金或作資本增值 目的之所有投資物業權益均採用公平 值模式計量,並分類及入賬列作投資 物業。本集團投資物業均位於香港及 中國大陸,以中期租約持有。

本集團根據經營租賃租出工業及住宅物業,租金按月支付。租賃通常初期為期兩年至五年。

由於所有租賃均以集團實體各自的功能貨幣計值,故本集團並無因租賃安排而承受外幣風險。租賃合約不包含剩餘價值擔保及/或承租人在租期結束時購買物業之選擇權。

(ii) 本集團投資物業於二零二二年十二月 三十一日及二零二一年十二月三十一 日之公平值·乃按與本集團並無關連 之獨立專業合資格估值師仲量聯行公 司於相關日期所進行之估值而得出。

就香港投資物業而言,估值乃參考類似位置及條件下類似物業交易價格的市場憑證而得出。香港投資物業所用估值技術相比去年並無任何變動。就中國大陸投資物業而言,估值乃參考重置成本法作出。

於估計物業公平值時,物業的最高及最佳用途為其現時用途。

評估香港投資物業所用其中一項主要輸入數據為每平方英呎價格。就位於香港的投資物業而言,介乎人民幣3,896元至人民幣6,895元(二零二一年:人民幣3,026元至人民幣6,420元)。所用每平方英呎價格微升會導致各投資物業公平值調整大幅上升,反之亦然。

### 綜合財務報表附註

FOR THE YEAR ENDED 31 DECEMBER 2022 截至二零二二年十二月三十一日止年度

### 14. INVESTMENT PROPERTIES (Continued)

14. 投資物業(續)

附註:(續)

(ii) (Continued)

notes: (Continued)

(ii) (續)

For the investment properties situated in the Mainland China, details of significant unobservable input are as follows:

就位於中國大陸的投資物業而言,重 大不可觀察輸入數據詳情如下:

	Range of	Dalatianship of unabassusable
Unobservable inputs 不可觀察輸入數據	unobservable inputs 不可觀察輸入 數據範圍	Relationship of unobservable inputs to fair value 不可觀察輸入數據 與公平值的關係
Construction cost per square meter  — Based on the type of building structure and taking into account market data on current construction costs for similar properties located in nearby cities	From RMB1,007 to RMB2,771	The higher the construction cost per square meter, the higher-the fair value
每平方米建築成本 一根據樓宇結構類型並計及位於鄰近城市之類似 物業目前建築成本之市場資料	人民幣1,007元至 人民幣2,771元	每平方米建築成本越高,公平值 越高
Economic life of buildings  — Taking into account the estimated useful life of buildings depending on the building structure	Over the remaining lease terms	The longer the useful life, the higher the fair value
樓宇經濟年期 一計及根據樓宇結構類型之樓宇估計可使用年期	剩餘租期內	可使用年期越長,公平值越高
The fair value hierarchy of the Group's investme properties as at 31 December 2022 are categoriz as Level 3.		於二零二二年十二月三十一日·本身 團投資物業之公平值級別為第三級。
There were no transfers into or out of Level 3 duri	ing	年內,概無第三級轉入或轉出。

### 15. INTERESTS IN ASSOCIATES/AMOUNT DUE TO AN ASSOCIATE

### 15. 於聯營公司之權益/應付一間 聯營公司款項

Interests in associates

於聯營公司之權益

		2022 二零二二年 <i>RMB'000</i> 人民幣千元	2021 二零二一年 <i>RMB'000</i> 人民幣千元
Cost of unlisted investments in associates Share of post-acquisition loss and	聯營公司之非上市投資 成本 應佔收購後虧損及其他	867,786	312,186
other comprehensive expense	全面開支	(13,560)	(11,014)
		854,226	301,172

FOR THE YEAR ENDED 31 DECEMBER 2022 截至二零二二年十二月三十一日止年度

### 15. INTERESTS IN ASSOCIATES/AMOUNT DUE TO AN ASSOCIATE (Continued)

### 15. 於聯營公司之權益/應付一間 聯營公司款項(續)

Interests in associates (Continued)

於聯營公司之權益(續)

Details of the Group's associates at the end of the reporting period are as follows:

於報告期末,本集團之聯營公司詳情如下:

Name of entity 實體名稱	Country of establishment/ operation 成立/營運 所在國家	Propor ownershi held by tl 本集團所 權益	p interest ne Group 持擁有權	voting ri	rtion of ghts held Group 表決權比例	Principal activities 主要業務
		2022 二零二二年	2021 二零二一年	2022 二零二二年	2021 二零二一年	
Faurecia (Liuzhou) Automotive Seating Co., Limited ("FL Seating")	The PRC	50% (note 1)	50% (note 1)	42.86%	42.86%	Manufacture and sale of accessories of motor vehicles
佛吉亞(柳州)汽車座椅有限公司 (「佛吉亞座椅」)	中國	50% <i>(附註1)</i>	50% <i>(附註1)</i>	42.86%	42.86%	製造及銷售汽車 配件
Faurecia (Liuzhou) Automotive Interior Systems Co., Limited ("FL Interior")	The PRC	50% (note 1)	50% (note 1)	40.00%	40.00%	Manufacture and sale of accessories of motor vehicles
佛吉亞(柳州)汽車內飾系統有限 公司(「佛吉亞內飾」)	中國	50% <i>(附註1)</i>	50% <i>(附註1)</i>	40.00%	40.00%	製造及銷售汽車 配件
Faurecia (Liuzhou) Emissions Control Technologies Co., Ltd. ("FL Emissions")	The PRC	50% (note 1)	50% (note 1)	40.00%	40.00%	Manufacture and sale of accessories of motor vehicles
佛吉亞(柳州)排氣控制技術有限 公司(「佛吉亞排氣」)	中國	50% <i>(附註1)</i>	50% <i>(附註1)</i>	40.00%	40.00%	製造及銷售汽車 配件
Liuzhou Leadrive Electronic Control Technology Co., Ltd. ("Liuzhou Leadrive")	The PRC	40%	40%	40.00%	40.00%	Manufacture and sale of accessories of motor vehicles
柳州臻驅電控科技有限公司 (「柳州臻驅」)	中國	40%	40%	40.00%	40.00%	製造及銷售汽車配件
Liuzhou Wuling New Energy Motors Company Limited ("Wuling New Energy")	The PRC	27.27% (note 2)	-	28.57%	-	Manufacture and sale of new energy vehicles
柳州五菱新能源汽车有限公司 (「五菱新能源」)	中國	27.27% <i>(附註2)</i>	-	28.57%	-	製造及銷售新能源汽車

### 綜合財務報表附註

FOR THE YEAR ENDED 31 DECEMBER 2022 截至二零二二年十二月三十一日止年度

### 15. INTERESTS IN ASSOCIATES/AMOUNT DUE TO AN ASSOCIATE (Continued)

#### **Interests in associates** (Continued)

Note 1: In accordance with the memorandum and articles of the entities, relevant activities of the entity requires consent with simple majority in the board of directors. The Group is able to appoint three out of seven directors, two out of five directors and two out of five directors in the board of the FL Seating, FL Interior and FL Emissions, respectively, thus the Group is only able to exercise significant influence in the entities. As a result, FL Seating, FL Interior and FL Emissions are accounted for as associates at the end of the reporting period.

Note 2: In accordance with the memorandum and articles, relevant activities of the entity requires consent with a half majority in the board of directors. The Group is able to appoint two out of seven directors, thus the Group is only able to exercise significant influence in Wuling New Energy. As a result, Wuling New Energy is accounted for as associates at the end of the reporting period.

### Summarized financial information of the Group's associates

The associates are accounted for using the equity method in the consolidated financial statements.

### 15. 於聯營公司之權益/應付一間 聯營公司款項(續)

#### 於聯營公司之權益(續)

附註1: 根據該等實體的大綱及細則,該等實體的相關活動需經董事會簡單多數票同意。本集團可分別委任佛吉亞座椅、佛吉亞內飾及佛吉亞排氣董事會七名董事中的三名、五名董事中的兩名及五名董事中的兩名,因此本集團僅能對該等實體行使重大影響力。因此,佛吉亞座椅、佛吉亞內飾及佛吉亞排氣均於報告期末入賬列為聯營公司。

附註2: 根據大綱及細則,該等實體的相關 活動需經董事會半數票同意。本集 團能夠委任七名董事中的兩名,因 此本集團僅能夠於五菱新能源行使 重大影響力。因此,五菱新能源於 報告期末入賬列作聯營公司。

### 本集團聯營公司財務資料概要

聯營公司乃於綜合財務報表使用權益法 入賬。

FOR THE YEAR ENDED 31 DECEMBER 2022 截至二零二二年十二月三十一日止年度

### 15. INTERESTS IN ASSOCIATES/AMOUNT DUE TO AN ASSOCIATE (Continued)

### 15. 於聯營公司之權益/應付一間聯營公司款項(續)

Summarized financial information of the Group's associates (Continued)

本集團聯營公司財務資料概要(續)

Summarized financial information in respect of the Group's associates are set out below.

本集團聯營公司財務資料概要載列如下。

				2022				202 二零二		
		FL Seating 佛吉亞座椅 <i>RMB'000</i> 人民幣千元	FL Interior 佛吉亞內飾 <i>RMB'000</i> 人民幣千元	FL Emissions 佛吉亞排氣 RMB'000 人民幣千元	Liuzhou Leadrive 柳州臻驅 <i>RMB'000</i> 人民幣千元 (note i) (附註i)	Wuling New Energy 五菱新能源 RMB'000 人民幣千元 (note ii) (附註ii)	FL Seating 佛吉亞座椅 <i>RMB'000</i> 人民幣千元	FL Interior 佛吉亞內飾 <i>RMB'000</i> 人民幣千元	FL Emissions 佛吉亞排氣 <i>RMB'000</i> 人民幣千元	Liuzhou Leadrive 柳州臻驅 <i>RMB'000</i> 人 <i>民幣千元</i> (note i) (附註i)
Financial information of statement of profit or loss and other comprehensive income Revenue	<i>損益及其他全面收益報表之</i> <i>財務資料</i> 收入	309,412	367,590	460,512	115,740	465,561	265,607	416,047	631,285	9,411
Loss(profit) and total comprehensive (expense) income for the year	年內虧損(溢利)及全面(開支) 收益總額	(1,976)	19,130	2,342	(9,771)	(30,752)	(18,935)	3,388	4,319	(6,530)
Loss(profit) and total comprehensive (expense) income for the year attributable to the Group	本集團應佔年內虧損(溢利)及 全面(開支)收益總額	(988)	9,565	1,171	(3,908)	(8,386)	(9,468)	1,694	2,160	(912)
Dividends received from associates during the year	年內已收聯營公司之股息	-	-	-	-	-	-	-	-	-
Financial information of statement of financial position Non-current assets Current assets Current liabilities Non-current liabilities	財務狀況表之財務資料 非流動資產 流動資產 流動負債 非流動負債	48,539 265,432 (194,185) (1,636)	85,131 372,895 (222,108) (920)	66,314 216,028 (166,198)	38,467 147,966 (122,207)	1,633,856 1,745,213 (1,018,071) (346,762)	65,550 217,818 (141,100) (22,143)	121,382 393,333 (198,491) (356)	78,465 323,712 (288,344) (31)	42,688 52,210 (20,465)
Net assets of the associates	聯營公司之淨資產	118,150	234,998	116,144	64,226	2,014,236	120,125	315,868	113,802	74,433
The above amounts of assets and liabilities include the following:  Cash and cash equivalents  Current financial liabilities (excluding trade and other payables and provisions)	上述資產及負債金額包括 下列各項: 現金及現金等價物 流動金融負債(不包括應付賬款 及其他應付款項及發備)	57,859	152,150	24,891	16,600	1,192,916	76,349	98,028	29,101	35,227
Reconciliation to the carrying amounts of interests in the associates:  Net assets attributable to the equity holders of the associates  Proportion of the Group's ownership interests in the associates	與聯營公司權益賬面值之 對賬: 聯營公司股權持有人應佔 資產淨值 本集團此聯營公司之擁有權 權益於例	118,150 50%	234,998	116,144 50%	64,226 40%	2,014,236	120,125	315,868 50%	113,802	74,433 40%
Net assets of interests in the associates attributable to	本集團應佔於聯營公司之	3370			.570	2.70	50/0	3070	3070	7070
the Group	權益淨資產	59,075	117,499	58,072	25,690	549,282	60,063	157,934	56,901	29,773
Fair value adjustment (note)	公平值調整(附註)	-	-	-	(3,324)	2,714	-	-	-	(3,499)
Goodwill	产量	-	-	-	-	45,218	-	-	-	-
Carrying amounts of the Group's interests in the associates	本集團於聯營公司權益 脹面值	59,075	117,499	58,072	22,366	597,214	60,063	157,934	56,901	26,274

### 綜合財務報表附註

FOR THE YEAR ENDED 31 DECEMBER 2022 截至二零二二年十二月三十一日止年度

### 15. INTERESTS IN ASSOCIATES/AMOUNT DUE TO AN ASSOCIATE (Continued)

### Summarized financial information of the Group's associates (Continued)

#### Notes:

- (i) During the year ended 31 December 2021, the Group lost control of Liuzhou Leadrive during the year and recognises any non-controlling investment retained at fair value on the date of loss of control.
- (ii) On 30 November 2022, the Company and Wuling Industrial completed the acquisition of 13.76% and 13.51% interests in Liuzhou Wuling New Energy Motors Company Limited respectively, through a capital increase agreement, pursuant to which (i) the Company made a cash contribution of RMB305,600,000 to Wuling New Energy and (ii) Wuling Industrial completed the capital contribution of RMB300,000,000 to Wuling New Energy by way of the injection of certain related assets and equipment at value of RMB84,866,000 and a cash contribution of RMB215,134,000.

#### Amount due to an associate

The balance was due to FL Interior, which was unsecured, interest-free and payable in five years.

### 16. INTERESTS IN JOINT VENTURES

### 15. 於聯營公司之權益/應付一間 聯營公司款項(續)

#### 本集團聯營公司財務資料概要(續)

### 附註:

- (i) 於截至二零二一年十二月三十一日止年度,本集團於年內失去柳州臻驅的控制權,並於失去控制權當日確認以公平值保留的任何非控股投資。
- (ii) 於二零二二年十一月三十日,本公司及五菱工業透過增資協議分別完成收購柳州五菱新能源汽車有限公司13.76%及13.51%權益,據此,(i)本公司向五菱新能源注資現金人民幣305,600,000元及(ii)五菱工業透過注資價值人民幣84,866,000元的若干相關資產及設備及現金注資人民幣215,134,000元完成向五菱新能源的注資人民幣300,000,000元。

#### 應付一間聯營公司款項

應付佛吉亞內飾之結餘為無抵押、免息及於五年內償還。

### 16. 於合營公司之權益

		2022 二零二二年 <i>RMB'000</i> 人民幣千元	2021 二零二一年 <i>RMB'000</i> 人民幣千元
Cost of unlisted investments in joint venture Share of post-acquisition loss and	於合營公司的非上市投資 成本 應佔收購後虧損及其他	243,469	243,469
other comprehensive expense	全面支出	(72,627)	(65,339)
Share of distributed profits Release upon disposal of a joint	應佔分派溢利 出售合營公司後解除	(3,500)	(3,500)
venture		(22,521)	_
Transfer to equity instrument at	轉撥至按公平值計入其他		
FVTOCI	全面收益的權益工具	(42,765)	
		102,056	174,630

FOR THE YEAR ENDED 31 DECEMBER 2022 截至二零二二年十二月三十一日止年度

### 16. INTERESTS IN JOINT VENTURES (Continued)

### 16. 於合營公司之權益(續)

Details of the Group's material joint ventures at the end of the reporting period are as follows:

於報告期末,本集團之重大合營公司詳 情如下:

Name of entity 實體名稱	Country of establishment/ operation 成立/營運 所在國家	ownershi held by t	tion of p interest he Group 持擁有權 比例	voting ri by the 本集[	rtion of ghts held Group 團所持 雚比例	Principal activities 主要活動
		2022 二零二二年	2021 二零二一年	2022 二零二二年	2021 二零二一年	
Liuzhou Lingte Power Technology Limited ("Liuzhou Lingte")	The PRC	19.93% (note ii)	30% (note i)	19.93% (note ii)	33% (note i)	Manufacture and sale of engines
柳州菱特動力科技有限公司 (「柳州菱特」)	中國	19.93% <i>(附註ii)</i>	30% <i>(附註i)</i>	19.93% <i>(附註ii)</i>	33% <i>(附註i)</i>	製造及銷售發動機
Liuzhou AAM Automotive Driveline Systems Co., Limited ("Liuzhou AAM")	The PRC	50% (note i)	50% (note i)	50% (note i)	50% (note i)	Manufacture and sale of automotive components
柳州美橋汽車傳動系統有限公司 (「柳州美橋」)	中國	50% <i>(附註i)</i>	50% <i>(附註i)</i>	50% <i>(附註i)</i>	50% <i>(附註i)</i>	製造及銷售汽車零部件

Notes:

附註:

(i)

- (i) The joint ventures are jointly controlled by the Group and other shareholders by virtue of contractual arrangements among shareholders which requires more than two-third shareholders' approval for major business decisions. Therefore, they are classified as joint ventures of the Group.
- 為其並非持作買賣。
- (ii) On 29 August 2022, the Group sold 10% of its equity in Liuzhou Lingte Power Technology Co., Ltd. ("Liuzhou Lingte") at the appraised value of RMB22,521,000. No material gain or loss on such disposal of equity in Liuzhou Lingte has been recognized. After that, the Group no longer has a joint control or material influence on Liuzhou Lingte. The directors of the Company have elected to designate the remaining interest in Liuzhou Lingte as equity instrument at FVTOCI as it is not held for trading.
- 於二零二二年八月二十九日,本集團 出售其於柳州菱特動力科技有限公 司(「柳州菱特」)的10%股權,估值為 人民幣22,521,000元。概無就出售柳 州菱特股權確認重大收益或虧損。此 後,本集團對柳州菱特不再有共同控 制或重大影響。本公司董事已選擇將 柳州菱特剩餘股權指定為按公平值 計入其他全面收入的權益工具,原因

之合營公司。

合營公司乃由本集團及其他股東按

股東間之協議安排共同控制,其主要

業務決策須經超過三分之二之股東

批准。因此,有關公司分類為本集團

### 綜合財務報表附註

FOR THE YEAR ENDED 31 DECEMBER 2022 截至二零二二年十二月三十一日止年度

### 16. INTERESTS IN JOINT VENTURES (Continued)

### Summarized financial information of material joint ventures

All of these joint ventures are accounted for using the equity method in the consolidated financial statements.

Summarized financial information in respect of the Group's material joint ventures is set out below.

### 16. 於合營公司之權益(續)

### 重大合營公司之財務資料概要

所有該等合營公司乃按權益法列賬計入 綜合財務報表。

有關本集團重大合營公司之財務資料概 要載列如下。

		2022 二零二二年 Liuzhou AAM 柳州美橋 <i>RMB'000</i> 人民幣千元	202 二零二 Liuzhou Lingte 柳州菱特 <i>RMB'000</i> 人民幣千元	
Financial information of statement of profit or loss and other comprehensive income	之財務資料	00.057	20.100	50.000
Revenue	收入	80,857	39,498	58,092
Loss and total comprehensive expense for the year	年內虧損及全面開支總額	(19,082)	(303)	(16,859)
Loss and total comprehensive expense for the year, attributable to the Group	本集團應佔年內虧損及 全面開支總額	(9,541)	(91)	(8,430)
Dividends received from joint ventures during the year	年內已收合營公司之股息	-		-
The above financial information include the following:	上述財務資料包括下列 各項:			
Depreciation and amortization Interest expenses Interest income	折舊及攤銷 利息開支 利息收入	(3,763) (868) 683	(9,992) (1,640) 76	(15,849) (1,544) 495

FOR THE YEAR ENDED 31 DECEMBER 2022 截至二零二二年十二月三十一日止年度

### 16. INTERESTS IN JOINT VENTURES (Continued)

### 16. 於合營公司之權益(續)

Summarized financial information of material joint ventures (Continued)

重大合營公司之財務資料概要(續)

		2022 二零二二年	2021 二零二-	-年
		ーマーーヤ Liuzhou AAM 柳州美橋 <i>RMB'000</i> 人民幣千元	一令一 Liuzhou Lingte 柳州菱特 <i>RMB'000</i> 人 <i>民幣千元</i>	Liuzhou AAM 柳州美橋 <i>RMB'000</i> 人民幣千元
Financial information of statement of financial position	財務狀況表之財務資料	775016 176	7124111 176	7(24)11 176
Non-current assets	非流動資產	59,270	196,096	54,938
Current assets	流動資產	80,005	117,200	113,865
Current liabilities	流動負債	(79,766)	(98,329)	(85,267)
Non-current liabilities	非流動負債	(3,951)	(12,791)	(8,896)
Net assets of the joint ventures	合營公司之淨資產	55,558	202,176	74,640
The above amounts of assets and liabilities include the following: Cash and cash equivalents Current financial liabilities (excluding trade and other	上述資產及負債金額包括 下列各項: 現金及現金等價物 流動金融負債(不包括應付 賬項及其他應付款項及	19,051	50,000	53,669
payables and provisions)  Non-current financial liabilities (excluding trade and other payables and provisions)	撥備) 非流動金融負債(不包括 應付賬項及其他應付 款項及撥備)	(23,433)	(24,000)	(39,503)
Reconciliation to the carrying amounts of interests in the joint ventures:  Net assets attributable to the equity holders of the joint	與合營公司權益賬面值之 對賬: 合營公司股權持有人應佔 資產淨值			
ventures  Less: Capital reserve not shared by the Group	減:本集團並無佔有份額 之資本儲備	55,558	202,176 (46,372)	74,640
Proportion of the Group's ownership interests in the joint ventures	本集團於合營公司之擁有權權益比例	50%	30%	50%
Net assets of interests in joint ventures attributable to the Group	本集團應佔合營公司權益 之資產淨值	27,779	64,540	37,320
Carrying amounts of the Group's interests in the joint ventures	本集團於合營公司之權益 之賬面值	27,779	64,540	37,320

### 綜合財務報表附註

FOR THE YEAR ENDED 31 DECEMBER 2022 截至二零二二年十二月三十一日止年度

### **16. INTERESTS IN JOINT VENTURES** (Continued)

### 16. 於合營公司之權益(續)

Aggregate information of joint ventures that are not individually material

個別非重大合營公司之匯總資料

		2022 二零二二年 <i>RMB'000</i> 人民幣千元	2021 二零二一年 <i>RMB'000</i> 人民幣千元
The Group's share of profit and total comprehensive income	本集團應佔溢利及全面 收益總額	5,753	6,478
Aggregate carrying amount of the Group's interests in joint ventures	本集團於合營公司之 權益之賬面總值	74,277	72,770

# 17. EQUITY INSTRUMENT AT FAIR VALUE THROUGH OTHER COMPREHENSIVE INCOME

### 17. 按公平值計入其他全面收入 之權益工具

		2022 二零二二年 <i>RMB'000</i> 人民幣千元	2021 二零二一年 <i>RMB'000</i> 人民幣千元
Unlisted investment: — Equity security	非上市投資:  一 權益證券	44,707	2,048

The above unlisted equity investment represents the Group's 0.18% (2021: 0.18%) and 19.93% (2021:Nil) equity interest in 福建新龍馬汽車股份有限公司 ("New Long Ma"), a private entity established in the PRC, which is engaged in manufacturing and trading of engine and related parts and Liuzhou Lingte, respectively. The directors of the Company have elected to designate these investments in equity instrument at FVTOCI as it is not held for trading.

上述非上市股本投資分別指本集團於福建新龍馬汽車股份有限公司(「新龍馬」,一間於中國成立從事製造及買賣發動機及相關部件的私人實體)之0.18%(二零二一年:0.18%)的股權及於柳州菱特之19.93%(二零二一年:無)的股權。因該等股權並非持作交易,因此本公司董事已選擇將該等權益工具投資指定為按公平值計入其他全面收益。

FOR THE YEAR ENDED 31 DECEMBER 2022 截至二零二二年十二月三十一日止年度

### 18. INVENTORIES

### 18. 存貨

		2022 二零二二年 <i>RMB'000</i> 人民幣千元	2021 二零二一年 <i>RMB'000</i> 人民幣千元
Raw materials	原材料	777,649	867,605
Work in progress	在製品	136,351	135,503
Finished goods	製成品	336,225	742,415
		1,250,225	1,745,523

During the year ended 31 December 2022, the cost of inventories recognized as an expense and included in "Cost of sales and services" in the consolidated statement of profit and loss and other comprehensive income amounted to RMB11,577,961,000 (2021: RMB13,171,658,000). Included in cost of inventories recognized as a loss of RMB1,295,000 is an allowances for inventories recognized during the year ended 31 December 2022. (2021: RMB25,548,000 reversed).

於截至二零二二年十二月三十一日止年度,確認為開支並計入綜合損益及其他全面收益表「銷售及服務成本」項目之存貨成本為人民幣11,577,961,000元(二零二一年:人民幣13,171,658,000元)。於截至二零二二年十二月三十一日止年度確認的存貨撥備計入確認為虧損的存貨成本人民幣1,295,000元(二零二一年:撥回人民幣25,548,000元)。

### 綜合財務報表附註

FOR THE YEAR ENDED 31 DECEMBER 2022 截至二零二二年十二月三十一日止年度

### 19. TRADE AND OTHER RECEIVABLES

### 19. 應收賬款及其他應收款項

		Notes 附註	2022 二零二二年 <i>RMB'000</i> 人民幣千元	2021 二零二一年 <i>RMB'000</i> 人 <i>民幣千元</i>
Trade receivables:  — SAIC-GM-Wuling Automobile Co., Limited ("SGMW")  — Guangxi Automobile Group (other than Wuling New Energy)  — Wuling New Energy  — Guangxi Weixiang Machinery Company Limited ("Guangxi Weixiang")  — Liuzhou AAM  — FL Seating  — FL Interior  — FL Emissions  — Liuzhou Leadrive	應收賬款:  一上汽通用五菱汽車股份有限公司(「上汽通用五菱汽車股份有限公司汽車集團(五菱新能源除外)  一五菱新能源 一廣西威翔機械有限公司(「廣西威树別」) 一柳州善亞西威納 一佛吉亞內排氣 一佛州臻驅	(a) (b) (d) (c) (c) (d) (d) (d)	1,111,305 40,761 57,308 4 1,271 3,732 13,020 2,096 28	1,519,940 36,464 - 7 10,942 16 10,661 10,861
— Third parties	一第三方	(d)	1,112,842	743,607
Less: Allowance for credit losses Subtotal	減:信貸虧損撥備		2,342,367 (78,486) 2,263,881	2,332,498 (58,075) 2,274,423
Other receivables	其他應收款項	(e)	72,753	39,082
Less: Allowance for credit losses	減:信貸虧損撥備	(9)	(770)	(2,250)
Subtotal	小計		71,983	36,832
Prepayments Value-added tax recoverable	預付款項 可收回增值税		139,514 5,823	277,045 76,309
Total trade and other receivables	應收賬款及其他應收款項總額		2,481,201	2,664,609

#### notes:

- (a) Guangxi Automobile has significant influence over SGMW
- (b) Being Guangxi Automobile and its subsidiaries and associates other than the Group and SGMW (collectively referred to as the "Guangxi Automobile Group").
- (c) Guangxi Weixiang and Liuzhou AAM are joint ventures of the Group.
- (d) Wuling New Energy, FL Seating, FL Interior, FL Emissions and Liuzhou Leadrive are associates of the Group.
- (e) Included in other receivables are amount due from Guangxi Automobile of RMB3,710,000 (2021: Nil). The amount is rebate compensation for purchasing automotive components (e.g. automotive bettery) from Guangxi Automobile.

The Group allows credit period of 30 days to 180 days for sales of goods to its trade customers.

#### 附註:

- (a) 廣西汽車對上汽通用五菱有重大影響 力。
- (b) 即廣西汽車以及其附屬公司及聯營公司(本集團及上汽通用五菱除外)(統稱「廣西汽車集團」)。
- (c) 廣西威翔及柳州美橋為本集團的合營 公司。
- (d) 五菱新能源、佛吉亞座椅、佛吉亞內 飾、佛吉亞排氣及柳州臻驅為本集團 之聯營公司。
- (e) 其他應收款項包括應收廣西汽車款項 人民幣3,710,000元(二零二一年: 零)。該金額為向廣西汽車購買汽車零 部件(如:汽車電池)的返利補償。

本集團就銷售貨物給予其貿易客戶30至 180日之信貸期。

FOR THE YEAR ENDED 31 DECEMBER 2022 截至二零二二年十二月三十一日止年度

### 19. TRADE AND OTHER RECEIVABLES (Continued)

# ivables are 應收賬表 000 (2021: 人民幣2

Included in the trade and other receivables are trade receivables of RMB2,263,881,000 (2021: RMB2,274,423,000) and an ageing analysis of trade receivables (net of allowance for credit losses) presented based on the invoice date is as follows:

應收賬款及其他應收款項包括應收賬項 人民幣2,263,881,000元(二零二一年: 人民幣2,274,423,000元),按發票日期 呈列之應收賬項(扣除信貸虧損撥備) 賬齡分析如下:

19. 應收賬款及其他應收款項(續)

		2022 二零二二年 <i>RMB'000</i> 人民幣千元	2021 二零二一年 <i>RMB'000</i> 人民幣千元
0-90 days	0至90日	2,114,644	2,102,850
91-180 days	91至180日	100,833	127,228
181-365 days	181至365日	39,780	38,530
Over 365 days	超過365日	8,624	5,815
		2,263,881	2,274,423

As at 31 December 2022, included in the Group's trade receivables balance are debtors with aggregate carrying amount of RMB77,638,000 (2021: RMB152,565,000) which are past due at the end of the reporting period. Out of the past due balances, RMB24,207,000 (2021: RMB109,177,000) has been past due 90 days or more and is not considered as in default since these balances could be recovered based on the repayment history and the current creditworthiness of these customers. The Group does not hold any collateral over these balances.

Details of impairment assessment of trade and other receivables for the year ended 31 December 2022 are set out in note 38(b).

於二零二二年十二月三十一日,本集團之應收賬項結餘中包括賬面總值為人民幣77,638,000元(二零二一年:人民幣152,565,000元)之於報告期末已逾期應收債項。於逾期結餘中,人民幣24,207,000元(二零二一年:人民幣109,177,000元)已逾期90日或以上,而基於該等客戶之還款記錄及目前之信用度,該等結餘仍可予收回後,故並無被視作拖欠。本集團並無就該等結餘持有任何抵押品。

截至二零二二年十二月三十一日止年度, 應收賬款及其他應收款項的減值評估詳 情載於附註38b)。

### 綜合財務報表附註

FOR THE YEAR ENDED 31 DECEMBER 2022 截至二零二二年十二月三十一日止年度

# 20. BILLS RECEIVABLE AT FAIR VALUE THROUGH OTHER COMPREHENSIVE INCOME

## 20. 按公平值計入其他全面收入 之應收票據

		2022 二零二二年 <i>RMB'000</i> 人民幣千元	2021 二零二一年 <i>RMB'000</i> 人民幣千元
Bills receivable (note i):  — SGMW  — Guangxi Automobile Group	應收票據(附註i): 一上汽通用五菱 一廣西汽車集團	892,443	38,004
(other than Wuling New Energy)	(五菱新能源除外)	2,763	1,923
— Wuling New Energy	— 五菱新能源	6,493	_
— Guangxi Weixiang	一廣西威翔	6,500	_
— Third parties	一 第三方	215,341	878,950
		1,123,540	918,877
Bills receivable discounted with	附追索權之已貼現應收票		
recourse (note ii)	據 <i>(附註ii)</i>	3,384,607	2,870,283
		4,508,147	3,789,160

notes:

附註:

- (i) Bills receivable represent bills received from customers to settle the trade receivables. The bills receivable are mainly bank acceptance bills with a primary maturity period of less than 180 days. The ageing analysis based on the date of receipt of bills from customers is as follow:
- (i) 應收票據指應向客戶收取以清償應收 賬款之票據。應收票據大多為主要到 期日少於180天的銀行承兑匯票。根據 收到客戶票據當日呈列之賬齡分析如 下:

		2022 二零二二年 <i>RMB'000</i> 人民幣千元	2021 二零二一年 <i>RMB'000</i> 人民幣千元
0-90 days 91-180 days 181-365 days	0至90日 91至180日 181至365日	747,938 375,503 99	836,462 81,922 493
		1,123,540	918,877

As 31 December 2022, the bills payable were secured by pledge of bills receivable with an aggregate carrying value of RMB646,860,000.

於二零二二年十二月三十一日,應付票據由賬面總值人民幣646,860,000元的應收票據質押擔保。

FOR THE YEAR ENDED 31 DECEMBER 2022 截至二零二二年十二月三十一日止年度

# 20. BILLS RECEIVABLE AT FAIR VALUE THROUGH OTHER COMPREHENSIVE INCOME (Continued)

notes: (Continued)

(ii) The amounts represent bills receivable discounted to banks or Guangxi Automobile with recourse with a primary maturity period of less than 180 days. The Group recognizes the full amount of the discount proceeds as liabilities as set out in note 27.

The ageing analysis based on the date of receipt of bills from customers is presented as follows:

### 20. 按公平值計入其他全面收入 之應收票據(續)

附註:(續)

(ii) 該金額指給予銀行或廣西汽車附追索權之已貼現應收票據·主要將於180日內到期。本集團如附註27所載將貼現所得款項全數確認為負債。

根據收到客戶票據當日呈列之賬齡分 析如下:

		2022 二零二二年 <i>RMB'000</i> 人民幣千元	2021 二零二一年 <i>RMB'000</i> 人 <i>民幣千元</i>
0–90 days 91–180 days 181–365 days	0至90日 91至180日 181至365日	1,493,382 1,891,225 -	1,562,138 1,288,925 19,220
		3,384,607	2,870,283

Details of impairment assessment of bills receivable at FVTOCI are set out in note 38(b).

按公平值計入其他全面收益之應收票據 之減值評估詳情載於附註38(b)。

### 21. TRANSFERS OF FINANCIAL ASSETS

The following are the Group's financial assets as at 31 December 2022 and 2021 that are transferred to banks or Guangxi Automobile by discounting those receivables on a full recourse basis. As the Group has not transferred the significant risks and rewards relating to these receivables, it continues to recognize the full carrying amount of the receivables and has recognized the cash received on the transfer as a secured borrowing. These financial assets are carried at fair value in the Group's consolidated statement of financial position.

### 21. 轉移金融資產

以下為本集團於二零二二年及二零二一年十二月三十一日之金融資產,透過按附全數追索權基準貼現該等應收款項向多家銀行或廣西汽車轉讓。由於本集團並無轉讓該等應收款項相關之重大風險及回報,其繼續全數確認應收款項之賬面值,並按有抵押借貸確認轉讓時收取之現金。此等金融資產按公平值於本集團綜合財務狀況表列賬。

### 綜合財務報表附註

FOR THE YEAR ENDED 31 DECEMBER 2022 截至二零二二年十二月三十一日止年度

### 21. TRANSFERS OF FINANCIAL ASSETS

### 21. 轉移金融資產(續)

(Continued)

Bills receivable discounted to banks or Guangxi Automobile with full recourse:

按附全數追索權基準向多家銀行或廣西 汽車貼現之應收票據:

		2022 二零二二年 <i>RMB'000</i> 人民幣千元	2021 二零二一年 <i>RMB'000</i> 人民幣千元
Fair value of transferred assets (note) Carrying amount of associated liabilities	轉讓資產的公平值(附註) 相關負債賬面值	3,384,607	2,870,283 (2,876,265)
Net position	淨頭寸	(11,390)	(5,982)

Note: The fair value of transferred assets as at 31 December 2022 included an accumulated fair value loss of RMB22,079,000 (2021: RMB20,913,000)

附註: 已轉讓資產於二零二二年十二月 三十一日之公平值包括累計公平值 虧損人民幣22,079,000元(二零二一 年:人民幣20,913,000元)。

### 22. PLEDGED BANK DEPOSITS/BANK BALANCES AND CASH

### 22. 已質押銀行存款/銀行結餘及 現金

The pledged bank deposits are used to secure the bills payable and short-term bank borrowings which are payable within one year. Accordingly, the pledged bank deposits are classified as current assets. Bank balances and cash comprise deposits with banks with the original maturity of three months or less and cash at bank and on hand.

已質押銀行存款乃用於為須於一年內償還之應付票據及短期銀行借貸作擔保。 因此,已質押銀行存款分類為流動資產。 銀行結餘及現金包括由原到期日為三個 月或以下之銀行存款及銀行及庫存現金。

The pledged bank deposits and bank balances carried interest rates as follows:

已質押銀行存款及銀行結餘按以下利率 計息:

	Fixed/variable 固息/浮息	2022 二零二二年	2021 二零二一年
Pledged deposits 已質押存款	Fixed/Variable 固息/浮息	0.25%-1.95%	0.30%-1.95%
Bank balances 銀行結餘	Fixed/Variable 固息/浮息	0.01%-5.55%	0.01%-3.75%

Details of impairment assessment of pledged bank deposits and bank balances are set out in note 38(b).

已質押銀行存款及銀行結餘的減值評估 詳情載於附註38(b)。

FOR THE YEAR ENDED 31 DECEMBER 2022 截至二零二二年十二月三十一日止年度

### 23. TRADE AND OTHER PAYABLES

### 23. 應付賬款及其他應付款項

		Notes 附註	2022 二零二二年 <i>RMB'000</i> 人民幣千元	2021 二零二一年 <i>RMB'000</i> 人 <i>民幣千元</i>
Trade and bills payables: — SGMW — Guangxi Automobile	應付賬款及應付票據: 一上汽通用五菱 一廣西汽車集團	(a)	151,899	77,959
Group			43,013	61,637
— FL Seating	一佛吉亞座椅		40,485	21,990
— FL Interior	一佛吉亞內飾		34,284	72,601
— FL Emissions	<ul><li>一佛吉亞排氣</li><li>一柳州臻驅</li></ul>		17,832 67,079	37,517
<ul><li>Liuzhou Leadrive</li><li>Other related parties</li></ul>	<ul><li>一 柳州 珠疊</li><li>一 其他關連方</li></ul>		7,176	- 8,386
Third parties	一第三方		5,811,682	6,138,016
·		-	6,173,450	6,418,106
Value added and other tax payables Accrued research and	增值税應付款項及其他 應付税項 應計研發開支		124,018	246,918
development expenses	//State(i) 13x / i3x		104,004	110,372
Accrued staff costs	應計員工成本		94,821	133,337
Deposits received from suppliers	收取供應商按金		63,765	54,611
Other payables	其他應付款項	(b)	99,472	386,874
Total trade and other payables	應付賬款及其他應付 款項總額		6,659,530	7,350,218

### 綜合財務報表附註

FOR THE YEAR ENDED 31 DECEMBER 2022 截至二零二二年十二月三十一日止年度

### 23. TRADE AND OTHER PAYABLES (Continued)

### 23. 應付賬款及其他應付款項(續)

Notes:

(a) An ageing analysis of trade and bills payables based on the invoice date is presented as follows: 附註:

(a) 按開票日期呈列之應付賬款及應付票 據賬齡分析如下:

### Trade payables

#### 應付賬項

		2022 二零二二年 <i>RMB'000</i> 人民幣千元	2021 二零二一年 <i>RMB'000</i> 人民幣千元
0 to 90 days	0至90日	2,347,911	2,606,733
91 to 180 days	91至180日	135,884	149,790
181 to 365 days	181至365日	180,263	288,639
Over 365 days	超過365日	179,077	245,364
		2,843,135	3,290,526

#### Bills payable

### 應付票據

		2022	2021
		二零二二年	二零二一年
		RMB'000	RMB'000
		人民幣千元	人民幣千元
0 to 90 days	0至90日	1,773,920	1,707,247
91 to 180 days	91至180日	1,556,395	1,420,333
		3,330,315	3,127,580

- (b) As at 31 December 2021, included in other payables are amount due to Guangxi Automobile of RMB11,398,000. The amount is non-trade nature, unsecured, interest free and repayable on demand. There is no such other payables as at 31 December 2022.
- (b) 於二零二一年十二月三十一日,其他應付款項包括應付廣西汽車款項人民幣11,398,000元。該筆款項為非貿易性質、無抵押、免息及須按要求償還。於二零二二年十二月三十一日無該等其他應付款項。

FOR THE YEAR ENDED 31 DECEMBER 2022 截至二零二二年十二月三十一日止年度

#### 24. CONTRACT LIABILITIES

#### 24. 合約負債

		Notes 附註	2022 二零二二年 <i>RMB'000</i> 人民幣千元	2021 二零二一年 <i>RMB'000</i> 人 <i>民幣千元</i>
Sales of engines	銷售發動機	(a)	11,573	12,391
Sales of specialized vehicles	銷售專用汽車	(a)	135,840	183,269
Use of technology knowhow	利用技術知識	(b)	8,006	9,472
			155,419	205,132
Current	即期		147,413	195,660
Non-current	非即期		8,006	9,472
			155,419	205,132

Contract liabilities, that are expected to be realised or settled within the Group's normal operating cycle, are presented as current based on the Group's earliest obligation to transfer goods or services to the customers.

Revenue of RMB195,660,000 (2021: RMB497,840,000) has been recognized in current year that was included in the contract liabilities balance at the beginning of the year.

notes:

- (a) The Group receives prepayments from customers when signing the sale and purchase agreements. This will give rise to contract liabilities at the execution of a contract, until the revenue is recognized on relevant contracts. The balance will be recognized as revenue for the year ending 31 December 2023 (2021: 31 December 2022).
- (b) The Group has granted New Long Ma right to access certain technology knowhow of the Group in certain designated regions or countries for 15 years since 2013 at a consideration of RMB22,000,000. The balance is recognized as other income over 15 years when New Long Ma has been granted the right to access certain technology knowhow of the Group. An amount of RMB1,466,000 (2021: RMB1,466,000) is recognized during the year ended 31 December 2022 which was included in the contract liability balance at the beginning of the year.

預期會於本集團之正常經營週期內變現 或清償之合約負債乃根據本集團向客戶 轉讓商品或服務之最早義務被呈列為即 期。

計入年初之合約負債結餘的人民幣 195,660,000元(二零二一年:人民幣 497,840,000元)已於本年度確認為收 入。

#### 附註:

- (a) 本集團於簽訂買賣協議時向客戶收取 預付款項。此舉將於簽立合約時產生 合約負債,直至確認相關合約之收入 為止。結餘將確認為截至二零二三年 十二月三十一日(二零二一年:二零 二二年十二月三十一日)止年度之收 入。
- (b) 本集團已授予新龍馬權利,以取得本 集團於若干指定地區或國家之若干技 術知識,自二零一三年起為期十五年, 代價為人民幣22,000,000元。該結餘於 新龍馬獲授權利以獲取本集團之若干 技術知識15年後被確認為其他收入。 截至二零二二年十二月三十一日止年 度已確認金額人民幣1,466,000元(二 零二一年:人民幣1,466,000元),該金 額已計入年初的合約負債結餘中。

#### 綜合財務報表附註

FOR THE YEAR ENDED 31 DECEMBER 2022 截至二零二二年十二月三十一日止年度

#### 25. LEASE LIABILITIES

#### 25. 租賃負債

		2022 二零二二年 <i>RMB'000</i> 人民幣千元	2021 二零二一年 <i>RMB'000</i> 人民幣千元
Lease liabilities payable:  Within 1 year	應付租賃負債: 一年以內	54,884	6,570
After 1 year but within 2 years  After 2 years but within 5 years	一年以上但不超過 兩年之期間內 兩年以上但不超過	33,330	2,140
Arter 2 years but within 5 years	五年之期間內	308	2,078
Less: Amount due for settlement with 3 12 months shown under current liabilities	減:流動負債項下12個月內 到期結算之款項	88,522 (54,884)	10,788
Amount due for settlement after 12 months shown under non-current liabilities	非流動負債項下12個月後 到期結算之款項	33,638	4,218

#### **26. PROVISION FOR WARRANTY**

#### 26. 保養撥備

		RMB'000 人民幣千元
At 31 December 2020	於二零二零年十二月三十一日	95,961
Additional provision in the year	本年度增提撥備	62,134
Utilization of provision	動用撥備	(63,072)
At 31 December 2021 and 1 January 2022	於二零二一年十二月三十一日及	
·	二零二二年一月一日	95,023
Additional provision in the year	本年度增提撥備	23,604
Utilization of provision	動用撥備	(31,475)
At 31 December 2022	於二零二二年十二月三十一日	87,152

The Group provides warranty of certain periods to its customers on engines and engines related parts, automotive components and accessories and specialized vehicles, under which any product defects are repaired or replaced. The amount of the provision for the warranty is estimated based on sales volumes and past experience of the level of repairs and returns. The estimation basis is reviewed on an ongoing basis and revised where appropriate.

本集團就發動機、發動機相關部件、汽車零部件及附件及專用汽車向其客戶提供若干期間之保養,期內任何瑕疵產品均包修或包換。保養撥備金額乃根據銷量及過往維修及退貨水準作出估計。估計基準持續作出檢討及在適當時候作出修訂。

FOR THE YEAR ENDED 31 DECEMBER 2022 截至二零二二年十二月三十一日止年度

# 27. BANK BORROWINGS/ADVANCES DRAWN ON BILLS RECEIVABLE DISCOUNTED WITH RECOURSE

#### 27. 銀行借貸/附追索權之已貼現 應收票據所提取墊款

		Notes 附註	2022 二零二二年 <i>RMB'000</i> 人民幣千元	2021 二零二一年 <i>RMB'000</i> 人民幣千元
Bank borrowings	銀行借貸		2,248,780	1,558,488
Analysis of bank borrowings: Secured Unsecured	銀行借貸分析: 有抵押 無抵押		173,236 2,075,544	26,017 1,532,471
			2,248,780	1,558,488
Less: Amounts due within 12 months shown under current liabilities	減:流動負債項下十二 個月內到期之款 項		(1,426,451)	(1,558,488)
Amounts shown under non-current liabilities	非流動負債項下之款項		822,329	_
Advances drawn on bills receivable discounted with recourse	附追索權之已貼現應收 票據所提取墊款	(i)	3,395,997	2,876,265

#### 綜合財務報表附註

FOR THE YEAR ENDED 31 DECEMBER 2022 截至二零二二年十二月三十一日止年度

# 27. BANK BORROWINGS/ADVANCES DRAWN ON BILLS RECEIVABLE DISCOUNTED WITH RECOURSE (Continued)

#### Notes:

- (i) The amount represents the Group's bank borrowings secured by bills receivable discounted to banks with recourse of RMB3,262,451,000 (2021: RMB2,874,611,000) carry fixed interest at 0.55% to 2.50% (2021: 0.86% to 2.57%) per annum and to Guangxi Automobile with recourse of RMB133,546,000 (2021: RMB1,654,000), carry fixed, carry fixed interest at 1.15% to 1.50% (2021: 0.86% to 2.57%) per annum (see note 20(ii)).
- (ii) The ranges of effective interest rates (which are also equal to contracted interest rates) on the Group's borrowings are as follows:

## 27. 銀行借貸/附追索權之已貼現 應收票據所提取墊款(續)

#### 附註:

- (i) 該款項指本集團以具有追索權向銀行 貼現的應收票據人民幣3,262,451,000 元(二零二一年:人民幣2,874,611,000 元)(按固定年利率0.55%至2.50%(二 零二一年:0.86%至2.57%)計息)及以 具有追索權向廣西汽車貼現的應收票 據人民幣133,546,000元(二零二一年: 人民幣1,654,000元)(按固定年利率 1.15%至1.50%(二零二一年:0.86%至 2.57%)計息)作抵押的銀行借貸(見附 註20(ii))。
- (ii) 本集團借貸之實際利率(亦相等於訂 約利率)範圍如下:

		2022 二零二二年	2021 二零二一年
Effective interest rate per annum:	實際年利率:		
Fixed-rate borrowings	固定利率借貸	0.5-3.4%	0.66-4.00%
Variable-rate borrowings	浮動利率借貸	0.35-3.8%	

- (iii) The collaterals for the Group's secured bank borrowings are set out in note 33.
- (iv) The Group's unsecured bank borrowings at 31 December 2022 was supported by corporate guarantee to the extent of RMB1,000,000,000 (2021: RMB1,000,000,000) given by Guangxi Automobile.
- (iii) 有關就本集團有抵押銀行借貸抵押資 產的詳情載於附註33。
- (iv) 本集團於二零二二年十二月三十一日 之無抵押銀行借貸由廣西汽車所給予 之公司擔保達人民幣1,000,000,000元 (二零二一年:人民幣1,000,000,000元) 作支持。

FOR THE YEAR ENDED 31 DECEMBER 2022 截至二零二二年十二月三十一日止年度

## 28. FINANCIAL ASSETS (LIABILITIES) AT FAIR VALUE THROUGH PROFIT OR LOSS

## 28. 按公平值計入損益之金融資產(負債)

	Current asset 流動資產	
	2022 二零二二年 <i>RMB</i> '000	2021 二零二一年 <i>RMB'000</i>
	人民幣千元	人民幣千元
Foreign currency forward contracts 外幣遠期合約	13,661	(14,200)

Major terms of foreign currency forward contracts are as follows:

外幣遠期合約之主要條款如下:

Notional amount	Maturity	Forward exchange rate
名義金額	到期日	遠期匯率
As at 31 December 2022 於二零二二年十二月三十一日 Current liability 流動負債 United States dollar ("USD") 30 million	10 March 2023	Buy USD/sell RMB at 6.4360
30,000,000美元(「美元」) As at 31 December 2021 於二零二一年十二月三十一日 Current liability 流動負債	二零二三年三月十日	按6.4360買入美元/賣出人民幣
United States dollar ("USD") 30 million	28 June 2022	Buy USD/sell RMB at 6.4490
30,000,000 美元(「美元」)	二零二二年六月二十八日	按6.4490買入美元/賣出人民幣
United States dollar ("USD") 30 million	8 February 2022	Buy USD/sell RMB at 6.3906
30,000,000 美元(「美元」)	二零二二年二月八日	按6.3906買入美元/賣出人民幣
United States dollar ("USD") 12 million	22 March 2022	Buy USD/sell RMB at 6.4081
12,000,000 美元(「美元」)	二零二二年三月二十二日	按6.4081買入美元/賣出人民幣

The above currency forward contracts are measured at fair value with reference to discounted cash flow provided by AAL as at 31 December 2022 and 2021. Future cash flows are estimated based on forward exchange rate (from observable forward exchange rate at the end of the reporting period) and contracted forward rates, discounted at a rate that reflects the credit risk of various counterparties.

上述外幣遠期合約乃參考中誠達於二零二二年及二零二一年十二月三十一日提供之貼現現金流量按公平值計量。未來現金流量乃根據遠期匯率(來自報告期末可觀察遠期匯率)及合約遠期匯率(按反映各交易對手信貸風險之匯率貼現)估計。

#### 綜合財務報表附註

FOR THE YEAR ENDED 31 DECEMBER 2022 截至二零二二年十二月三十一日止年度

#### 29. DEFERRED TAX LIABILITIES

#### 29. 遞延税項負債

The following are the major deferred tax liabilities (assets) recognized and movements thereon during the current and prior years:

於本年度及過往年度確認的主要遞延税 項負債(資產)及其變動如下:

		Revaluation of properties 物業重估 RMB'000 人民幣千元	Withholding tax on undistributed earnings of the PRC subsidiaries 中國附屬公司 未分派盈利 之預扣税 RMB'000 人民幣千元	Others <b>其他</b> <i>RMB'000</i> 人民幣千元	Total 總計 <i>RMB'000</i> 人民幣千元
At 1 January 2021 Charge (credit) to profit or	於二零二一年一月一日 於損益中扣除(計入)	10,055	20,899	(9)	30,945
loss Revaluation resulting from the change from property, plant and equipment and right-of- use assets to investment	因物業、廠房及設備 以及使用權資產變 更為投資物業產生 的重估	-	(832)	9	(823)
properties		(1,882)		_	(1,882)
At 31 December 2021 and 1 January 2022	於二零二一年十二月 三十一日及二零二二 年一月一日	8,173	20,067	_	28,240
Released upon distribution of dividends Charge to profit or loss Revaluation resulting from the change from property, plant and equipment and right-of-use assets to investment	於派發股息時解除 計入損益 因物業、廠房及設備 以及使用權資產變 更為投資物業產生 的重估	– (262)	(436) 1,524	-	(436) 1,262
properties		1,069	_	-	1,069
At 31 December 2022	於二零二二年 十二月三十一日	8,980	21,155	_	30,135

FOR THE YEAR ENDED 31 DECEMBER 2022 截至二零二二年十二月三十一日止年度

#### 29. DEFERRED TAX LIABILITIES (Continued)

#### 29. 遞延税項負債(續)

notes:

- a. At the end of the reporting period, the Group had unused tax losses of RMB330,604,000 (2021: RMB419,216,000). No deterred tax asset was recognized in respect of tax losses as at 31 December 2022 and 2021 due to the unpredictability of future profit screams. Included in unrecognized tax losses are losses at RMB49,495,000 (2021: RMB138,346,000) that will expire by 2027 (2021: 2026). Other tax losses of RMB281,109,000 (2021: RMB280,870,000) may be carried forward indefinitely.
- b. At the end of the reporting period, the Group also had unrecognized deferred tax assets in relation to deductible temporary differences mainly associated with impairment losses on trade and other receivables and property, plant and equipment amounting to RMB343,961,000 (2021: RMB303,030,000).
- c. Under the CIT Law of the PRC, withholding tax is imposed on dividends declared in respect of profits earned by the PRC subsdiaries from 1 January 2008 onwards. Deferred taxation has been fully provided for in the consolidated financial statements in respect of withholding tax on undistributed earnings of the PRC subsidiaries.

There was no other significant unprovided deferred taxation for the year or at the end of the reporting period.

附註:

- a. 於報告期末·本集團有未動用稅項虧損人民幣330,604,000元(二零二一年:人民幣419,216,000)。於二零二二年及二零二一年十二月三十一日,概無就稅項虧損確認遞延稅項資產,因為無法預測未來溢利來源。未確認稅項虧損中包括將於二零二七年(二零二一年:二零二六年)到期之虧損人民幣49,495,000元(二零二一年:人民幣138,346,000元)。其他稅項虧損人民幣281,109,000元(二零二一年:人民幣280,870,000元)可無限期結轉。
- b. 於報告期末,本集團亦有可扣減暫時 差額(主要與應收賬款及其他應收款 項和物業、廠房及設備之減值虧損有關) 有關之未確認遞延税項資產人民幣 343,961,000元(二零二一年:人民幣 303,030,000)。
- c. 根據中國企業所得稅法,自二零零八年一月一日起須就中國附屬公司賺取之溢利所宣派股息繳納預扣稅。已就中國附屬公司未分派盈利之預扣稅在綜合財務報表悉數作出遞延稅項撥備。

本年度或於報告期末概無其他重大未撥 備的遞延税項。

#### 綜合財務報表附註

FOR THE YEAR ENDED 31 DECEMBER 2022 截至二零二二年十二月三十一日止年度

#### 30. SHARE CAPITAL

#### 30. 股本

		Number of shares 股份數目	Amount 金額 <i>HKD'000</i> 千港元
Authorized:	法定:		
Ordinary shares of HKD0.004 each (note i)	每股面值0.004港元之普通股 <i>(附注i)</i>	25,380,350,000	101,521
Balance at 1 January 2021, 31 December 2021 and 31 December 2022	於二零二一年一月一日、 二零二一年十二月三十一日及 二零二二年十二月三十一日		
	之結餘 		101,521
Issued and fully paid: Ordinary shares of HKD0.004 each	已發行及已繳足: 每股面值0.004港元之普通股		
At 1 January 2021  Top-up placing and subscription exercise	於二零二一年一月一日 先舊後新配售及認購行動	3,075,161,332	12,301
(as detailed in note ii below)	(於下文附註  詳述)	223,000,000	892
At 31 December 2021, 1 January 2022 and 31 December 2022	於二零二一年十二月三十一日、 二零二二年一月一日及		
31 December 2022	二零二二年 万 日及 二零二二年十二月三十一日	3,298,161,332	13,193

		2022 二零二二年 <i>RMB'000</i> 人民幣千元	2021 二零二一年 <i>RMB'000</i> 人民幣千元
Shown in the consolidated financial statements at the end of the reporting period	於報告期末之綜合財務 報表中列示	11,782	11,782

FOR THE YEAR ENDED 31 DECEMBER 2022 截至二零二二年十二月三十一日止年度

#### 30. SHARE CAPITAL (Continued)

- the shareholders of the Company in the Company's annual general meeting held on 16 June 2022: (i) the 1,521,400,000 authorised but unissued convertible preference shares of par value HK\$0.001 each of the Company were consolidated into 380,350,000 consolidated convertible preference shares of par value HK\$0.004 each of the Company; and (ii) the 380,350,000 authorised but unissued consolidated convertible preference shares of par value HK\$0.004 each of the Company were reclassified as 380,350,000 ordinary shares of par value HK\$0.004 each of the Company.
- On 21 January 2021, the Company announced a top-up placing and subscription exercise under the general mandate obtained from the shareholders of the Company during the annual general meeting of the Company held on 30 June 2020. Upon which a total number of 223,000,000 new shares were issued at HK\$2.47 per share, raising a net proceeds of approximately HK\$537.8 million for the purposes of, inter alia, financing the research and development projects of the new model electric logis t ic vehicles of the Group and the repayment of certain interest-bearing short-term borrowings of the Company. This top-up placing and subscription exercise, which was completed on 1 February 2021, also helped to further strengthen the financial position of the Group.

#### 30. 股本(續)

- (i) 根據本公司股東於二零二二年六月十六日召開的本公司股東週年大會上通過的各項普通決議案:(i) 1,521,400,000股本公司每股面值 0.001港元的法定但未發行可換股優先股合併為380,350,000股本公司每股面值0.004港元的經合併可 換股優先股:及(ii) 380,350,000股本公司每股面值0.004港元的法定但未發行的經合併可換股優先股重新分類為380,350,000股本公司每股面值0.004港元的普通股。
- (ii) 於二零二年一月二十一日,本公司宣佈,根據於二零二零年年月二十日舉行之本公司股東取得的一舉主自本公司股東取得的一般主任舊後新配售及認購行發。 其後,本公司按每股2.47港分合共223,000,000股新股份,籌行得款項淨額約537,800,000港元,用於為(其中包括)開展本質資產。 型電動物流車研發項目及資。此等 型電動物流車研發項目及資。此等 型電動物流車所發項目及資。此等 五一年二月一日完成,亦有助於一步加強本集團的財務狀況。

#### 綜合財務報表附註

FOR THE YEAR ENDED 31 DECEMBER 2022 截至二零二二年十二月三十一日止年度

#### 31. SHARE OPTION SCHEME

#### **Share Option Scheme I**

Pursuant to an ordinary resolution passed by the shareholders of the Company on 28 May 2012, a share option scheme with an expiry date on 27 May 2022 was adopted by the Company ("Share Option Scheme I"). Pursuant to a resolution passed by shareholders in the AGM dated 10 November 2021, the Share Option Scheme I was terminated. There are no option granted or outstanding under the Share Option Scheme I.

#### **Share Option Scheme**

The Company has a share option scheme which was adopted on 10 November 2021 ("Adoption Date") ("Share Option Scheme") whereby the directors of the Company are authorised, at their discretion, to invite employees of the Group, including directors of any company in the Group, but exclusive of any independent non-executive director, external director and any shareholder (or beneficial owner) holding 5% or more of the issued share capital of the Company, or the spouse, any parent, child or other associate of such shareholder (or beneficial owner) to take up options at nil consideration to subscribe for shares of the Company. The purpose of the scheme are (i) to recognize and acknowledge the contributions or potential contributions made or to be made by the participants to the Group; (ii) to motivate the participants to optimize their performance and efficiency for the benefit of the Group; (iii) to maintain or attract business relationship with the participants whose contributions are or may be beneficial to the growth of the Group; and (iv) to establish a benefit sharing and risk sharing mechanism among the shareholders, the Company and the participants to all together pay more attention to long-term development of the Company.

#### 31. 購股權計劃

#### 購股權計劃I

根據本公司股東於二零一二年五月二十八日通過之普通決議案,本公司採納屆滿日為二零二二年五月二十七日之購股權計劃(「購股權計劃I」)。根據二零二一年十一月十日舉行的股東週年大會上由股東通過的決議案,購股權計劃I已被終止。購股權計劃I項下概無授出或尚未行使的購股權。

#### 購股權計劃

本公司於二零二一年十一月十日(「採 納日期」)採納了一項購股權計劃(「購 股權計劃」),據此,本公司的董事被授 權酌情邀請本集團的員工,包括本集團 任何公司的董事,上述兩類人士不包括 任何獨立非執行董事、任何外部董事及 任何持有本公司已發行股本5%或以上 的股東(或實益擁有人)或其配偶、父 母、子女或其他聯繫人,以無償方式接 受購股權,認購本公司的股份。該計劃 旨在(i) 嘉許及表揚參與者曾經或將會對 本集團作出的貢獻或潛在貢獻; (ii) 鼓勵 參與者爭取最佳表現及效率,使本集團 獲益; (iii) 維持或吸引其貢獻對或可能 對本集團發展有利的參與者的業務關係; 及(iv)在股東、本公司及參與者之間建 立利益共享與風險共擔機制,以便共同 關注本公司的長遠發展。

FOR THE YEAR ENDED 31 DECEMBER 2022 截至二零二二年十二月三十一日止年度

#### 31. SHARE OPTION SCHEME (Continued)

**Share Option Scheme** (Continued)

Below is a summary of principal terms and conditions of the Share Option Scheme:

1. Purpose

As above mentioned

2. Participants

As above mentioned

3. Maximum Quantity of Grant

98,944,839 Shares, being 3% of the total number of Shares in issue as at the Adoption Date.

4. Maximum Entitlement of Each Participant

The maximum of Shares entitled to each participant shall not exceed 1% of the total number of Shares in issue in any 12-month period.

5. Time Limit for Exercise of Share Options

Restriction Period

From the date of grant of the share options ("Grant Date") of the Company ("Share Option(s)) and lasts for twenty-four (24) months.

Vesting Period

In respect of each grant, upon satisfaction of conditions for vesting under the Share Option Scheme, the Share Options granted shall be vested in batches as follows:

(i) From the first trading day after the secondyear anniversary (24-month) of the Grant Date to the last trading day within the third-year anniversary (36-month) of the date of completion of registration, 30% of the total number of Share Options granted shall be vested and exercisable;

#### 31. 購股權計劃(續)

#### 購股權計劃(續)

以下為購股權計劃之主要條款及條件概要:

1. 目的

如上所述

2. 參與者

如上所述

3. 授出最大數量

98,944,839股,佔採納日期已發行股份總數的3%。

4. 每位參與者之最高配額

每位參與者獲配的股份最多不得超過於任何十二個月期間股份總數之1%。

5. 購股權行使時限

限制期

自本公司購股權(「購股權」)授出 日期(「授出日期」)起計並延續 二十四(24)個月。

歸屬期間

就每項授出而言,於達成購股權計 劃項下的歸屬條件後,已授出的購 股權應按以下分批歸屬:

(i) 自授出日期的第二週年(24 個月)後第一個交易日起至 完成登記之日起第三週年(36 個月)內的最後交易日,已授 出購股權總數的30%應獲歸 屬並可予行使;

#### 綜合財務報表附註

FOR THE YEAR ENDED 31 DECEMBER 2022 截至二零二二年十二月三十一日止年度

#### 31. SHARE OPTION SCHEME (Continued)

#### **Share Option Scheme** (Continued)

 Time Limit for Exercise of Share Options (Continued)

Vesting Period (Continued)

- (ii) From the first trading day after the thirdyear anniversary (36-month) of the Grant Date to the last trading day within the fourth-year anniversary (48- month) of the date of completion of registration, 30% of the total number of Share Options granted shall be vested and exercisable (excluding the Share Options which have already been vested and exercised); and
- (iii) From the first trading day after the fourthyear anniversary (48-month) of the Grant Date to the last trading day within the fifthyear anniversary (60-month) of the date of completion of registration, 40% of the total number of Share Options granted shall be vested and exercisable (excluding the Share Options which have already been vested and exercised).
- 6. Amount Payable on Acceptance

Not applicable

7. Basis of Determining the Exercise Price

As determined by the Board in accordance with the Listing Rules, which shall be at least the higher of:

 the closing price of the Shares on the Stock Exchange as stated in the Stock Exchange's daily quotations sheet on the Grant Date;

#### 31. 購股權計劃(續)

#### 購股權計劃(續)

5. 購股權行使時限(續)

#### 歸屬期間(續)

- (ii) 自授出日期的第三週年(36個月)後第一個交易日起至完成登記之日起第四週年(48個月)內的最後交易日,應歸屬及行使已授出的購股權總數的30%(不包括已歸屬及行使的購股權):及
- (iii) 自授出日期的第四週年(48 個月)後第一個交易日起至完成登記之日起第五週年(60 個月)內的最後交易日,應歸屬及行使已授出的購股權總數的40%(不包括已歸屬及行使的購股權)。
- 6. 接納時須繳付之款項

不適用

7. 釐定行使價之基準

由董事會根據上市規則釐定,且須 為下列各項中的最高者:

(i) 聯交所每日報價表所示股份 於授出日期在聯交所的收市 價;

FOR THE YEAR ENDED 31 DECEMBER 2022 截至二零二二年十二月三十一日止年度

#### 31. SHARE OPTION SCHEME (Continued)

#### **Share Option Scheme** (Continued)

- 7. Basis of Determining the Exercise Price (Continued)
  - (ii) the average closing price of the Shares on the Stock Exchange as stated in the Stock Exchange's daily quotations sheets for the five trading days immediately preceding the Grant Date; and
  - (iii) the nominal value of the Shares.
- 8. The remaining life of the Share Option Scheme

The Share Option Scheme is valid and effective for a period of six years commencing from the Adoption Date and expire on the sixth anniversary of the Adoption Date.

#### **Granting of Share Options**

On 10 December 2021, a total number of 86,425,300 Share Options, representing approximately 2.26% of the issued share capital of the Company on the Grant Date were granted to the executive Director, Mr. Wei Mingfeng and a number of 834 employees of the Group, in which a number of 83,473,600 Share Options were subsequently accepted by the grantees and a number of 2,951,700 Share Options were not accepted and were deemed to be cancelled. The Share Options were granted at an exercise price of HK\$1.93 per Share, which was determined with reference to the highest of: (i) HK\$1.93, being the closing price of the Shares on the Grant Date; and (ii) HK\$1.814, being the average closing price of the Shares on the five (5) trading days prior to the Grant Date.

#### 31. 購股權計劃(續)

#### 購股權計劃(續)

- 7. 釐定行使價之基準(續)
  - (ii) 聯交所每日報價表所示股份 於緊接授出日期前五個交易 日在聯交所的平均收市價: 及
  - (iii) 股份面值。
- 8. 購股權計劃之剩餘年期

購股權計劃於自採納日期起計六 年內有效及生效,並於採納日期六 週年屆滿。

#### 授出購股權

於二零二一年十二月十日,已向執行董事章明鳳先生及本集團834名僱員授出合共86,425,300份購股權,佔授出日期本公司已發行股本約2.26%,其中83,473,600份購股權其後獲承授人接納,2,951,700份購股權未獲接納並被視為註銷。購股權已按每股股份1.93港元的行使價授出,乃經參考以下價格的最高者釐定:(i)1.93港元,即授出日期股份收市價:及(ii)1.814港元,即股份於授出日期前五(5)個交易日的平均收市價。

#### 綜合財務報表附註

FOR THE YEAR ENDED 31 DECEMBER 2022 截至二零二二年十二月三十一日止年度

#### 31. SHARE OPTION SCHEME (Continued)

#### 31. 購股權計劃(續)

#### **Granting of Share Options** (Continued)

#### 授出購股權(續)

(a) The terms and conditions of the Share Options are as follows:

(a) 以下是購股權之條款及條件:

	Number of		Contractual
	options	Vesting conditions	life of options
			購股權
	購股權數目	歸屬條件	之合約年期
Share Options granted to directors: 授予董事之購股權:			
	100,620	Two years from the date of grant 自授出日期起兩年	3 years 三年
	100,620	Three years from the date of grant 自授出日期起三年	4 years 四年
	134,160	Four years from the date of grant 自授出日期起四年	5 years 五年
Share Options granted to employees: 授予僱員之購股權:			
	24,941,460	Two years from the date of grant 自授出日期起兩年	3 years 三年
	24,941,460	Three years from the date of grant 自授出日期起三年	4 years 四年
	33,255,280	Four years from the date of grant 自授出日期起四年	5 years 五年
Total Share Options granted 授出購股權總數目	83,473,600		

FOR THE YEAR ENDED 31 DECEMBER 2022 截至二零二二年十二月三十一日止年度

#### 31. SHARE OPTION SCHEME (Continued)

#### 31. 購股權計劃(續)

#### **Granting of Share Options** (Continued)

#### 授出購股權(續)

(b) The number and weighted average exercise prices of Share Options are as follows:

(b) 購股權數目及加權平均行使價如 下:

		2022 Weighted average exercise price 二零二二年 加權平均 行使價 HKD 港元	Number of options 購股權數目 '000 千般	2021 Weighted average exercise price 二零二一年 加權平均 行使價 <i>HKD</i> 港元	Number of options 購股權數目 '000 千股
Outstanding at the beginning of the period Granted during the period Forfeited during the period (note)	於期初尚未行使 於期內已授出 於期內失效 <i>(附註)</i>	1.93 1.93 1.93	83,474 - (40,414)	1.93 1.93 1.93	- 86,426 (2,952)
Outstanding at the end of the period  Exercisable at the end of the period	於期末尚未行使 於期末可予行使	1.93	43,060	1.93	83,474

The options outstanding at 31 December 2022 had a weighted average remaining contractual life of 3.6 years (at 31 December 2021: 4.1 years).

Note: These Share Options were deemed to be forfeited as:

- the resignation and/or redesignation of employment which caused 21,960,000 Share Options forfeited during the year ended 31 December 2022 (including the 335,400 share options granted to an Executive Director).
- 2) the Group did not meet specific performance targets for the year ended 31 December 2022 which caused 18,454,000 Share Options forfeited during the year.

於二零二二年十二月三十一日未 行使之購股權的加權平均餘下合 約年期為3.6年(於二零二一年 十二月三十一日:4.1年)。

附計: 該等購股權被視為失效,由於:

- 1) 截至二零二二年十二月 三十一日止年度·僱員辭 任 及 / 或 調 任 導 致 21,960,000份購股權被沒 收(包括授予一名執行董 事之335,400份購股權)。
- 2) 截至二零二二年十二月 三十一日止年度,本集團 未實現特定業績目標,導 致本年度18,454,000份購 股權被沒收。

#### 綜合財務報表附註

FOR THE YEAR ENDED 31 DECEMBER 2022 截至二零二二年十二月三十一日止年度

#### 31. SHARE OPTION SCHEME (Continued)

#### (c) Fair value of share options and assumptions

The fair value of services received in return for share options granted is measured by reference to the fair value of share options granted. The estimate of the fair value of the share options granted is measured based on a binomial lattice model. The contractual life of the share option is used as an input into this model. Expectations of early exercise are incorporated into the binomial lattice model.

#### 31. 購股權計劃(續)

#### (c) 購股權的公平值及假設

以授出購股權換取之所得服務的公平值,乃參考已授出購股權的公平值計量。所授出的購股權的公平值的估計乃按二項式點陣模式計量。購股權的合約年期用作該模式的輸入數據。提早行使的預期綜合計入二項式點陣模式。

Fair value of share options ar 購股權的公平值及假設	d assumptions	2022 and 2021 二零二二年及 二零二一年 <i>HKD</i>	2022 and 2021 二零二二年及 二零二一年 <i>HKD</i>	2022 and 2021 二零二二年及 二零二一年 <i>HKD</i>
		港元	港元	港元
Fair value at measurement date	於計量日期之公平值	0.8792	0.9100	0.9437
Maturity Date	到期日	10 December 2024 二零二四年 十二月十日	10 December 2025 二零二五年 十二月十日	10 December 2026 二零二六年 十二月十日
Share price	股價	1.68	1.68	1.68
Exercise price	行使價	1.93	1.93	1.93
Expected volatility (expressed as weighted average volatility used in the modelling under binomial lattice model)	預期波幅 (以於二項式點陣模 式所採用加權平均 波幅表示)	91.13%	80.65%	74.35%
Option life (expressed as weighted average life used in the modelling under binomial lattice model)	購股權年期 (以於二項式點陣模 式所採用加權平均 年期表示)	3 years 三 <b>年</b>	4 years 四年	5 years 五年
Expected dividends	預期股息	0.18%	0.18%	0.18%
Risk-free interest rate (based on Exchange Fund Notes)	無風險利率 (根據香港外匯基金 票據)	0.75%	0.87%	0.98%

FOR THE YEAR ENDED 31 DECEMBER 2022 截至二零二二年十二月三十一日止年度

#### 31. SHARE OPTION SCHEME (Continued)

### (c) Fair value of share options and assumptions (Continued)

The expected volatility is based on the historic volatility (calculated based on the weighted average remaining life of the share options), adjusted for any expected changes to future volatility based on publicly available information. Expected dividends are based on historical dividends. There is no change in the subjective input assumptions during the year ended 31 December 2022 and 2021.

Share options were granted under a service condition. This condition has not been taken into account in the grant date fair value measurement of the services received. There were no market conditions associated with the share option grants.

#### 31. 購股權計劃(續)

#### (c) 購股權的公平值及假設(續)

預計波幅乃以按購股權之加權平均剩餘年期計算之歷史波幅為基準,並就按公開可得資料計算之預期日後波幅變動作出調整。預期股息乃按過往股息計算。於截至二零二一年及二零二一年十二月三十一日止年度概無主觀輸入數據假設變動。

購股權乃根據一項服務條件授出。 計算所收取服務於授出日期的公 平值時,並無計入此項條件。授出 購股權並不附帶任何與市場有關 的條件。

#### 32. CAPITAL COMMITMENTS

#### 32. 資本承擔

		2022 二零二二年 <i>RMB'000</i> 人民幣千元	2021 二零二一年 <i>RMB'000</i> 人民幣千元
Capital expenditure contracted for but not provided in the consolidated financial statements in respect of acquisition of:	就收購以下各項已簽約但 未在綜合財務報表撥備 之資本開支:		
<ul> <li>Construction in progress</li> </ul>	一 在建工程	45,232	151,516
— Property, plant and equipment	— 物業、廠房及設備	177,600	123,923
		222,832	275,439

#### 綜合財務報表附註

FOR THE YEAR ENDED 31 DECEMBER 2022 截至二零二二年十二月三十一日止年度

#### 33. PLEDGE OF ASSETS

#### 33. 資產抵押

At the end of the reporting period, the Group's bank borrowings and bills payable were secured by the following: 於報告期末,本集團之銀行借貸及應付票據乃以下列各項作抵押:

		2022 二零二二年 <i>RMB'000</i> 人民幣千元	2021 二零二一年 <i>RMB'000</i> 人民幣千元
Bank deposits	銀行存款	608,076	643,933
Bills receivable	應收票據	646,860	_
Total	總計	1,254,936	643,933

As at 31 December 2022, bills receivable discounted with full recourse amounting to RMB3,384,607,000 (2021: RMB2,870,283,000).

於二零二二年十二月三十一日,附全數 追索權之已貼現應收票據為人民幣 3,384,607,000元(二零二一年:人民幣 2,870,283,000元)。

#### 34. RETIREMENT BENEFITS PLANS

#### 34. 退休福利計劃

The employees of the Group's subsidiaries in the Mainland China are members of a state-managed retirement benefit scheme operated by the government of the PRC. The subsidiaries are required to contribute fixed percentage of payroll costs to the retirement benefit scheme to fund the benefits. The only obligation of the Group with respect to the retirement benefit scheme is to make the specified contributions.

本集團之中國大陸附屬公司僱員為中國 政府運作之國家管理退休福利計劃之成 員。該等附屬公司須按其工資成本若干 百分比向退休福利計劃作出供款,以撥 付有關福利。本集團對該等退休福利計 劃之唯一責任乃作出指定供款。

The Group also operates a Mandatory Provident Fund Scheme for all qualifying employees in Hong Kong (the "MPF Scheme"). The assets of the MPF Scheme are held separately from those of the Group, in funds under the control of trustees. The Group contributes 5% of relevant payroll costs to the MPF Scheme, which contribution is matched by employees.

本集團亦為全體合資格香港僱員執行強制性公積金計劃(「強積金計劃」),強積金計劃之資產與本集團資產分開管理,並由信託人控制之基金持有。本集團會將相關工資成本5%作為強積金計劃供款,而僱員亦須按計劃繳納相等供款。

The total cost charged to profit or loss of RMB77,595,000 (2021: RMB89,127,000) represents contributions payable to these schemes by the Group in respect of the year ended 31 December 2022.

計入損益之總成本人民幣77,595,000元 (二零二一年:人民幣89,127,000元)指 本集團於截至二零二二年十二月三十一 日止年度須向該等計劃作出之供款。

FOR THE YEAR ENDED 31 DECEMBER 2022 截至二零二二年十二月三十一日止年度

#### 35. OPERATING LEASES

#### The Group as lessor

Property rental income from investment properties earned during the year was RMB32,339,000 (2021: RMB45,566,000). The Group's investment properties is held for rental purpose. It is expected to generate rental yield of 5% (2021: 5%) on an ongoing basis. All investment properties held have committed tenants for the next one to three years (2021: one to three years).

Machinery and other property rental income earned during both years are disclosed in note 5(a). At 31 December 2022 and 2021, all machinery and other property held had no significant committed lessee.

Undiscounted lease payments under noncancellable operating leases in place at the reporting date will be receivable by the Group in future period as follows:

#### 35. 經營租賃

#### 本集團作為出租方

年內,已賺取之來自投資物業之物業租金收入為人民幣32,339,000元(二零二一年:人民幣45,566,000元)。本集團之投資物業乃持作出租用途。預期按持續基準產生租金回報5%(二零二一年:5%)。所有持有投資物業於未來一至三年(二零二一年:一至三年)有已承諾租戶。

於兩個年度賺取之機械及其他物業租金 收入於附註5(a)披露。於二零二二年及 二零二一年十二月三十一日,所持有之 全部機械及其他物業概無重大租用承諾。

於報告日期,本集團於未來期間應收之 不可撤銷經營租賃項下之未貼現租賃付 款如下:

		2022 二零二二年 <i>RMB'000</i> 人民幣千元	2021 二零二一年 <i>RMB'000</i> 人民幣千元
Within 1 year	一年以內	23,244	24,843
After 1 year but within 2 years	一年以上但不超過兩年之 期間內	4,425	13,252
After 2 years but within 3 years	兩年以上但不超過三年之	00	400
	期間內	92	628
		27,761	38,723

#### 綜合財務報表附註

FOR THE YEAR ENDED 31 DECEMBER 2022 截至二零二二年十二月三十一日止年度

#### **36. RELATED PARTY DISCLOSURES**

#### 36. 關聯方披露資料

(i) Related party transactions

#### (i) 關連方交易

Company 本公司	Transactions 交易	2022 二零二二年 <i>RMB'000</i> 人民幣千元	2021 二零二一年 <i>RMB'000</i> 人民幣千元
SGMW 上汽通用五菱	Sales by the Group (note 4) 本集團銷售(附註4)	6,035,082	6,309,019
	Purchases of materials by the Group 本集團購買物料	4,555,786	4,149,529
Guangxi Automobile Group (other than	Sales of: 銷售:		
Wuling New Energy) 廣西汽車集團(除五菱 新能源外)	Raw materials and automotive components by the Group <i>(note a)</i> 本集團銷售原材料及汽車零部件 <i>(附註a)</i>	234,883	306,304
	Provision of water and power supply services by the Group <i>(note a)</i> 本集團提供用水及動力供應服務 <i>(附註a)</i>	5,299	5,399
		240,182	311,703
	Purchase of: 購買:		
	Automotive components and other accessories by the Group (note a) 本集團購買汽車零部件及其他配件(附註a)	80,171	410,819
	Mini passenger buses and electric vehicles spare parts by the Group (note a)  本集團購買小型客車和電動汽車零配件	384,847	93,580
	(附註a) Air-conditioning parts and accessories by the Group (note a)	258	4,720
	本集團購買空調部件及配件( <i>附註a</i> )		
	Operation service of the processed scrap materials by the Group	6,367	-
	(note a) 本集團進行的經處理廢料運營服務(附註a)		
		471,643	509,119

FOR THE YEAR ENDED 31 DECEMBER 2022 截至二零二二年十二月三十一日止年度

#### 36. RELATED PARTY DISCLOSURES (Continued)

#### 36. 關聯方披露資料(續)

(i) Related party transactions (Continued)

(i) 關連方交易(續)

Company 本公司	Transactions 交易	2022 二零二二年 <i>RMB'000</i> 人民幣千元	2021 二零二一年 <i>RMB'000</i> 人民幣千元
	Purchase of machinery and equipment by the Group (note a) 本集團購買機器及設備(附註a)	44,042	9,210
	Interest expenses on lease liabilities 用於租賃負債的利息開支	383	362
	Repayment of lease liabilities 償還租賃負債	30,003	31,483
	Interest expenses paid by the Group on advances drawn on bills receivable (see (v) below) (note a) 本集團就應收票據所提取墊款支付利息開支(見下文(v))(附註a)	6,434	15,100
Guangxi Weixiang 廣西威翔	Sales of steels and automotive components by the Group 本集團銷售鋼材及汽車零部件	20,162	24,808
	Purchase of automotive components and other accessories by the Group 本集團購買汽車零部件及其他配件	516	577
FL Interior 佛吉亞內飾	Sales of automotive components by the Group 本集團出售汽車零部件	-	4,474
	Sales of property, plant and equipment by the Group 本集團出售物業、廠房及設備	-	324
	Provision of water and power supply services by the Group 本集團提供用水及動力供應服務	2,975	-
	Purchase of automotive components by the Group 本集團購買汽車零部件	526	884
	Rental of investment properties received by the Group 本集團收取的投資物業租金	7,472	4,519

#### 綜合財務報表附註

FOR THE YEAR ENDED 31 DECEMBER 2022 截至二零二二年十二月三十一日止年度

#### **36. RELATED PARTY DISCLOSURES** (Continued)

#### 36. 關聯方披露資料(續)

(i) Related party transactions (Continued)

(i) 關連方交易(續)

Company 本公司	Transactions 交易	2022 二零二二年 <i>RMB'000</i> 人民幣千元	2021 二零二一年 <i>RMB'000</i> 人民幣千元
FL Seating 佛吉亞座椅	Sales of automotive components by the Group 本集團出售汽車零部件	-	6,286
	Sales of property, plant and equipment 出售物業、廠房及設備	20	1,889
	Purchase of automotive components by the Group	19	33,806
	本集團購買汽車零部件 Rental of investment properties received by the Group	3,457	3,446
Wuling New Energy 五菱新能源	本集團收取的投資物業租金 Sales of certain automotive components and related accessories by the Group (note a) 本集團銷售若干汽車零部件及相關配件	211,217	-
	(附註a) Provision of Modification services by the Group (note a)	10,481	-
	本集團提供改裝服務(附註a) Purchase of materials and parts by the Group (note a) 本集團採購材料及零件(附註a)	810	-
	Purchase of finished products by the Group (note a) 本集團購買製成品(附註a)	389	-
	Purchase of the technical support services by the Group (note a) 本集團購買技術支持服務(附註a)	7,504	-
FL Emissions 佛吉亞排氣	Sales of automotive components by the Group 本集團出售汽車零部件	8,905	13,954
	Purchase of automotive components by the Group 本集團購買汽車零部件	133,401	629,063
	Rental of investment properties received by the Group 本集團收取的投資物業租金	2,139	2,163

FOR THE YEAR ENDED 31 DECEMBER 2022 截至二零二二年十二月三十一日止年度

#### **36. RELATED PARTY DISCLOSURES** (Continued)

#### 36. 關聯方披露資料(續)

(i) Related party transactions (Continued)

(i) 關連方交易(續)

Company 本公司	Transactions 交易	2022 二零二二年 <i>RMB'000</i> 人民幣千元	2021 二零二一年 <i>RMB'000</i> 人民幣千元
Liuzhou AAM 柳州美橋	Sales of automotive components by the Group 本集團出售汽車零部件	317	1,683
	Rental of investment properties received by the Group 本集團收取的投資物業租金	852	9,554
	Purchase of automotive components by the Group 本集團購買汽車零部件	9,946	24,509
	Purchases of property, plant and equipment by the Group 本集團購買物業、廠房及設備	29,048	29,888
Shanghai Yipu Equipment Co., Ltd. ("Shanghai Yipu") 上海詣譜自動化裝備有 限公司(「上海詣譜」)		-	1,153

#### Note:

(a) These transactions were considered as continuing connected transactions under the Rules Governing the Listing of Securities on the Stock Exchange, further details of which are disclosed in the report of the Directors on pages 115 to 140.

#### 附註:

(a) 此等交易根據聯交所證券上市 規則被視作持續關連交易·有關 進一步詳情於第115至140頁的 董事會報告內披露。

#### (ii) Related party balances

Details of the Group's outstanding balances with related parties are set out in notes 15, 19, 20, 23 and 27.

#### (iii) Guarantees provided

The guarantees provided to the Group by Guangxi Automobile are set out in note 27(iv).

#### (ii) 關連方結餘

本集團與關連方之未償還結餘詳 情載於附註15、19、20、23及27。

#### (iii) 提供擔保

本集團獲廣西汽車提供之擔保載 於附註27(iv)。

#### 綜合財務報表附註

FOR THE YEAR ENDED 31 DECEMBER 2022 截至二零二二年十二月三十一日止年度

#### **36. RELATED PARTY DISCLOSURES** (Continued)

#### 36. 關聯方披露資料(續)

#### (iv) Key management personnel remuneration

# The remuneration of the Group's key management personnel during the year was as follows:

#### (iv) 主要管理人員之薪酬

年內,本集團主要管理層成員之薪 酬如下:

		2022 二零二二年 <i>RMB'000</i> 人民幣千元	2021 二零二一年 <i>RMB'000</i> 人民幣千元
Short-term benefits Post-employment benefits	短期福利 離職後福利	5,210 60	4,189 509
		5,270	4,698

#### (v) Provision of facility

During the year, Guangxi Automobile agreed to provide a facility to the Group, whereby the Group could discount, its bills receivable to Guangxi Automobile to RMB5,800,000,000 (2021: RMB5,600,000,000). The discount rate per annum was the lowest discount rates offered by banks as obtained by the Group from time to time. During the year, the Group discounted bills receivable of RMB921,854,000 (2021: RMB1,994,603,000) to Guangxi Automobile with a maturity period less than 180 days and at an average discount rate of 1.36% (2021: 2.45%) per annum.

#### (v) 提供融資

年內,廣西汽車同意向本集團提供融資額度,據此,本集團可向廣西汽車貼現其應收票據人民幣5,800,000,000元(二零二一年:人民幣5,600,000,000元)。年度貼現率為本集團不時獲得的銀行提供的最低貼現率。年內,本集團已開西汽車貼現應收票據人民民幣1,854,000元(二零二一年:人民幣1,994,603,000元),票據於180日內到期,平均貼現率為每年1.36%(二零二一年:2.45%)。

FOR THE YEAR ENDED 31 DECEMBER 2022 截至二零二二年十二月三十一日止年度

#### 37. CAPITAL RISK MANAGEMENT

# The Group manages its capital to ensure the entities in the Group will be able to continue as a going concern while maximizing the return to shareholders through the optimization of the debts and equity balance. The Group's overall strategy remains unchanged from that of prior year.

The capital structure of the Group consists of debts, which includes amount due to an associate, the advances drawn on bills receivable discounted with recourse and bank borrowings, as disclosed in notes 15 and 27, respectively, and equity attributable to owners of the Company in the consolidated statement of financial position.

The directors of the Company review the capital structure periodically. As part of this review, the directors consider the cost of capital and risks associated with each class of capital. Based on recommendations of the directors of the Company, the Group will balance its overall capital structure through the payment of dividends, new share issues as well as issue of new debts.

#### 38. FINANCIAL INSTRUMENTS

#### a. Categories of financial instruments

#### 37. 資本風險管理

本集團管理其資本,以確保本集團旗下 實體將可持續經營,同時透過優化債務 及股本結餘盡量提高股東回報。本集團 之整體策略與去年維持不變。

本集團之資本架構包括於綜合財務報表列示的債項(包括分別於附註15及27所披露之應付一間聯營公司款項、具有追索權的已貼現應收票據所提取墊款及銀行借貸)及本公司擁有人應佔權益。

本公司董事定期檢討資本架構。作為此檢討一部分,董事考慮資本成本及各類資本附帶之風險。根據本公司董事提出之推薦意見,本集團將透過派付股息、發行新股份以及發行新債項以平衡其整體資本架構。

#### 38. 金融工具

#### a. 金融工具之類別

		2022 二零二二年 <i>RMB'000</i> 人民幣千元	2021 二零二一年 <i>RMB'000</i> 人民幣千元
Financial assets	金融資產		
Financial assets measured at	按攤銷成本計量之金融		
amortised cost	資產	4,918,557	4,790,923
Bills receivable at FVTOCI	按公平值計入其他全面收		
	益之應收票據	4,508,147	3,789,160
Equity instrument at FVTOCI	按公平值計入其他全面收		
	益之權益工具	44,707	2,048
Financial assets at FVTPL	按公平值計入損益之金融		
	資產	13,661	-
Financial liabilities	金融負債		
Amortized cost	攤銷成本	12,085,468	11,472,948
Financial liabilities at FVTPL	按公平值計入損益之金融		
	負債	_	14,200

#### 綜合財務報表附註

FOR THE YEAR ENDED 31 DECEMBER 2022 截至二零二二年十二月三十一日止年度

#### 38. FINANCIAL INSTRUMENTS (Continued)

## Financial risk management objectives and policies

The Group's major financial instruments are listed above. Details of these financial instruments are disclosed in respective notes. The risks associated with these financial instruments included market risk (currency risk, interest rate risk and other price risk), credit risk and liquidity risk. The policies on how to mitigate these risks are set out below. The management manages and monitors these exposures to ensure appropriate measures are implemented on a timely and effective manner.

#### i. Currency risk

The Group is exposed to currency risk primarily through sales, purchases and financing activities which give rise to receivables, payables, loans and cash balances that are denominated in a foreign currency, i.e. a currency other than the functional currency of the operations to which the transactions relate. The currency giving risk to this risk is primarily United States dollars.

In order to mitigate the currency risk, the Group has entered into a foreign currency contract to partially hedge USD against RMB. Details of the contract are set out in note 28. The Group regularly reviews the effectiveness of this instrument and the underlying strategies in monitoring currency risk.

#### 38. 金融工具(續)

#### b. 財務風險管理目標及政策

本集團主要金融工具如上文所列示。該等金融工具之詳情於相關附註披露。與該等金融工具有關之居,關內括市場風險(貨幣風險、利風險及其他價格風險)、信該等風險之政策載於下文。管理層管理及監察該等風險,確保能及時及有效採取適當措施。

#### i. 貨幣風險

本集團面對主要因外幣(即交易貨幣不同於功能貨幣)銷售、採購和融資活動,以及由其形成的應收款項、應付款項、貸款及現金結餘所產生貨幣風險。引致此項風險之貨幣主要為美元。

為了降低貨幣風險,本集團已訂立 外幣合約以部分對沖美元兑人民 幣。合約詳情載於附註28。本集團 定期檢討此工具的有效性及監控 貨幣風險的基本策略。

FOR THE YEAR ENDED 31 DECEMBER 2022 截至二零二二年十二月三十一日止年度

#### 38. FINANCIAL INSTRUMENTS (Continued)

#### 38. 金融工具(續)

- b. Financial risk management objectives and policies (Continued)
- b. 財務風險管理目標及政策(續)

i. Currency risk (Continued)

i. 貨幣風險(續)

#### Exposure to currency risk

貨幣風險敞口

The following table details the Group's major exposure as at the end of the reporting period to currency risk arising from recognised assets or liabilities denominated in a currency other than the functional currency of the entity to which they relate. For presentation purposes, the amounts of the exposure are shown in RMB, translated using the spot rate at the end of the reporting period. Differences resulting from the translation of the financial statements of foreign operations into the Group's presentation currency are excluded in below table.

		Exposure to foreign currencies <i>(expressed in RMB)</i> 外幣風險敞口 <i>(以人民幣計值)</i>	
		2022 二零二二年 United States Dollars 美元 <i>RMB'000</i> 人民幣千元	2021 二零二一年 United States Dollars 美元 <i>RMB'000</i> 人民幣千元
Cash and cash equivalents Bank borrowings	現金及現金等價物 銀行借貸	3,530 (189,516)	10 (466,786)
Gross exposure arising from recognised assets and liabilities	來自已確認資產及負債的 總敞口	(185,986)	(466,776)
Notional amounts of forward exchange contracts	遠期外匯合約的名義金額	193,080	462,085
Net exposure	敞口淨額	7,094	(4,691)

#### 綜合財務報表附註

FOR THE YEAR ENDED 31 DECEMBER 2022 截至二零二二年十二月三十一日止年度

#### 38. FINANCIAL INSTRUMENTS (Continued)

## Financial risk management objectives and policies (Continued)

i. Currency risk (Continued)

Sensitivity analysis

The following table details the Group's sensitivity to a 5% increase and decrease in RMB against USD 5% is the sensitivity rate used by the management for the assessment of the possible change in foreign exchange rates. The sensitivity analysis includes only outstanding foreign currency denominated monetary items and adjusts their translation at the period end for a 5% change in foreign currency rates. A positive number below indicates an increase in post-tax profit or a decrease in post-tax loss where RMB strengthen 5% against the relevant currency. For a 5% weakening of RMB against the relevant currency, there would be an equal and opposite impact on the profit (loss) and the balances below would be negative.

#### 38. 金融工具(續)

#### b. 財務風險管理目標及政策(續)

i. 貨幣風險(續)

敏感度分析

	2022 二零二二年 <i>RMB'000</i> 人民幣千元	2021 二零二一年 <i>RMB'000</i> 人 <i>民幣千元</i>
Impact on post-tax profit (loss) 對除税後溢利(虧損)之 影響		
	(301)	199

FOR THE YEAR ENDED 31 DECEMBER 2022 截至二零二二年十二月三十一日止年度

#### 38. FINANCIAL INSTRUMENTS (Continued)

## b. Financial risk management objectives and policies (Continued)

#### ii. Interest rate risk

The Group is exposed to cash flow interest rate risk in relation to variable-rate bank balances and bank borrowings due to the fluctuation of the prevailing market interest rate, and exposed to fair value interest rate risk in relation to fixed-rate bank borrowings, advances drawn on bills receivables discounted with recourse, pledged bank deposits, bank balances, lease liabilities. The directors of the Company consider the Group's exposure of the bank balances to cash flow interest rate risk is not significant as interest-bearing bank balances are within short maturity periods. It's the Group's policy to keep its borrowings at a mixture of floating rate and fixed rate of interest so as to minimize the fair value interest rate risk.

The Group currently does not have any interest rate hedging policy in relation to fair value and cash flow interest rate risks. The directors of the Company monitor the Group's exposure on an ongoing basis and will consider hedging interest rate risk should the need arise.

The Group's cash flow interest rate risk is mainly concentrated on the fluctuation of the lending rate quoted by the People's Bank of China arising from the Group's RMB denominated borrowings and London Interbank Offered Rate arising from the Group's USD denominated borrowings.

#### 38. 金融工具(續)

#### b. 財務風險管理目標及政策(續)

#### ii. 利率風險

本集團承受有關浮息銀行結 餘及銀行借貸之現金流量利 率風險,此乃由於當前市場 利率之波動所致,本集團亦 承受有關定息銀行借貸、附 追索權之已貼現應收票據所 提取墊款、已抵押銀行存款、 銀行結餘、租賃負債之公平 值利率風險。本公司董事認 為,本集團銀行結餘之現金 流量利率風險並不重大,因 為計息銀行結餘均於短期內 到期。本集團之政策為同時 以浮動利率及固定利率借入 借款,藉以盡量減低公平值 利率風險。

本集團現時並無就公平值及 現金流量利率風險採納任何 利率對沖政策。本公司董事 持續監察本集團所承受風險, 並將於有需要時考慮對沖利 率風險。

本集團之現金流量利率風險 主要集中於本集團以人民幣 計值之借貸所產生中國人民 銀行所報信貸利率和本集團 以美元計值之借貸所產生倫 敦銀行同業拆借利率的波動。

#### 綜合財務報表附註

FOR THE YEAR ENDED 31 DECEMBER 2022 截至二零二二年十二月三十一日止年度

#### 38. FINANCIAL INSTRUMENTS (Continued)

#### 38. 金融工具(續)

- b. Financial risk management objectives and policies (Continued)
- b. 財務風險管理目標及政策(續)

ii. Interest rate risk (Continued)

ii. 利率風險(續)

Interest rate profile

利率情况

The following table details the interest rate profile of the Group's borrowings as at the end of the reporting period:

下表詳列本集團於所報告期 末之借款利率情況:

		2022 二零二二年		2021 二零二一年	
		Effective		Effective	
		interest rate	DI IDIGGO	interest rate	21 (21222
		per annum 安陸年刊家	RMB'000 1 足数エニ	per annum 寒嗽左利素	RMB'000
		實際年利率	人民幣千元	實際年利率	人民幣千元
Fixed rate instruments:	固定利率工具:				
Bank borrowings	銀行借貸	0.50%-3.40%	965,780	0.50%-4.00%	1,558,488
Advances drawn on bills	附追索權之已貼現				
receivables discounted	應收票據所提取				
with recourse	墊款	0.55%-2.50%	3,395,997	0.86%-3.87%	2,876,265
Lease liabilities	租賃負債	3.56%-4.75%	88,522	4.75%	10,788
Variable rate instruments:	浮息工具:				
Bank borrowings	銀行借貸	LPR minus			
3		3.3%-			
		LPR minus			
		0.2%			
		貸款市場報價			
		利率減3.3%-			
		貸款市場報價			
		利率減 0.2%	1,283,000	-	-
Total instruments	工具總額		5,733,299		4,445,541

FOR THE YEAR ENDED 31 DECEMBER 2022 截至二零二二年十二月三十一日止年度

#### 38. FINANCIAL INSTRUMENTS (Continued)

## b. Financial risk management objectives and policies (Continued)

ii. Interest rate risk (Continued)

Sensitivity analysis

The sensitivity analysis below have been determined based on the exposure to interest rates on its variable-rate borrowings at the end of the reporting period and the stipulated change taking place at the beginning of the financial year and held constant throughout both years in the case of instruments that have floating rates. A 50 basis point increase or decrease is used by the management for the assessment of the possible change in interest rates.

If interest rates had been 50 basis point higher and all other variables were held constant, the Group's post-tax profit for the year ended 31 December 2022 would decrease by RMB5,453,000 (year ended 31 December 2021: Nil). This is mainly attributable to the Group's exposure to interest rates on its variable-rate borrowings.

iii. Credit risk and impairment assessment

The Group's maximum exposure to credit risk which will cause a financial loss to the Group due to failure to discharge an obligation by the counterparties is arising from the carrying amounts of respective recognized financial assets (except for equity investments at fair value through other comprehensive income) as stated in the consolidated statement of financial position.

#### 38. 金融工具(續)

b. 財務風險管理目標及政策(續)

ii. 利率風險(續)

敏感度分析

以下敏感度分析乃基於其浮息借貸於報告期末之利率風險及於財政年度初產生而於兩個年度內持續不變(倘足具帶有浮動利率)之規定變動釐定。管理層運用50個基點之增減評估利率可能產生之變動。

倘利率增加50個基點而所有 其他變數維持不變,本集團 截至二零二二年十二月 三十一日止年度之除稅後溢 利將增加人民幣5,453,000元 (截至二零二一年十二月 三十一日止年度:無)。此乃 主要由於本集團就其浮息借 貸所面臨的利率風險。

iii. 信貸風險及減值評估

本集團因交易對方未能履行 其責任而使本集團蒙受財務 損失之最大信貸風險,為綜 合財務狀況表所列載相關已 確認金融資產(惟以公平值 計入其他全面收益的股權投 資除外)之賬面值。

#### 綜合財務報表附註

FOR THE YEAR ENDED 31 DECEMBER 2022 截至二零二二年十二月三十一日止年度

#### 38. FINANCIAL INSTRUMENTS (Continued)

## Financial risk management objectives and policies (Continued)

iii. Credit risk and impairment assessment (Continued)

Trade receivables arising from contracts with customers

In order to minimize credit risk, the management of the Group has delegated a team to be responsible for the determination of credit limits, credit approvals and other monitoring procedures to ensure that follow-up action is taken to recover overdue debts. Independent companies are engaged to investigate the credibility of customers, and guarantees or pledges of assets provided by them on a needed basis. In addition, the Group performs impairment assessment under ECL model on trade receivables individually for debtors from related parties and credit-impaired debtors, and based on provision matrix with appropriate groups. In this regard, the directors of the Company consider that the Group's credit risk is significantly reduced.

#### 38. 金融工具(續)

#### b. 財務風險管理目標及政策(續)

iii. 信貸風險及減值評估(續)

因客戶合約而產生的應收賬項

為盡量減低信貸風險,本集 團管理層已成立一支隊伍, 專責釐定信貸限額、信貸批 核及其他監察程序,以確保 就收回逾期債項採取跟進行 動。獨立公司獲聘以調查客 戶之信用狀況及按需求基準 由彼等提供之擔保或資產抵 押。此外,本集團按預期信貸 虧損模式及根據具有適當分 類之撥備矩陣對來自關連方 的債務人及信貸減值債務人 之應收賬項進行個別減值評 估。就此,本公司董事認為, 本集團之信貸風險已大幅減 低。

FOR THE YEAR ENDED 31 DECEMBER 2022 截至二零二二年十二月三十一日止年度

#### 38. FINANCIAL INSTRUMENTS (Continued)

## b. Financial risk management objectives and policies (Continued)

iii. Credit risk and impairment assessment (Continued)

Trade receivables arising from contracts with customers (Continued)

The Group has no significant concentration of credit risk other than in relation to the amount due from SGMW (note 19) which represents 49% (2021: 67%) of the total trade receivables as at 31 December 2022. For both years, SGMW, which is a wellknown car manufacturer in the PRC, and a company controlled by Shanghai Automobile Industry (Group) Company Limited, together with GM (China) Investment Co., Limited and Guangxi Automobile, both as non-controlling shareholders, has good financial position by reference to its respective financial statements, which are regularly reviewed by Guangxi Automobile. SGMW has good repayment history and credit quality with reference to the track records under internal assessment by the Group. In view of the significant balance due from SGMW, the Group has kept regular contact with SGMW for updated information. In addition, as Guangxi Automobile has representative in the board of directors of SGMW, the Group can access the up-todate information of SGMW. In this regard, the Group believes that it can take prompt action to recover the trade debt due from SGMW should the need arise.

Pledged bank deposits and bank balances and cash

The credit risk on liquid funds is limited because the Group's pledged bank deposits, time deposits and bank balances are deposited with banks of high credit ratings in Hong Kong and the PRC.

#### 38. 金融工具(續)

#### b. 財務風險管理目標及政策(續)

iii. 信貸風險及減值評估(續)

因客戶合約而產生的應收賬 項(續)

除應收上汽通用五菱款項(附 註19)佔二零二二年十二月 三十一日應收賬項總額49% (二零二一年:67%)外,本集 團並無重大集中之信貸風險。 上汽通用五菱為中國知名汽 車製造商,是一間由上海汽 車集團股份有限公司連同通 用汽車(中國)投資有限公司 與廣西汽車(均為非控股股 東)控制的公司,參考由廣西 汽車定期審閱之該公司之相 關財務報表,其兩個年度之 財務狀況良好。經參考由本 集團內部評估之過往記錄, 上汽通用五菱還款記錄及信 貸質素良好。鑑於應收上汽 通用五菱之餘款屬重大,本 集團一直與上汽通用五菱保 持定期聯絡,以獲取最新資 訊。此外,由於廣西汽車於上 汽通用五菱之董事會設有代 表,本集團可獲得上汽通用 五菱之最新資訊。故此,本集 團認為,其可在必要時迅速 採取行動,收回應收上汽通 用五菱之貿易債項。

已質押銀行存款以及銀行結 餘及現金

由於本集團之已質押銀行存款、定期存款及銀行結餘乃 存放於香港及中國具備高信 貸評級之銀行,故流動資金 之信貸風險有限。

#### 綜合財務報表附註

FOR THE YEAR ENDED 31 DECEMBER 2022 截至二零二二年十二月三十一日止年度

#### 38. FINANCIAL INSTRUMENTS (Continued)

## b. Financial risk management objectives and policies (Continued)

iii. Credit risk and impairment assessment (Continued)

Bills receivable at FVTOCI

The credit risk on bills receivable at FVTOCI is limited because the bills receivable are issued by banks with high credit ratings in the PRC.

The Group's internal credit risk grading assessment comprises the following categories:

#### 38. 金融工具(續)

#### b. 財務風險管理目標及政策(續)

iii. 信貸風險及減值評估(續)

按公平值計入其他全面收益之應收票據

由於應收票據乃由中國具備 高信貸評級之銀行發行,故 按公平值計入其他全面收益 之應收票據之信貸風險有限。

本集團內部信貸風險等級評 估包括以下類別:

Internal credit rating 內部 信貸評級	Description 概述	Trade receivables 應收賬款	Other financial assets at amortised cost 按攤銷成本計量 之其他金融資產
Low risk	The counterparty has a low risk of default and does not have any past-due amounts	Lifetime ECL — not credit-impaired	12m ECL
低風險	對手方違約風險低且無任何逾期款項	全期預期信貸虧損 一無信貸減值	12個月預期 信貸虧損
Watch list	Debtor frequently repays after due dates but usually settle after due date	Lifetime ECL — not credit-impaired	12m ECL
觀察名單	債務人經常於到期日後還款, 但通常可於到期日後結清	全期預期信貸虧損 一無信貸減值	12個月預期 信貸虧損
Doubtful	There have been significant increase in credit risk since initial recognition through information developed internally or external resources	Lifetime ECL — not credit-impaired	Lifetime ECL — not credit- impaired
可疑類	透過內部產生之資料或外界資源 得知,信貸風險自初步確認 以來顯著增加	全期預期信貸虧損 一無信貸減值	全期預期信貸虧損 一無信貸減值
Loss	There is evidence indicating the asset is credit-impaired	Lifetime ECL — credit-impaired	Lifetime ECL — credit-impaired
虧損	有證據表明資產出現信貸減值	全期預期信貸虧損 一 信貸減值	全期預期信貸虧損 一 信貸減值
Write-off	There is evidence indicating that the debtor is in severe financial difficulty and the Group has no realistic prospect of recovery	Amount is written off	Amount is written off
撇銷	有證據表明債務人發生嚴重財務困難 且本集團收回款額的前景渺茫	有關款項獲撇銷	有關款項獲撇銷

FOR THE YEAR ENDED 31 DECEMBER 2022 截至二零二二年十二月三十一日止年度

#### 38. FINANCIAL INSTRUMENTS (Continued)

#### 38. 金融工具(續)

- Financial risk management objectives and policies (Continued)
- b. 財務風險管理目標及政策(續)
- iii. Credit risk and impairment assessment (Continued)

iii. 信貸風險及減值評估(續)

The table below details the credit risk exposures of the Group's financial assets which are subject to ECL assessment:

下表按照預期信貸虧損評估 詳述本集團金融資產之信貸 風險:

		Internal credit rating 內部信貸評級	12m or lifetime ECL 12個月預期信貸虧損 或全期預期信貸虧損	Gross carrying amount 賬面總值	
	Notes 附註			2022 二零二二年 <i>RMB'000</i> 人民幣千元	2021 二零二一年 <i>RMB'000</i> 人民幣千元
Bills receivable at FVTOCI 按公平值計入其他全面收益之 應收票據	20	(note 1) (附註1)	12m ECL 12個月預期信貸虧損	4,508,147	3,789,160
Financial assets at amortized cost 按攤銷成本計量之金融資產					
Pledged bank deposits 已質押銀行存款	22	(note 1) (附註1)	12m ECL 12個月預期信貸虧損	608,076	643,933
Bank balances 銀行結餘	22	(note 1) (附註1)	12m ECL 12個月預期信貸虧損	1,974,617	1,835,735
Other receivables 其他應收款項	19		12m ECL 12個月預期信貸虧損	72,753	39,082
Trade receivables — goods and services 應收賬項 — 商品及服務	19	(note 2) (附註2)	Lifetime ECL (provision matrix) 全期預期信貸虧損 (撥備矩陣)	1,065,475	722,645
		Low risk 低風險	Lifetime ECL 全期預期信貸虧損	1,229,525	1,588,891
		Loss 虧損	Credit-impaired 信貸減值	47,367	20,962

#### 綜合財務報表附註

FOR THE YEAR ENDED 31 DECEMBER 2022 截至二零二二年十二月三十一日止年度

#### 38. FINANCIAL INSTRUMENTS (Continued)

## Financial risk management objectives and policies (Continued)

iii. Credit risk and impairment assessment (Continued)

notes:

- (1) The credit risk is limited because the counterparties are banks with high reputation.
- (2) For trade receivables, the Group has applied the simplified approach in HKFRS 9 to measure the loss allowance at lifetime ECL. Except for debtors from related parties or credit-impaired trade receivables, the Group determines the ECL on these items by using a provision matrix, grouped by internal credit rating/past due status.

#### Provision matrix — debtors' aging

As part of the Group's credit risk management, the Group uses debtors' aging to assess the impairment for its customers because these customers consist of a large number of miscellaneous customers with common risk characteristics that are representative of the customers' abilities to pay all amounts due in accordance with the contractual terms. The following table provides information about the exposure to credit risk for trade receivables which are assessed based on provision matrix as at the end of the reporting period within lifetime ECL (not credit- impaired). Debtors from related parties or credit-impaired with gross carrying amounts of RMB1,299,525,000 (2021: RMB1,588,891,000) and RMB47,367,000 (2021: RMB20,962,000) respectively as at 31 December 2022 were assessed individually.

#### 38. 金融工具(續)

#### b. 財務風險管理目標及政策(續)

iii. 信貸風險及減值評估(續)

#### 附註:

- (1) 由於對手方為信譽良好的 銀行,故信貸風險有限。
- (2) 就應收賬項而言,本集團已應用香港財務報告準則第9號之簡化方法計量全期預期信貸虧損之虧損沒虧。除應收關連方賬款。信貸減值應收賬項外,本集團使用按內部信貸減期狀況分組的撥備矩種釐定該等項目的預期信貸虧損。

#### 撥備矩陣 一應收賬款之賬齡

作為本集團信貸風險管理之 一部分,本集團以應收賬款 之 賬齡評估其客戶之減值, 此乃由於該等客戶包括大量 具有共同風險特徵之其他 客戶,足以反映客戶根據合 約條款支付所有到期款項的 能力。下表提供有關於全期 預期信貸虧損內(未發生信 貸減值)應收賬項(於報告期 末按撥備矩陣評估)信貸 風險之資料。應收關連方 賬款或信貸減值應收賬款 於二零二二年十二月三十一 日賬面總值分別為人民幣 1,299,525,000元(二零二一 年:人民幣1,588,891,000元) 及人民幣47,367,000元(二零 二一年:人民幣20,962,000 元),已單獨評估。

FOR THE YEAR ENDED 31 DECEMBER 2022 截至二零二二年十二月三十一日止年度

#### 38. FINANCIAL INSTRUMENTS (Continued)

#### 38. 金融工具(續)

- b. Financial risk management objectives and policies (Continued)
- b. 財務風險管理目標及政策(續)
- iii. Credit risk and impairment assessment (Continued)

iii. 信貸風險及減值評估(續)

Gross carrying amount

賬面總值

			22 二二年	2021 二零二一年	
		Average	Trade	Average	Trade
		loss rate	receivables	loss rate	receivables
		平均虧損率	應收賬項	平均虧損率	應收賬項
		%	RMB'000		RMB'000
		%	人民幣千元	%	人民幣千元
Not past due	未逾期	2.19	1,035,203	0.7	616,235
1-90 days past due	逾期1至90日	8.01	6,065	5.8	67,919
Over 90 days past due	逾期超過90日	32.94	24,207	47.0	38,491
			1,065,475		722,645

The estimated loss rates are estimated based on historical observed default rates over the expected life of the debtors and are adjusted for forward-looking information that is available without undue cost or effort. The grouping is regularly reviewed by management to ensure relevant information about specific debtors is updated.

估計虧損率乃基於債務人於預期全期內的過往觀察違約率估算,並就毋須付出過多成本或精力而獲取的前瞻性資料作出調整。管理層定期檢討分組狀況,以確保更新有關特定債務人的相關資料。

#### 綜合財務報表附註

FOR THE YEAR ENDED 31 DECEMBER 2022 截至二零二二年十二月三十一日止年度

#### 38. FINANCIAL INSTRUMENTS (Continued)

## b. Financial risk management objectives and policies (Continued)

iii. Credit risk and impairment assessment (Continued)

Gross carrying amount (Continued)

The following table shows the movement in lifetime ECL that has been recognized for trade receivables under the simplified approach:

#### 38. 金融工具(續)

#### b. 財務風險管理目標及政策(續)

iii. 信貸風險及減值評估(續)

賬面總值(續)

下表列示已按簡化方法就應 收賬項確認的全期預期信貸 虧損變動:

		Lifetime ECL (not credit- impaired) 全期預期 信貸虧損 (無信貸減值) RMB'000 人民幣千元	Lifetime ECL (credit- impaired) 全期預期 信貸虧損 (信貸減值) RMB'000 人民幣千元	Total 總計 <i>RMB'000</i> 人民幣千元
As at 1 January 2021	於二零二一年一月一日	71,000	16,034	87,034
Transfer	轉撥	(5,545)	5,545	-
Impairment losses recognized	已確認減值虧損	- (00.040)	4,928	4,928
Impairment losses reversed	減值虧損撥回	(28,342)	(164)	(28,506)
Write-offs	撇銷		(5,381)	(5,381)
As at 31 December 2021 and 1 January 2022	於二零二一年 十二月三十一日及			
	二零二二年一月一日	37,113	20,962	58,075
Transfer	轉撥	(5,949)	5,949	-
Impairment losses recognized	已確認減值虧損	8,619	26,671	35,290
Impairment losses reversed	減值虧損撥回	(8,664)	(6,215)	(14,879)
As at 31 December 2022	於二零二二年			
	十二月三十一日	31,119	47,367	78,486

The Group writes off a trade receivable when there is information indicating that the debtor is in severe financial difficulty and there is no realistic prospect of recovery, e.g. when the debtor has been placed under liquidation or has entered into bankruptcy proceedings.

當有資料顯示債務人陷入嚴 重財務困難,且並無實際收 回款項的可能時(例如債務 人被清盤或進入破產程序), 本集團會撇銷應收賬項。

FOR THE YEAR ENDED 31 DECEMBER 2022 截至二零二二年十二月三十一日止年度

#### 38. FINANCIAL INSTRUMENTS (Continued)

## b. Financial risk management objectives and policies (Continued)

#### iv. Liquidity risk

In the management of the liquidity risk, the Group monitors and maintains a level of cash and cash equivalents deemed adequate by the management to finance the Group's operations and mitigate the effects of fluctuations in cash flows. The management monitors the utilization of bank borrowings and ensures compliance with loan covenants.

The Group relies on advances drawn on bills receivable discounted with recourse and also bank borrowings as significant sources of liquidity.

The Group is exposed to liquidity risk of being unable to finance its future working capital and financial requirements when they fall due. The net current liabilities of the Group as at 31 December 2022 was RMB932,681,000 (2021:RMB1,414,495,000). In view of this, the directors of the Company have given careful consideration to the future liquidity of the Group and details of which are set out in note 2(b).

#### 38. 金融工具(續)

#### b. 財務風險管理目標及政策(續)

#### iv. 流動資金風險

在管理流動資金風險時,本集團監控及保持管理層認理是夠之現金及現金等值項目水準,為本集團之業務營量,為本集團之業務營量之影響。管理層監控發量,也質之使用情況及確保遵守貸款契諾。

本集團依賴具有追索權的已 貼現應收票據所提取墊款及 銀行借貸作為重要流動資金 來源。

本集團承受無法為未來營運資金及財務需求到期時營運資之流動資金風險。於二二年十二月三十一日,集團之流動負債淨額之流動負債淨32,681,000元(二零二一年:人民幣1,414,495,000元)。有鑑於此,本公司董內司詳考慮本集團之未來註到資金,詳情載於附註2(b)。

#### 綜合財務報表附註

FOR THE YEAR ENDED 31 DECEMBER 2022 截至二零二二年十二月三十一日止年度

#### 38. FINANCIAL INSTRUMENTS (Continued)

## Financial risk management objectives and policies (Continued)

#### v. Liquidity risk (Continued)

The following table details the Group's remaining contractual maturity for its financial liabilities. The table has been drawn up based on the undiscounted cash flows of financial liabilities based on the earliest date on which the Group can be required to pay, and the undiscounted gross (inflows) and outflows on the derivative that required gross settlement. Specifically, bank borrowings with a repayment on demand clause are included in the earliest time band regardless of the probability of the banks choosing to exercise their rights. The maturity dates for other non-derivative financial liabilities are based on the agreed repayment dates. The liquidity analysis for the Group's derivative financial instrument were prepared based on the contractual maturities as the management considered that the contractual maturities were essential for an understanding of the timing of the cash flows of derivative.

#### 38. 金融工具(續)

#### b. 財務風險管理目標及政策(續)

#### iv. 流動資金風險(續)

下表詳述本集團金融負債的 剩餘合約到期日。下表乃根 據本集團可能須支付金融負 債最早日期之未貼現現金流 量及須總額結算之衍生工具 未貼現總(流入)及流出編 製。尤其是不論銀行會否選 擇行使其權利,包含應要求 償還條款之銀行借貸均計入 最早之時間組別。其他非衍 生金融負債之到期日乃根據 經協定之償還日期釐定。本 集團就衍生金融工具之流動 資金分析乃根據合約到期日 編製,由於管理層認為合約 到期日對於瞭解衍生工具現 金流量之時間性十分重要。

FOR THE YEAR ENDED 31 DECEMBER 2022 截至二零二二年十二月三十一日止年度

#### 38. FINANCIAL INSTRUMENTS (Continued)

#### 38. 金融工具(續)

## b. Financial risk management objectives and policies (Continued)

#### b. 財務風險管理目標及政策(續)

#### iv. Liquidity risk (Continued)

iv. 流動資金風險(續)

The table includes both interest and principal cash flows. To the extent that interest flows are floating rate, the undiscounted amount is derived from interest rate at the end of the reporting period.

該表同時包括利息及本金現金流量。以利息流量按浮動利率計息,未貼現金額乃以報告期末之利率得出。

		On demand or less than 1 year 1年內或 按要求 RMB'000 人民幣千元	<b>1-2 years</b> <b>一年至兩年</b> <i>RMB'000</i> 人民幣千元	<b>2-5 years</b> 兩年至五年 <i>RMB'000</i> 人民幣千元	Total undiscounted cash flows 未貼現現金 流量總額 RMB'000 人民幣千元	Carrying amount <b>賬面值</b> <i>RMB'000</i> 人民幣千元
2022	二零二二年					
Non-derivative financial liabilities	非衍生金融負債					
Trade and other	應付賬款及其他應付					
payables	款項	6,440,691	-	-	6,440,691	6,440,691
Bank and other borrowings	銀行及其他借貸	1,468,984	848,050	21,778	2,338,812	2,248,780
Advances drawn on bills receivable discounted	附追索權之已貼現應收 票據所提取墊款	1,135,75	0.107000	2.,	_,,,,,,,,,	
with recourse		3,402,803	-	-	3,402,803	3,395,997
Lease liabilities	租賃負債	57,236	34,295	311	91,842	88,522
		11,369,714	882,345	22,089	12,274,148	12,173,990
Derivative financial	衍生金融工具:					
instruments:						
Forward foreign	遠期外匯合約					
exchange contracts	ン <del>ト</del> 山	(105.0/0)			(105.0/0)	
<ul><li>— outflow</li><li>— inflow</li></ul>	<ul><li>一流出</li><li>一流入</li></ul>	(195.860) 211,946	-	-	(195,860) 211,946	

#### 綜合財務報表附註

FOR THE YEAR ENDED 31 DECEMBER 2022 截至二零二二年十二月三十一日止年度

#### 38. FINANCIAL INSTRUMENTS (Continued)

#### 38. 金融工具(續)

- Financial risk management objectives and policies (Continued)
- b. 財務風險管理目標及政策(續)

iv. Liquidity risk (Continued)

iv. 流動資金風險(續)

		On demand			Total	
		or less than			undiscounted	Carrying
					cash flows	amount
					未貼現現金	
		按要求	一年至兩年	兩年至五年	流量總額	賬面值
		RMB'000	RMB'000	RMB'000	RMB'000	RMB'000
		人民幣千元	人民幣千元	人民幣千元	人民幣千元	人民幣千元
2021	二零二一年					
Non-derivative financial liabilities	非衍生金融負債					
Trade and other	應付賬款及其他應付					
payables	款項	6,804,980	-	-	6,804,980	6,804,980
Amount due to an	應付一間聯營公司款項					
associate		-	-	50,000	50,000	50,000
Bank and other	銀行及其他借貸					
borrowings		1,568,325	-	-	1,568,325	1,558,488
Advances drawn on bills receivable discounted	附追索權之已貼現應收 票據所提取墊款					
with recourse		2,902,354	-	-	2,902,354	2,876,265
Lease liabilities	租賃負債	6,879	2,269	2,119	11,267	10,788
		11,282,538	2,269	52,119	11,336,926	11,300,521
Derivative financial	衍生金融工具:					
instruments:						
Forward foreign	遠期外匯合約					
exchange contracts						
— outflow	一流出	(482,847)	-	-	(482,847)	
— inflow	一流入	468,692	-	-	468,692	

FOR THE YEAR ENDED 31 DECEMBER 2022 截至二零二二年十二月三十一日止年度

#### 38. FINANCIAL INSTRUMENTS (Continued)

## c. Fair value measurements of financial instruments

(i) Fair value of financial instruments that are measured at fair value on a recurring basis

Fair value hierarchy

The following table presents the fair value of the Group's financial instruments measured at the end of the reporting period on a recurring basis, categorised into the three-level fair value hierarchy as defined in HKFRS 13, Fair value measurement. The level into which a fair value measurement is classified is determined with reference to the observability and significance of the inputs used in the valuation technique as follows:

- Level 1 valuations: Fair value measured using only Level 1 inputs i.e. unadjusted quoted prices in active markets for identical assets or liabilities at the measurement date.
- Level 2 valuations: Fair value measured using Level 2 inputs i.e. observable inputs which fail to meet Level 1, and not using significant unobservable inputs. Unobservable inputs are inputs for which market data are not available.
- Level 3 valuations: Fair value measured using significant unobservable inputs.

#### 38. 金融工具(續)

- c. 金融工具的公平值計量
  - (i) 以經常性基準按公平值計量 之金融工具之公平值

公平值級別

下表呈列本集團於報告期末 以經常性基準按公平值計量 的金融工具,其按照香港財 務報告準則第13號「公平值 計量」所界定公平值等級 度的三個級別進行分類。公 平值計量分級參照估值察 平值計量分級參可觀技 所用輸入數據的可觀交 要程度釐定,詳情如下:

- 第一級估值:僅用第一級輸入數據(即相同資產或負債於計量日期在活躍市場的未經調整報價)計量公平值。
- 第三級估值:使用重大 不可觀察輸入數據計 量公平值。

#### 綜合財務報表附註

FOR THE YEAR ENDED 31 DECEMBER 2022 截至二零二二年十二月三十一日止年度

#### 38. FINANCIAL INSTRUMENTS (Continued)

## c. Fair value measurements of financial instruments (Continued)

 Fair value of financial instruments that are measured at fair value on a recurring basis (Continued)

Set out below is the information about how the fair values of the Group's financial instruments that are measured at fair value are determined, including the valuation techniques and inputs used:

#### 38. 金融工具(續)

#### c. 金融工具的公平值計量(續)

(i) 以經常性基準按公平值計量 之金融工具之公平值(續)

> 以下載列有關本集團按公平 值計量的金融工具的公平值 如何釐定的資料,包括所用 的估值技術及輸入數據:

		Fair value as a 於十二月三十	Fair value	
		2022 二零二二年 <i>RMB'000</i> 人民幣千元	2021 二零二一年 <i>RMB'000</i> 人 <i>民幣千元</i>	hierarchy 公平值等級
Financial assets	金融資產			
Bills receivable at FVTOCI (note a)	按公平值計入其他全面收益之應收票據(附註a)	4,508,147	3,789,160	Level 2 第二級
Foreign currency forward contracts (note b)	外幣遠期合約(附註b)	13,661	-	Level 2 第二級
Unlisted equity securities (note c)	非上市股本證券(附註c)	44,707	2,048	Level 3 第三級
Financial liabilities	金融負債			
Foreign currency forward contracts (note b)	外幣遠期合約(附註b)	-	14,200	Level 2 第二級

#### Notes:

(a) These financial assets are measured at fair value with reference to discounted cash flow. Future cash flows are estimated based on contracted interest rates, discounted at a rate that reflects the credit risk of various counterparties.

#### 附註:

(a) 該等金融資產經參考貼現 現金流量按公平值計量。 未來現金流量乃根據合約 利率(按反映各交易對手 信貸風險之匯率貼現)估 計。

FOR THE YEAR ENDED 31 DECEMBER 2022 截至二零二二年十二月三十一日止年度

#### 38. FINANCIAL INSTRUMENTS (Continued)

## c. Fair value measurements of financial instruments (Continued)

 Fair value of financial instruments that are measured at fair value on a recurring basis (Continued)

Notes: (Continued)

- (b) These financial assets and liability are determined by discounting the difference between the contractual forward price and the current forward price. The discount rate used is derived from the relevant government yield curve as at the end of the reporting period plus an adequate constant credit spread.
- (c) The fair values of the unlisted equity securities are determined by using the adjusted net assets value method, with unobservable inputs of net assets value. The fair value measurements are positively correlated to the net assets value.

There were no transfers between different levels of the fair value hierarchy throughout the year.

 Fair value of financial instruments that are not measured at fair value on a recurring basis

The directors of the Company consider that the carrying amounts of financial assets and financial liabilities that are not measured at fair value on recurring basis but recorded at amortized cost in the consolidated financial statements approximate their fair values at the end of the reporting period.

#### 38. 金融工具(續)

- c. 金融工具的公平值計量(續)
  - (i) 以經常性基準按公平值計量 之金融工具之公平值(續)

附註:(續)

- (b) 該等金融資產和負債通過 貼現合約遠期價和當期遠 期價間的差額釐定。所用 貼現率乃根據報告期末相 關政府收益率曲線,另加 適當恒定信貸利差後計算 得出。
- (c) 非上市股本證券公平值使 用經調整資產淨值法釐 定,資產淨值輸入數據不 可觀察。公平值計量與資 產淨值呈正相關。

全年不同公平值層級之間不 存在轉撥。

(ii) 並非根據經常性基準按公平 值計量之金融工具之公平值

本公司董事認為,於綜合財務報表並非根據經常性基準按公平值計量惟按攤銷成本記賬之金融資產及金融負債之賬面值與其於報告期末之公平值相若。

#### 綜合財務報表附註

FOR THE YEAR ENDED 31 DECEMBER 2022 截至二零二二年十二月三十一日止年度

## 39. RECONCILIATION OF LIABILITIES ARISING FROM FINANCING ACTIVITIES

# The table below details changes in the Group's liabilities arising from financing activities, including both cash and non-cash changes. Liabilities arising from financing activities are those for which cash flows were, or future cash flows will be, classified in the Group's consolidated statement of cash flows as cash flows from financing activities.

#### 39. 融資活動產生之負債之對賬

下表詳述本集團來自融資活動的負債變動,包括現金及非現金變動。融資活動產生的負債是現金流量過去或未來現金流量將來在本集團綜合現金流量表中分類為融資活動現金流量的負債。

		Bank borrowings 銀行借貸 (note 27) (附註 27) RMB'000 人民幣千元	Other payables 其他 應付款項 (note 23(b)) (附註23(b)) RMB'000 人民幣千元	Lease liabilities 租賃負債 (note 25) (附註 25) RMB'000 人民幣千元	Interest payable 應付利息 (note 23) (附註23) RMB'000 人民幣千元	Advances drawn on bills receivable discounted with recourse 附追索權 之已貼現 應收票據 所提取墊款	Dividend payable 應付股息 RMB'000 人民幣千元	Amount due to non-controlling interests  應付非控股 權益款項  RMB0000 人民幣千元	Total 總計 RMB'000 人民幣千元
As at 1 January 2021	於二零二一年一月一日	1,456,240	19,548	43,250	-	3,142,818	-	-	4,661,856
Financing cash flows Dividend recognized as	融資現金流量 確認為分派之股息	103,918	(8,150)	(43,823)	(30,165)	7,401,090	(8,096)	(8,553)	7,406,221
distribution Dividend recognized as distribution to non-controlling	確認為分派予非控股 權益之股息	-	-	-	-	-	8,096	-	8,096
interests		-	-	-	-	-	-	8,553	8,553
Foreign exchange loss, net New lease entered Net off of bills receivable	外匯虧損,淨額 訂立新租賃 抵銷附追索權之已貼現	(1,670) -	-	10,367	-	-	-	-	(1,670) 10,367
discounted with recourse Finance costs recognized	應收票據已確認融資成本	-	-	- 994	30,165	(7,752,145) 84,502	-	-	(7,752,145) 115.661
At 31 December 2021	於二零二一年				00/100	01,002			110,001
	十二月三十一日	1,558,488	11,398	10,788	-	2,876,265	-	-	4,456,939
As at 1 January 2022 Financing cash flows Dividend recognized as	於二零二二年一月一日 融資現金流量 確認為分派之股息	1,558,488 673,370	11,398 (11,398)	10,788 (31,511)	(50,717)	2,876,265 8,891,060	(8,451)	- (6,475)	4,456,939 9,455,878
distribution  Dividend recognized as  distribution to non-controlling	確認為分派予非控股權益之股息	-	-	-	-	-	8,451	-	8,451
interests		-	-	-	-	-	-	6,475	6,475
Foreign exchange loss, net	外匯虧損,淨額	16,922	-	40/ 400	-	-	-	-	16,922
New lease entered  Net off of bills receivable	訂立新租賃 抵銷附追索權之已貼現	-	-	106,498	-	-	-	-	106,498
discounted with recourse	應收票據	-	-	-	-	(8,434,704)	-	-	(8,434,704)
Finance costs recognized	已確認融資成本	-	-	2,747	50,717	63,376	-	-	116,840
At 31 December 2022	於二零二二年 十二月三十一日	2,248,780	-	88,522	-	3,395,997	-	-	5,733,299

FOR THE YEAR ENDED 31 DECEMBER 2022 截至二零二二年十二月三十一日止年度

## 40. STATEMENT OF FINANCIAL POSITION OF THE COMPANY

#### 40. 本公司財務狀況表

The financial information of the Company as at 31 December 2022 and 2021 is as follows:

本公司於二零二二年及二零二一年十二 月三十一日之財務資料如下:

		2022 二零二二年 <i>RMB'000</i> 人民幣千元	2021 二零二一年 <i>RMB'000</i> 人民幣千元
NON-CURRENT ASSETS	非流動資產		
Property, plant and equipment	物業、廠房及設備	368	230
Interest in an associate	於聯營公司之權益	305,600	-
Unlisted investments in subsidiaries	附屬公司之非上市投資	993,829	950,197
		1,299,797	950,427
CURRENT ASSETS	流動資產		
Amounts due from subsidiaries	應收附屬公司款項	26,593	277,089
Prepayments and deposits	預付款項及按金	276	591
Bank balances and cash	銀行結餘及現金	58,874	102,459
		85,743	380,139
CURRENT LIABILITIES	流動負債		
Other payables and accruals	其他應付款項及應計費用	5,100	4,960
		5,100	4,960
NET CURRENT ASSETS	淨流動資產	80,643	375,179
TOTAL ASSETS LESS CURRENT LIABILITIES	資產總額減流動負債	1,380,440	1,325,606
NET ASSETS	淨資產	1,380,440	1,325,606
CAPITAL AND RESERVES	資本及儲備		
Share capital	股本	11,782	11,782
Reserves	儲備	1,368,658	1,313,824
TOTAL EQUITY	權益總額	1,380,440	1,325,606

Approved and authorised for issue by the board of directors on 29 March 2023 and are signed on its behalf by:

於二零二三年三月二十九日獲董事會批 准並授權刊發並由其代表代為簽署:

Mr. Yuan Zhijun 袁智軍先生 CHAIRMAN 主席 Mr. Yang Jianyong 楊劍勇先生 EXECUTIVE DIRECTOR 執行董事

#### 綜合財務報表附註

FOR THE YEAR ENDED 31 DECEMBER 2022 截至二零二二年十二月三十一日止年度

#### 41. PRINCIPAL SUBSIDIARIES

#### 41. 主要附屬公司

#### (i) General information of subsidiaries

Particulars of the Company's principal subsidiaries at 31 December 2022 and 2021 are as follows:

#### (i) 附屬公司一般資料

本公司於二零二二及二零二一年 十二月三十一日之主要附屬公司 詳情如下:

Name of subsidiary 附屬公司名稱	Place of incorporation and operation and date of establishment 註冊及經營地點及成立日期	Nominal value of issued capital/registered capital/fully paid capital 已發行資本/註冊資本/維足資本之面值			nareholding BV権		Principal activities 主要業務
			202 二零二 Direct 直接 %		202 二零二 Direct 直接 %		
Wuling Industrial 五菱工業	The PRC 30 October 2006 (note iii) 中國 二零零六年十月三十日 (附註iii)	RMB1,203,706,746 人民幣1,203,706,746元	60.90 (note i) (附註i)	-	60.90 (note i) (附註i)	-	Investment holding, manufacture and sale of automotive components and accessories, specialized vehicles, trading of steels, and provision of water and power supply services 投資控股、製造及銷售汽車零部件及附件、専用汽車、銅材貿易以及提供用水及動力供應服務
柳州五菱柳機動力 有限公司	The PRC 16 June 1993 中國 一九九三年六月十六日	RMB100,125,389 人民幣100,125,389元	-	60.90 (note ii) (附註ii)	-	60.90 (note ii) (附註ii)	Manufacture and sale of petrol engines and motor cycles engines 製造及銷售汽油發動機及摩托車發動機
無錫五菱動力機械有限責任公司	The PRC 15 July 2005 中國 二零零五年七月十五日	RMB6,000,000 人民幣6,000,000元	-	41.41 (note ii) (附註ii)	-	41.41 (note ii) (附註ii)	Manufacture and sale of accessories of motor vehicles 製造及銷售汽車配件
柳州卓通汽車零部件 有限公司	The PRC 21 November 2013 中國 二零一三年十一月二十一日	RMB10,000,000 人民幣10,000,000元	-	60.90 (note ii) (附註ii)	-	60.90 (note ii) (附註ii)	Manufacture and sale of accessories of motor vehicles 製造及銷售汽車配件
重慶卓通汽車工業 有限公司	The PRC 19 May 2014 中國 二零一四年五月十九日	RMB150,000,000 人民幣150,000,000元	-	60.90 (note ii) (附註ii)	-	60.90 (note ii) (附註ii)	Manufacture and sale of accessories of motor vehicles 製造及銷售汽車配件
Pt. LZWL Motors Limited	Indonesia 17 March 2018 印度尼西亞 二零一八年三月十七日	USD31,280,000 31,280,000美元	-	60.90 (note ii) (附註ii)	-	60.90 (note ii) (附註ii)	Manufacture and sale of accessories of motor vehicles 製造及銷售汽車配件
佛吉亞(柳州)汽車 座椅銷售有限公司	The PRC 15 December 2017 中國 二零一七年十二月十五日	RMB1,000,000 人民幣1,000,000元	-	34.50 (note ii) (附註ii)	-	34.50 (note ii) (附註ii)	Manufacture and sale of automotive components 製造及銷售汽車零部件

FOR THE YEAR ENDED 31 DECEMBER 2022 截至二零二二年十二月三十一日止年度

#### 41. PRINCIPAL SUBSIDIARIES (Continued)

## (i) General information of subsidiaries (Continued)

#### notes:

- i. In accordance with the sino-foreign equity joint venture agreements entered by the Company and Guangxi Automobile in 2007, the Company has control on Wuling Industrial, and the Company shares profit or loss of Wuling Industrial according to the amount of its paid up capital contribution in Wuling Industrial. The profit sharing ratio at 31 December 2022 of the Company and Guangxi Automobile in Wuling Industrial were 60.9% and 39.1% (2021: 60.9% and 39.1%), respectively.
- This represents the effective interest held by the Company. These subsidiaries are held by the Group through Wuling Industrial.
- The subsidiaries are all sino-foreign equity joint ventures.
- iv. None of the subsidiaries had any debt securities outstanding at the end of the year or at any time during the year.
- v. The above table lists the subsidiaries of the Group which, in the opinion of the directors, principally affected the results or assets of the Group. To give details of other subsidiaries would, in the opinion of the directors, result in particulars of excessive length.

#### 41. 主要附屬公司(續)

#### (i) 附屬公司一般資料(續)

#### 附註:

- i. 根據本公司與廣西汽車於二零零七年訂立之中外合營公司協議,本公司擁有五菱工業之控制權,故本公司按照向五菱工業作出之繳足資本出資金額而分佔五菱工業之損益。於二零二二年十二月三十一日,本公司及廣西汽車於五菱工業之溢利分佔比率分別為60.9%及39.1%(二零二一年:60.9%及39.1%)。
- ii. 這代表由本公司持有之實際權益。此等附屬公司由本集團透過 五菱工業持有。
- iii. 該等附屬公司均為中外合營公司。
- iv. 於年底或年內任何時間,概無附屬公司有任何發行在外之債務證券。
- v. 董事認為,上表所列本集團之附屬公司主要影響本集團業績或資產。董事認為,列出其他附屬公司之詳情將令資料過於冗長。

#### 綜合財務報表附註

FOR THE YEAR ENDED 31 DECEMBER 2022 截至二零二二年十二月三十一日止年度

#### 41. PRINCIPAL SUBSIDIARIES (Continued)

## (ii) Details of non-wholly owned subsidiaries that have material non-controlling interests

The table below shows details of a non-whollyowned subsidiary of the Group that have material non-controlling interests:

#### 41. 主要附屬公司(續)

#### (ii) 擁有重大非控股權益之非全資 附屬公司之詳情

下表列示本集團一間擁有重大非 控股權益之非全資附屬公司之詳 情:

Name of subsidiary 附屬公司名稱	Place of incorporation and operation and date of establishment 註冊及經營地點 及成立日期	Proportion of ownership interests and voting rights held by non-controlling interests 非控股權益所持擁有權權益 及表決權比例		non-control	allocated to ling interests 空股權益之 (虧損)	Accumulated non-controlling interests 累計非控股權益	
		2022 二零二二年 <i>%</i> %	2021 二零二一年 % %	2022 二零二二年 <i>RMB'000</i> 人民幣千元	2021 二零二一年 <i>RMB'000</i> <i>人民幣千元</i>	2022 二零二二年 <i>RMB'000</i> 人民幣千元	2021 二零二一年 <i>RMB'000</i> <i>人民幣千元</i>
Wuling Industrial 五菱工業	The PRC 30 October 2006 中國 二零零六年十月三十日	39.10	39.10	17,427	(21,712)	966,769	952,535

Summarized financial information in respect of Wuling Industrial that has material non-controlling interests is set out below. The summarized financial information below represents amounts before intragroup eliminations.

擁有重大非控股權益之五菱工業 之財務資料概要載列如下。以下財 務資料概要乃集團內對銷前之金 額。

FOR THE YEAR ENDED 31 DECEMBER 2022 截至二零二二年十二月三十一日止年度

#### 41. PRINCIPAL SUBSIDIARIES (Continued)

#### 41. 主要附屬公司(續)

- (ii) Details of non-wholly owned subsidiaries that have material non-controlling interests (Continued)
- (ii) 擁有重大非控股權益之非全資 附屬公司之詳情(續)

Wuling Industrial

五菱工業

		2022 二零二二年 <i>RMB'000</i> 人民幣千元	2021 二零二一年 <i>RMB'000</i> 人 <i>民幣千元</i>
Current assets	流動資產	10,779,035	10,573,827
Non-current assets	非流動資產	4,394,602	4,327,876
Current liabilities	流動負債	11,761,083	12,341,483
Non-current liabilities	非流動負債	894,108	91,929
Revenue	收入	13,018,392	14,711,831
Expenses	開支	12,973,822	14,767,360
Profit (loss) for the year	年內溢利(虧損)	44,570	(55,529)
Other comprehensive income (expense)	其他全面收益(開支)	8,394	(7,987)
Total comprehensive income (expense)	全面收益(開支)總額	52,964	(63,516)
Total comprehensive income (expense) attributable to	非控制權益應佔全面收益 (開支)總額	20.700	(0.4.005)
non-controlling interests		20,709	(24,835)
Dividends paid to non- controlling interests	派付予非控股權益之股息	6,475	8,553

#### 綜合財務報表附註

FOR THE YEAR ENDED 31 DECEMBER 2022 截至二零二二年十二月三十一日止年度

#### 42. POSSIBLE IMPACT OF AMENDMENTS, NEW STANDARDS AND INTERPRETATIONS ISSUED BUT NOT YET EFFECTIVE FOR THE YEAR ENDED 31 DECEMBER 2022

Up to the date of issue of these financial statements, the HKICPA has issued a number of new or amended standards, which are not yet effective for the year ended 31 December 2022 and which have not been adopted in these financial statements. These developments include the following which may be relevant to the Group.

#### 42. 於截至二零二二年十二月 三十一日止年度已頒佈惟尚 未生效的修訂、新訂準則及詮 釋的潛在影響

截至本財務報表刊發日,香港會計師公會已頒佈多項於截至二零二二年十二月三十一日止年度仍未生效的新訂或經修訂準則,而該等財務報表並無採納該等新訂及經修訂準則。該等變化包括可能與本集團有關之以下各項。

Effective for

	accounting periods beginning on or after 於下列日期或之後 開始的會計期間生效
HKFRS 17, Insurance contracts	1 January 2023
香港財務報告準則第17號,「保險合同」	二零二三年一月一日
Amendments to HKAS 1, Presentation of financial statements: Classification of liabilities as current or non-current	1 January 2023
香港會計準則第1號(修訂本),「呈列財務報表:負債分類為流動或非流動」	二零二三年一月一日
Amendments to HKAS 1, Presentation of financial statements and HKFRS  Practice Statement 2, Making materiality judgements: Disclosure of accounting policies	1 January 2023
香港會計準則第1號(修訂本),「呈列財務報表」及香港財務報告準則實務報告第2號, 「作出重大判斷:會計政策的披露」	二零二三年一月一日
Amendments to HKAS 8, Accounting policies, changes in accounting estimates and errors: Definition of accounting estimates	1 January 2023
香港會計準則第8號(修訂本),「會計政策、會計估計變動及錯誤:會計估計的定義」	二零二三年一月一日
Amendments to HKAS 12, Income taxes: Deferred tax related to assets and liabilities arising from a single transaction	1 January 2023
香港會計準則第12號(修訂本),「所得税:單一交易產生之資產及負債相關的遞延稅項」	二零二三年一月一日

The Group is in the process of making an assessment of what the impact of these developments is expected to be in the period of initial application. So far it has concluded that the adoption of them is unlikely to have a significant impact on the consolidated financial statements.

本集團現正評估該等發展預期將於首次 應用期間產生的影響。迄今本集團認為 採納該等修訂及新準則不會對其綜合財 務報表造成重大影響。

#### CORPORATE INFORMATION 公司資料

#### **BOARD OF DIRECTORS**

#### **Executive Directors**

Mr. Yuan Zhijun (Chairman)

Mr. Yang Jianyong Mr. Wei Mingfeng

Mr. Lee Shing (Vice-chairman and

Chief Executive Officer, passed away on

23 January 2022)

#### Non-Executive Director

Mr. Li Zhena

(Appointed on 24 August 2022)

#### **Independent Non-Executive Directors**

Mr. Ye Xiang

Mr. Wang Yuben

Mr. Mi Jianguo

#### **AUDIT COMMITTEE**

Mr. Ye Xiang (Chairman)

Mr. Wang Yuben Mr. Mi Jianguo

Mr. Li Zheng

#### REMUNERATION COMMITTEE

Mr. Mi Jianguo (Chairman)

Mr. Ye Xiang

Mr. Wang Yuben

Mr. Li Zhena

#### NOMINATION COMMITTEE

Mr. Yuan Zhijun (Chairman)

Mr. Ye Xiang

Mr. Wang Yuben

Mr. Mi Jianguo

Mr. Li Zheng

#### **ESG COMMITTEE**

Mr. Ye Xiang (Chairman)

Mr. Yuan Zhijun

Mr. Wang Yuben

Mr. Li Zhena

#### **COMPANY SECRETARY**

Mr. Lai Shi Hong Edward

#### **AUDITOR**

**KPMG** 

#### SOLICITOR

Sidley Austin

#### 董事會

#### 執行董事

袁智軍先生(主席)

楊劍勇先生

韋明鳳先生

李誠先生

(副主席兼行政總裁,於二零二二年 一月二十三日身故)

#### 非執行董事

李正先生

(於二零二二年八月二十四日獲委任)

#### 獨立非執行董事

葉翔先生

王雨本先生

米建國先生

#### 審核委員會

葉翔先生(主席)

王雨本先生

米建國先生

李正先生

#### 薪酬委員會

米建國先生(主席)

葉翔先生

王雨本先生

李正先生

#### 提名委員會

袁智軍先生(主席)

葉翔先生

王雨本先生

米建國先生

李正先生

#### 環境、社會及管治委員會

葉翔先生(主席)

袁智軍先生

王雨本先生

李正先生

#### 公司秘書

黎士康先生

#### 核數師

畢馬威會計師事務所

#### 律師

盛德律師事務所

#### **CORPORATE INFORMATION**

#### 公司資料

#### PRINCIPAL BANKERS

#### Hong Kong

Hang Seng Bank Limited Dah Sing Bank, Limited Bank of China (Hong Kong) Limited

#### **PRC**

China Construction Bank Corporation
China Everbright Bank Co., Limited
Hua Xia Bank Co., Limited
Industrial Bank Co., Limited
China Merchants Bank Co., Ltd
Shanghai Pudong Development Bank Co., Ltd
China Citic Bank
Industrial and Commercial Bank of China Limited
Bank of China Limited
Agricultural Bank of China Limited
China Minsheng Bank Corp. Ltd
Bank of Communication Co., Ltd

### HEAD OFFICE AND PRINCIPAL PLACE OF BUSINESS IN HONG KONG

Unit 3406, 34/F, West Tower Shun Tak Centre 168–200 Connaught Road Central Hong Kong

#### **REGISTERED OFFICE**

Victoria Place, 5th Floor, 31 Victoria Street Hamilton HM10 Bermuda

## PRINCIPAL SHARE REGISTRAR AND TRANSFER AGENT IN BERMUDA

MUFG Fund Services (Bermuda) Limited 4th Floor North Cedar House 41 Cedar Avenue Hamilton, HM12 Bermuda

## HONG KONG BRANCH SHARE REGISTRAR AND TRANSFER OFFICE

17/F, Far East Finance Centre 16 Harcourt Road Hong Kong

#### STOCK CODE

00305.HK

#### 主要往來銀行

#### 香港

恒生銀行有限公司 大新銀行有限公司 中國銀行(香港)有限公司

#### 中國

中國建設銀行股份有限公司 中國光大銀行股份有限公司 華業銀行股份不司 興業銀行股份有限公司 異業銀行股份有限公司 上信銀行 中國銀行股份有限公司 上信工商銀行及份有限公司 中國銀業銀行股份公司 中國銀業業銀行股份公司 中國民生銀行股份公司 中國民生銀行股份公司 交通銀行股份有限公司

#### 總辦事處及香港主要營業地點

香港 干諾道中168-200號 信德中心 西座34樓3406室

#### 註冊辦事處

Victoria Place, 5th Floor, 31 Victoria Street Hamilton HM10 Bermuda

#### 百慕達股份過戶登記總處

MUFG Fund Services (Bermuda) Limited 4th Floor North Cedar House 41 Cedar Avenue Hamilton, HM12 Bermuda

#### 香港股份過戶登記分處

香港 夏慤道16號 遠東金融中心17樓

#### 股份代號

00305.HK

## WULING MOTORS HOLDINGS LIMITED 五菱汽車集團控股有限公司

Unit 3406, 34/F, West Tower, Shun Tak Centre, 168-200 Connaught Road Central, Hong Kong 香港干諾道中 168-200 號信德中心西座 34 樓 3406 室

## www.wuling.com.hk

